Dr. Hisham M. Al-Hassani

Building and Construction Engineering Department, University of Technology/Baghdad. **Dr. Wasan Ismail Khalil**

Building and Construction Engineering Department, University of Technology/Baghdad. Email: wasan1959@yahoo.com

Lubna S. Danha

Building and Construction Engineering Department, University of Technology/Baghdad.

Received on: 17/1/2013 & Accepted on: 11/6/2013

ABSTRACT

An experimental work was carried out to investigate some mechanical properties of Reactive Powder Concrete (RPC) which are particularly required as input data for structural design. These properties include compressive strength, tensile strength (direct, splitting and flexural), flexural toughness, load-deflection capacity and static modulus of elasticity. The effects of three variable parameters on these properties were carefully studied which are, the silica fume content SF (0%, 10%, 15%, 20%, 25%, and 30%) as a partial replacement by weight of cement, hooked macro steel fibers volume fraction V_f (0%, 1%, 2% and 3%) and superplasticizertype(Sikament®-163N and PC200). The diameter of the steel fiber is 0.5mm and its length is 30mm with aspect ratio 60. The experimental results showed that as the silica fume content (SF) increases from 0% to 30% the compressive strength significantly increases, while the increase in tensile strength is relatively lower. The inclusion of steel fibers leads to a considerable increase intensile strength, while the addition of steel fibers causes a slight increase in compressive strength of RPC as fiber volume fraction increases from 0% to 3%. The increase in the steel fibers volume fraction and silica fume content improved the loaddeflection behavior and consequently gave higher ductility and fracture toughness of RPC.

Keywords: Reactive Powder Concrete, Mechanical Properties, Load-Deflection Capacity, Steel Fiber, Silica Fume, Superplasticizer.

3090

الخواص الميكانيكية لخرسانة المساحيق الفعالة ذات محتويات مختلفة من الالياف الفولاذية وابخرة السليكا المكثفة

الخلاصة

تم إجراء تحري عملي لتحديد ووصف بعض الخواص الميكانيكية لخرسانة المساحيق الفعالة خصوصاً تلك التي يتطلبها التصميمالانشائي شملت هذه الخواصمقاومة الانضغاط مقاومة الشد (المباشر الانشطار الانحناء) صلابة الانحناء سلوك الحمل-الانحراف ومعاملالمرونة الستاتيكي. تم در اسة ومناقشة تأثير ثلاث متغيرات والتي هيمحتوى ابخرة السليكا المكثفة (٠%، ١٠%، ٥٠%، ٢٠%، ٢٥%)كاستبدال جزئي من وزن الاسمنت نسبة الالياف الفولاذية المعقوفة المستعملة ٥٠ مم وطولها ٣٠مم وبنسبة باعية ٦٠ أظهرت النتائج المختبرية انه بزيادة محتوى ابخرة السليكا المكثفة من ٥٠%)كاستبدال جزئي من وزن الاسمنت نسبة الالياف الفولاذية المعقوفة المستعملة ٥٠ مم وطولها ٣٠مم وبنسبة باعية ٦٠ أظهرت النتائج المختبرية انه بزيادة محتوى ابخرة مقاومة الشد الذلي الذي تامي وينامل من المتفوق (١٤٥٨) المتنائية المختبرية انه بزيادة محتوى ابخرة المسليكا المكثفة من ٥٠% الى ٣٠% فان مقاومة الانضعاط تزداد بشكل كبير في حين ان الزيادة في مقاومة الشد القل نسبياً. ان ادراج الالياف الفولاذية ادى الى زيادة كبيرة في مقاومة الشد في حين ان زيادة نسبة الالياف الفولاذية من ٥٠% الى ٣٠% الى ٣٠% المختبرية انه بنيات الزيادة في المساحيق الفعالة. إن الزيادة في نسبة الالياف الفولاذية ومحتوى ابخرة المساحية الم الماحين الم المساحيق الفعالة. إن الزيادة في نسبة الالياف الفولاذية ومحتوى ابخرة المعادة المعادي المعادي المتان المساحيق الفعالة. إن الزيادة في نسبة الالياف الفولاذية ومحتوى ابخرة السليكا المكثفة حسنان الريادة المساحيق الفعالة. إن الزيادة في نسبة الالياف الفولاذية ومحتوى ابخرة السليكا المكثفة حسن الم

INTRODUCTION

Research over the past decades has yielded a new classification of highly resilient concrete called Reactive Powder Concrete (RPC), now labeled and classified as Ultra High Performance Concrete (UHPC). RPC is one of the

latest advances in concrete technology and it addresses the shortcomings of many concretes today[1].RPCis advanced cement based material, which originally developed in the early 1990s by the technical division of Bouygues, France. RPC possess ultra high static and dynamic strength, high fracture capacity, low shrinkage and excellent durability under severe condition. The microstructure of RPC is optimized by precise gradation of all particles in the mix to yield maximum compactness[2].

RPC has been shown to exhibit significantly improved tensile strength, both before and after cracking. This tensile strength of RPC is achieved as a result of the interaction of the randomly oriented steel fibers acting as reinforcement on a micro level which

prevents cracks from forming. After cracking has occurred, the steel fibers are capable of sustaining additional tensile loads until the fibers are pulled from the matrix and the sectionsevers [3]. The basic principles for the development of RPC were explained by **Richard and Cheyrezy**[4,5]. These principles can be listed as below:

- There is no coarse aggregate and maximum aggregate size may be between 0.3 to 0.6 mm.
- Powder is carefully optimized to achieve very high compactness.
- ♦ Using high cement content, low water to cement ratio (less than 0.2).
- Silica fume or another suitable pozzolanic material can be added to the mix.
- Superplasticizer is in need to get high flowable concrete.

- Steel fibers are to be added to increase the concreteductility.
- Pressing during hardeningmay be helpfulto get ridof excesswater and to increase the paste density.
- Heat treatment during curing canimprove the chemical processand strength gain.

Lee and Chisholm[6] studied the effect of steel fibers on the mechanical properties of RPC. They observed that the addition of 2% straight steel fibers with aspect ratio of 65 to the RPC mix primarily improve the normally poor tensile strength of composite cementitious materials. They also found that the addition of steel fibers provided a marked improvement in the measured compressive strength.

Wille et al.[7] carried out an experimental study on the tensile behavior of different Ultra High Performance Fiber Reinforced Concrete (UHPFRC) mixes using four types of high strength steel fibers; straight with aspect ratio 65, hooked with aspect ratio 79, high twisted with aspect ratio 100, and low twisted with aspect ratio 100 with different volume fractions (1%, 1.5%, 2% and 2.5%). The results showed that both the tensile strength and the maximum post-cracking strain are significantly improved by using deformed steel fibers instead of smooth fibers. Moreover the path of the stress strain curves of UHPFRC reinforced with hooked steel fibers and UHPFRC reinforced with hooked steel fibers. While UHPFRC reinforced with hooked steel fibers begins softening at post cracking strain $\varepsilon_{tp} = 0.46\%$, UHPFRC reinforced with twisted steel fibers begins softening the tensile stress up to post cracking strain $\varepsilon_{tp} \approx 0.6\%$.

Local researches[**8,9,10**] studied the properties and structural behavior of RPC containing, straight micro steel fiber (diameter 0.2mm, length 13mm) with maximum volume fraction 2%, maximum content of SF of 15% as a replacement by weight of cement. The main aim of this research is to study the mechanical properties of RPC containing, different volume fraction (1%, 2%, and 3%) of hooked macro steel fiber (diameter 0.5mm, length 30mm), different content of SF (10%, 15%, 20%, 25%, and 30%) as a replacement by weight of cement.

EXPERIMENTAL PROGRAM

Materials

Cement

Aljisir sulfate resisting Portland cement, Type V, manufactured in Iraq was used throughout this research. The chemical and physical properties of this cement indicate that the cement conforms to the provisions of Iraqi specification No.5/1984.

Fine Aggregate

AL-Ukhaider natural sand of maximum size 600μ mwas used. Its gradation lies in zone (4), as shown in Table (1). The gradation and sulfate content results of fine aggregate were within the requirements of the Iraqi specification No. 45/1980.

Admixtures

Two types of concrete admixtures were used in this work:

a) Superplasticizer

Two different types of superplasticizer were used to produce the RPC mixes. They are, Naphthalene formaldehyde sulphonate polymer manufactured and supplied by SIKA® company under the commercial name Sikament®-163N, and polycarboxylate ether polymer manufactured by PAC Technologies company under the commercial name PC 200.These admixtures comply with the requirement of ASTM C494.

b)Silica Fume

Silica fume has been used as a mineral admixture added to the RPC mixes of this study. The percentages used were 10%, 15%, 20%, 25%, and 30% as partial replacement of cement weight. Its accelerated pozzolanic strength activity index with Portland cement at 7 days is 125.6%. The chemical composition and physical requirements show that the silica fume conforms to the chemical and physical requirements of ASTM C1240 specifications.

Steel Fibers

Macro hooked steel fibers was used throughout the experimental program. The steel fiber used has diameter 0.5mm, length 30mm (aspect ratio l_f/d_f =60), density 7800 kg/m³ and ultimate tensile strength of 1180 MPa.

Concrete Mixes

The key features of RPC mix design include high Portland cement content, fine sand with a particle size of between 150 and 600 μ m, extremely low w/c ratio made possible by high dosages of the latest generation of superplasticizer, the presence of a high reactivity silica fume, and the incorporation of steel fibers. Sand to cement ratio (S/C) in mortar has a significant effect on compressive strength,S/C ratio equal to 1.0 was found to be very effective for the optimization of mortar mixture with superplasticizer and mineral admixture [11].

Within the above limits and according to pervious researches [12,13,14,15,16] many mix proportions were tried in this investigation to have maximum compressive strength and flow of $(110\pm5\%)$ according to ASTM C109 and ASTM C1437 respectively. Ten RPC mixes were used in the present research as listed in Table (2) to investigate the performance of RPC in the fresh and hardened state.

Three variable parameters were considered in the preparation of these ten RPC mixes. They were;

- 1. The silica fume content (as partial replacement by weight of cement). Six ratios were employed (0%, 10%, 15%, 20%, 25% and 30%).
- 2. The steel fibers volume fraction (as ratio of the mix volume). Four ratios were used (0%, 1%, 2% and 3%).
- 3. The type of the superplasticizer used in the mix, which was either type N (Sikament[®]-163N) or type P (PC200).

All mixes shown in Table (2) had a flow ranging between 105% and 115%. **Mixing of Concrete**

All RPC mixes were performed in a rotary mixer of $0.1m^3$. Silica fume and cement were mixed in dry state for about 3 minutes to disperse the silica fume particles

Mechanical Properties of Reactive Powder Concrete (RPC) with Various Steel Fiber and Silica Fume Contents

throughout the cement particles, then the sand was added and the mixture was mixed for 5 minutes. The superplasticizer is dissolved in water and the solution of water and superplasticizer is gradually added during the mixing process then the whole mixture was mixed for 3 minutes. The mixer was stopped and mixing was continued manually especially for the portions not reached by the blades of themixer. The mixer then operated for 5 minutes to attain reasonable fluidity. Fibers were uniformly distributed into the mix in 3 minutes, and then the mixing process continued for additional 2 minutes. In total, the mixing of one batch requires approximately 15 minutes from adding water to the mix. Fiber balling was not observed during mixing especially for fiber volume fraction 3%; this is due to the ability of the superplasticizer used to disperse the fibers.

Preparation and Testing of Specimens

All specimens wereprepared, cured for 28 days then tested tostudy some properties of RPC. These properties are compressive strength (using cubes of 100 mm and cylinders of 100 x 200 mm), direct tensile strength (using dogbone-shaped briquettes of 76 mm long, 25 mm thick, and 645-mm² cross section at mid-length) as shown in Figure (1**a**), splitting tensile strength (using cylinders of 100 x 200 mm) as shown in Figure (1**b**), flexural tensile strength and toughness (using prisms of 100x100 x400 mm) as shown in Figure (1**c**), and static modulus of elasticity(using cylinders of 100x 200mm) as shown in Figure (1**d**).

Curing

All specimens were demolded after 24 hours, and then they were steam cured at about 90°C for 48 hours in a water bath. After that they were left to be cooled at room temperature, and then they placed in water and left until the end of water curing at 28 days.

RESULTS AND DISCUSSIONS

Compressive Strength

The results of the compression test on RPC cubes and cylinders are shown in Table (3) and Figures (2 and 3) (each result represents the average for three specimen's results). The ratios of cube compressive strength to cylinder compressive strength (f_{cu} / f'_{c}) at 28 days ranged between (1.008 - 1.067). These ratios are lower than 1.25 that was stated by Neville[17] for conventional concrete and so close to the range of (1.0-1.075) for ultra high performance fiber reinforced concrete foundby Graybeal [18]. This phenomenon can be explained by the high powder content and smaller maximum aggregate size of RPC [19].

The results demonstrate that increasing fibers volume fraction from 0% to 1.0%, 2.0%, and 3.0% causes slight increase in the cube compressive strength (f_{cu}) of 3.72%, 8.36%, and 8.89% respectively and the cylinder compressive strength (f'_c) slightly increased by 6.36%, 9.9%, and 11.54% respectively. Such increase may be associated with crack arrest theory of the fibers which accounts for the increase in compressive strength. The effect of steel fibers on compressive strength was also observed by others like **Orgass and Klug[15]** and **Lee and Chisholm[6]**. According to the latter the improved compressive strength does likely reflect the contribution of steel fibers to the tensile capacity of RPC. An accepted view was given that concrete under uniaxial

Mechanical Properties of Reactive Powder Concrete (RPC) with Various Steel Fiber and Silica Fume Contents

compressive load fails because of lateral strain induced by Poisson's ratio effects, leading to lateral swelling of unconfined central section accompanied by cracking parallel to the loading axis and shear failure near the specimen ends.

Table (3) and Figure (3) showthat increasing silica fume content (SF) from 0% to 10%, 15%, 20%, 25%, and 30% causes a considerable increase in both the cube compressive strength (f_{cu}) by 13.54%, 18.02%, 24.72%, 29.86%, and 34.17% and the cylinder compressive strength (f'_c) by 17.56%, 20.30%, 30.92%, 33.79%, and 41.04% respectively. This can be explained by the high pozzolanic reaction of silica fume particles with calcium hydroxide released from cement hydration leading to pore size and grain size refinement processes which can strengthen the microstructure and reducing the microcracking. The extreme fineness of the silica fume particles provides nucleation sites for calcium hydroxide and the additional contribution to the progress of hydration of the cement occurs. The beneficial effects of silica fume are not limited to its pozzolanic reaction; there is also a physical effect which comes from the enhanced particle packing, this leads to improving the microstructure of RPC matrix and increases its density and the bond strength between cement matrix and fibers [17].

The influence of superplasticizer type on RPC performance in terms of w/cm and compressive strength was also studied in the present research. The results show that in the presence of PC200 the w/cm was much lower than that with the Sikament®-163N, accordingly the compressive strength with PC200 (MSP-P) was much higher than that with Sikament®-163N (MSP-N).

Tensile Strength of RPC

Table (4) and Figures (4) to (9) illustrate the tensile strength [direct (f_{td}), splitting (f_{sp}) and flexural (f_r)] results for different RPC mixes used throughout this work (each result represents the average for three specimen's results).Generally, the addition of steel fibers to all RPC mixes improves the direct tensile strength significantly relative to the nonfibrous RPC specimens. Increasing the volume fraction of fibers from 0% to 1.0%, 2.0%, and 3.0% increase the direct tensile strengthby 59.4%, 145.05%, and 238.35%, the splitting tensile strengthby 90.88%, 186.51%, and 258.45% and the flexural tensile strengthby 52.62%, 166.61%, and 217.27% respectively. This is due to the fact that fibers are able to: (1) bridge tensile cracks and retard their propagation, (2) transmit stress across a crack and counteract crackgrowth [10].In general, hooked end fibers lead to a great increase in tensile strength because of the fact that geometry of hooked end fibers influence the bond development between fiber and the matrix causing an increase in energy required to pull the fiber out of the matrix.

The results also indicated that when SF content increased from 0% to 10%, 15%, 20%, 25%, and 30% the direct tensile strength increased by 2.63%, 3.96%, 9.5%, 14.04%, and 16.89%, the splitting tensile strengthincreased by 1.4%, 4.68%, 6.85%, 13.61%, and 15.57%, and the flexural tensile strengthincreased by 5.49%, 8.58%, 15.35%, 17.17%, and 19.01% respectively. This can be attributed to the fact that the increase of SF content in RPC matrix enhanced the steel fiber-matrix bond characteristics due to the interfacial-toughening effect. This effect of SF results in densification of the RPC matrix which comes from the enhanced particle packing,

which leads to improving the microstructure of RPC matrix and increase its density as well as from the intensive chemical reaction due to pozzolanic reaction [20].

It can be noticed that, the influence of silica fume content and superplasticizer type on direct tensile strength is less pronounced than that on compressive strength. This is due to the fact that tensile strength of RPC is related to the strength, volume fraction, and geometry of the fiber used as well as the bond between fiber and the matrix^[21]. The ratio of direct tensile strength to cylinder compressive strength (f_{td}/f'_c) for RPC mixes investigated in the present study is illustrated in Table (4). It was found that this ratio at 28 days is 2.68% for the nonfibrous RPC mix and ranged between (4.01-8.13%) for RPC mixes with (1-3%) steel fibers volume fraction.

Static Modulus of Elasticity

The modulus of elasticity is strongly influenced by the concrete materials and their proportions[10]. The static modulus of elasticity results for all RPC mixes are presented in Table (5) and Figures (10 and 11)(each result represents the average for two specimen's results). It can be noticed that the increase in steel fibers ratio show only slight increases in the static modulus of elasticity. This may be because the modulus of elasticity was calculated to the stress corresponding to 40% of the ultimate load, so it is determined prior to concrete cracking; therefore, the fibers were not activated. In general increasing silica fume content show increases in the static modulus of elasticity and this may be attributed to the interfacial-toughening effect and densification of the RPC matrix which comes from the enhanced particle packing as well as from the intensive chemicalreaction due to pozzolanic reaction. This leads to improving the microstructure of RPC matrix and increase its density [20].

Flexural Toughness and load-deflection capacity

Flexural toughness can be defined as the area under the load-deflection curve in flexure, which is the total energy absorbed prior to complete separation of the specimen [22]. The values of the toughness indices I_5 and I_{10} of the entire tested RPC prisms are presented in Table (6).

The load-deflection curves of RPC for typical nonfibrous control specimens and specimens with 1%, 2%, and 3% steel fibers are plotted in Figure (12). It can be concluded that plain RPC fails suddenly at a small deflection by separation into two pieces, while fibrous RPC suffers damage by gradual development of single or multiple cracks with increasing deflection, but retains some degree of structural integrity and post-crack resistance even with considerable deflection.

Figure (12) shows that the addition of steel fibers to plain RPC changes the brittle nature of the nonfibrous matrix to a composite mass with a plastic behavior after first crack. On the other hand, the presence of steel fibers led to a continuation of the load-carrying capacity beyond the peak load implying an improved post-peak toughness. It can be seen from Table (6) and Figure (12) that with the increase of the fibers volume fraction from 0% to 3% the load-deflection behavior and consequently the ductility and fracture toughness can be improved. This can be traced back to thefact that, the fibers are able to transfer emerging loads by bridging the cracks. After reaching the maximum load the descending part of the load-deflection curve doesn't drop down at once.

Mechanical Properties of Reactive Powder Concrete (RPC) with Various Steel Fiber and Silica Fume Contents

The load-deflection curves of RPC for specimens with silica fume content of 0%, 10%, 15%, 20%, 25%, and 30% are plotted in Figure (13). The results illustrate that increasing silica fume content causes an increase in the flexural toughness of RPC. This behavior can be attributed to the fact that the incorporation of silica fume will effectively enhance the fiber-matrix interfacial properties due to densification of the mix by the effect of microfilling and pozzolanic reaction of silica fume. This increases the bond between the matrix and the fibers and therefore the pullout energy is remarkably enhanced causing an improvement in toughness [20, 23].

Regression Analysis for RPC Properties

Regression analysis is an important statistical method that uses the relationships between two or more quantitative variables to generate a model that may predict one variable from the other (s).

Relationship between Direct Tensile Strength and Cylinder Compressive Strength

Compression test is frequently used as a quality control method for structural concrete; therefore, engineers often attempt to relate other characteristics of concrete behavior to this parameter.Results of tests carried out on the ten RPC mixes investigated in the present study show that fibrous RPC has direct tensile strength to compressive strength ratio higher than that for nonfibrous RPC. This is expected since the inclusion of steel fibers leads to a considerable increase in direct tensile strength while the increase in compressive strength is relatively lower. Therefore to include this important effect of steel fibers volume fraction, a data fit computer program has been adopted to carry out a regression analysis for the sake of establishing an empirical equation to predict the relationship between direct tensile strength and cylinder compressive strength for the ten RPC mixes investigated in the present study with R^2 = 0.969 as given below.

$$f_{td} = 0.024 (f'_c) + 2.614 (V_f) \qquad \dots (1)$$

where:

 f_{td} : direct tensile strength (MPa).

 f'_c : cylinder compressive strength (MPa).

Vf: steel fibers volumetric ratio.

Equation. (1) gives a mean value statistic mean (μ) of ($f_{td \ observed}/f_{td \ predicted}$) for the test results of this investigation of 1.0 with standard deviation (SD) of 0.0528 and coefficient of variation (COV) of 5.28%. Figure (14a) shows the direct tensile strength obtained from the experimental work (observed) versus the corresponding calculated strength using Equation. (1) (predicted), while Figure (14b) shows the ratio $f_{td \ observed}/f_{td \ predicted}$ versus the cylinder compressive strength f'_c .

Relationship between Static Modulus of Elasticity and Cylinder Compressive Strength

Figure (15) shows the relationship between the static modulus of elasticity (E) and the cylinder compressive strength (f'_c) for the different RPC mixes investigated in the present study. Results indicated that the static modulus of elasticity and compressive

Mechanical Properties of Reactive Powder Concrete (RPC) with Various Steel Fiber and Silica Fume Contents

strength of RPC are related to each other such that when the compressive strength increases, the static modulus of elasticity also increases at a certain rate. A data fit computer program has been adopted to carry out a regression analysis for the sake of establishing an empirical equation to predict the relationship between E and f'_c for RPC. The equation obtained (Eq. 2) has $R^2 = 0.985$, as given below.

$$E_c = 113.43 (f'_c) + 31126.74 \dots (2)$$

where:

 E_c : static modulus of elasticity of RPC (MPa).

f '*c*: cylinder compressive strength (MPa).

Equation. (2) gives a mean value (μ) of ($E_c \ observed \ /E_c \ predicted$) for the test results of this investigation of 0.99 with SD of 0.004 and COV of 0.406%. Figure (16a) shows the static modulus of elasticity obtained from the experimental work (observed) versus the corresponding calculated static modulus of elasticity using Eq. (2) (predicted), while Figure (16b) shows the ratio $E_c \ observed \ /E_c \ predicted$ versus the cylinder compressive strength f'_c .

CONCLUSIONS

From the experimental results presented in this study, the following conclusions can be drawn:

- 1-The shape of the control specimens was found to have little effect on the compressive strength of RPC. A comparison between the cube and cylinder compressive strengths of all RPC mixes of the present research showed a maximum difference of 7% only.
- 2-Results indicated that by increasing the volume fraction of steel fibers from 0% to 1.0%, 2.0%, and 3.0% the cube compressive strength was increased by 3.72%, 8.36%, and 8.89% respectively, while the cylinder compressive strength was increased by 6.36%, 9.9%, and 11.54% respectively.
- 3- Increasing silica fume content from 0% to 10%, 15%, 20%, 25%, and 30% caused a considerable increase in the cube compressive strength by 13.54%, 18.02%, 24.72%, 29.86%, and 34.17% respectively, as well as a comparative

Increase in the cylinder compressive strength by 17.56%, 20.30%, 30.92%, 33.79%, and 41.04% respectively.

- 4-The inclusion of steel fibers leads to a considerable increase in tensile strength (direct, splitting and flexural). Increasing the volume fraction of fibers from 0% to 1.0%, 2.0%, and 3.0% resulted in an increase in the direct tensile strengthby 59.4%, 145.05%, and 238.35%, the splitting tensile strengthby 90.88%, 186.51%, and 258.45% andthe flexural tensile strengthby 52.62%, 166.61%, and 217.27% respectively.
- 5-The ratio of direct tensile strength to cylinder compressive strength $(f_{td}|f_c)$ of nonfibrous RPC at 28 days age is (0.0268) while it ranged between (0.0401-0.0813) for 28 days age of RPC containing (1-3%) steel fibers ratio.

6-The increase in the steel fibers volume fraction and silica fume content improved the load-deflection behavior and consequently gave larger ductility and fracture toughness of RPC. Addition of steel fibers to nonfibrous RPC was found to change the brittle nature of the nonfibrous matrix to a composite mass with a plastic behavior after first crack. The presence of steel fibers gave a longer plastic range of the load-deflection behavior with higher peak load and larger post-peak toughness.

REFERENCES

- [1].Theresa, M. A., Erron J. P., and Donald L. M., "Ultra High-Performance Concrete for Michigan Bridges Material Performance Phase-I", Center for Structural Durability, Michigan Technological Transpiration Institute, Final Report – November, 2008, 152 pp.
- [2].Yunsheng, Z., Wei, S., Sifeng, L., Chujie, J. and Jianzhong, L., "Preparation of C200 green reactive powder concrete and its static–dynamic behaviors", Cement & Concrete Composites, Vol. 30, No.9, 2008, pp. 831–838.
- http://www.ivsl.org/?language=ar.
- [3].Spasojevic, A., "Structural Implications of Ultra-High Performance Fiber-Reinforced Concrete in Bridges Design", Ph.D. thesis, EcolePolytechnique Federal de Lausanne, Switzerland, 2008, p.285.
- [4].Richard, P., and Cheyrezy, M. H., "Composition of Reactive Powder Concretes", Cement and Concrete Research, Vol. 25, No.7, 1995, pp. 1501-1511.
- [5].Wang, C., Yang, C., Liu, F., Wan, C., andPu,X., "Preparation of Ultra- High Performance Concrete with Common Technology of Materials, Cement and Concrete Composites", Vol.34, 2012, pp.538-544.

www.ivsl.org

- [6].Lee, N.P., and Chisholm, D.H., "Reactive Powder Concrete", Study Report No. 146, Building Research Levy, New Zealand, 2005, pp. 1-29.
- [7].Wille, K., Kim, D. J., Naaman, A. E., "Strain-Hardening UHP-FRC with Low Fiber Contents", Materials and Structures, Vol. 44, No.3, 2011, pp. 583–598.
- [8].Yaakoub, S.P., "Behavior of Reactive Powder Concrete Beam in Bending", Ph.D. thesis, University of Technology, Baghdad, 2010.
- [9].Saeed, M.M., "Shear Behavior of Reactive Powder Concrete Beams", Ph.D. thesis, University of Technology, Baghdad, 2010.
- [10].Mahdi, B.S., "Properties of Self- Compacted Reactive Powder Concrete Exposed to Saline Solution", Ph.D. thesis, University of Technology, Baghdad, 2009.
- [11].Sobolev, K., and Soboleva, S., "Properties of Ultra High Strength Cement", Civil Engineering Department, European University of Lefke, Turkey, pp. 1-15.
- [12].Gao, R., Stroeven, P., and Hendriks, C. F., "Mechanical Properties of Reactive Powder Concrete Beams", ACI Special Publication, Vol. 228, No. 79, 2005, pp.1237-1252.
- [13].Dauriac, C. "Special Concrete May Give Steel Stiff Competition", The Seattle Daily Journal of Commerce, May 9, 1997, 5pp.

- [14].Voo, J., Foster, S., and Gilbert, R., "Shear Strength of Fiber Reinforced Reactive Powder Concrete Girders without Stirrups", the University of New South Wales, Sydney 2052 Australia, UNICIV Report No. R-421 November 2003, 131 pp.
- [15].Orgass, M. and Klug, Y., "Steel Fiber Reinforced Ultra High Strength Concretes", Institute for Structural Concrete and Building Materials, University of Leipzig, MFPA Leipzig GmbH, Lacer No. 9, 2004, p.12.
- [16].Al-Ne'aime, S. S., "Static and Impact Properties of Reactive Powder Concrete", Ph.D. Thesis, University of Technology, Baghdad, 2006, p.190.
- [17].Neville A.M., "Properties of Concrete", Pearson Education Limited, Fourth and Final Edition, 2005, p.844.
- [18].Graybeal, B., "Material Property Characterization of Ultra-High Performance Concrete", U.S. Department of Transportation, Federal Highway Administration, Report No. FHWA-HRT-06-103, August 2006, p.176.
- [19] Jianxin, M., and Jorg, D., "Ultra High Performance Self-Compacting Concrete", University of Leipzig, Lacer, No.7, 2002, pp. 33-42.
- [20].Chan, Y., and Chu, S.,"Effect of Silica Fume on Steel Fiber Bond Characteristics in Reactive Powder Concrete", Cement and Concrete Research, Vol. 34, No. 7, 2004, pp. 1167–1172.
- [21].Warnock, R., "Short-Term and Time-Dependent Flexural Behavior of Steel-Fiber Reinforced Reactive Powder Concrete Beams", Ph.D. Thesis, University of New South Wales, 2005, p.201.
- [22].ACI 544.1R."State-of-the-Art Report on Fiber Reinforced Concrete", American Concrete Institute, Detroit, Michigan, 1999, pp. 1-66.
- [23].Dubey, A., and Banthia, N., "Influence of High-Reactivity Metakaolin and Silica Fume on the Flexural Toughness of High-Performance Steel Fiber-Reinforced Concrete", ACI Materials Journal, Vol. 95, No.3, 1998, pp. 284-292.

Sieve size (mm)	Cumulative passing %	Limits of Iraqi specification No.45/1984, zone 4					
4.75	100	95-100					
2.36	100	95-100					
1.18	100	90-100					
0.60	100	80-100					
0.30	44	15-50					
0.15	7	0-15					
	Fineness mo	dulus = 1.5					
	Specific gra	vity =2.69					
	Sulfate content =0.13% (Iraqi specification requirement ≤ 0.5%)						
	Absorption = 0.73%						
	Material finer than 75µm=1.24% (Iraqi specification requirement ≤ 0.5%)						

Table (1) Fine aggregate properties.

Group	Mix symbol	cement kg/m ³	fine sand kg/m ³	silica fume [*] (%)	silica fume kg/m ³	steel fibers ^{**} (%)	steel fibers kg/m ³	w/cm ratio	HRWRA*** (%)	HRWRA type
1	MSP-N	935	1100	15%	165	2%	156	0.181	9.5%	Sikament®- 163N
	MSP-P	935	1100	15%	165	2%	156	0.169	8.7%	PC200
	MSF0	1100	1100	0%	0	2%	156	0.161	8.7%	PC200
	MSF10	990	1100	10%	110	2%	156	0.166	8.7%	PC200
2	MSF15 [†]	935	1100	15%	165	2%	156	0.169	8.7%	PC200
2	MSF20	880	1100	20%	220	2%	156	0.174	8.7%	PC200
	MSF25 ^{††}	825	1100	25%	275	2%	156	0.180	8.7%	PC200
	MSF30	770	1100	30%	330	2%	156	0.188	8.7%	PC200
	MFR0	825	1100	25%	275	0%	0	0.171	8.7%	PC200
2	MFR1	825	1100	25%	275	1%	78	0.175	8.7%	PC200
3	MFR2	825	1100	25%	275	2%	156	0.180	8.7%	PC200
	MFR3	825	1100	25%	275	3%	234	0.187	8.7%	PC200

Table ((2)	RPC mixes	used in the	present research.
---------	-----	-----------	-------------	-------------------

 $^\dagger MSF15$ in group 2 is the same mix designated MSP-P in group 1

 †† MSF25 in group 2 is the same mix designated MFR2 in group 3

* Percent by weight of cement.

** Percent of mix volume.

*** Percent of cementitious materials (cement + silica fume) weight.

Group	Mix Symbol	Silica Fume SF (%)	Steel fibers V _f (%)	f _{cu} (MPa)	%Increase in f_{cu} with respect to the first mix in each group	f'c (MPa)	%Increase in f'_c with respect to the first mix in each group	fcu/f'c
1	MSP-N	15%	2%	126.84	0	118.91	0	1.067
1	MSP-P	15%	2%	139.56	10.03	134.33	12.97	1.039
	MSF0	0%	2%	118.26	0	111.66	0	1.059
	MSF10	10%	2%	134.28	13.54	131.27	17.56	1.023
2	MSF15	15%	2%	139.56	18.02	134.33	20.30	1.039
4	MSF20	20%	2%	147.49	24.72	146.19	30.92	1.009
	MSF25	25%	2%	153.57	29.86	149.39	33.79	1.028
	MSF30	30%	2%	158.67	34.17	157.48	41.04	1.008
	MFR0	25%	0%	141.72	0	135.93	0	1.043
3	MFR1	25%	1%	146.99	3.72	144.57	6.36	1.017
3	MFR2	25%	2%	153.57	8.36	149.39	9.90	1.028
	MFR3	25%	3%	154.33	8.89	151.62	11.54	1.018

Table (3) Cube and cylinder compressive strengths of RPC.

Mechanical Properties of Reactive Powder Concrete (RPC) with Various Steel Fiber and Silica Fume Contents

Group	Mix Symbol	Silica Fume SF (%)	Steel fibers V _f (%)	ftd (MPa)	fsp (MPa)	fr (MPa)	ftd/f'c (%)
1	MSP-N	15%	2%	7.65	14.78	20.86	6.43
1	MSP-P	15%	2%	8.13	15.90	22.77	6.05
	MSF0	0%	2%	7.82	15.19	20.97	7.00
	MSF10	10%	2%	8.03	15.40	22.12	6.12
2	MSF15	15%	2%	8.13	15.90	22.77	6.05
2	MSF20	20%	2%	8.56	16.23	24.19	5.86
	MSF25	25%	2%	8.92	17.25	24.57	5.97
	MSF30	30%	2%	9.14	17.55	24.96	5.80
3	MFR0	25%	0%	3.64	6.32	9.22	2.68
	MFR1	25%	1%	5.80	10.50	15.07	4.01
	MFR2	25%	2%	8.92	17.25	24.57	5.97
	MFR3	25%	3%	12.32	21.59	29.24	8.13

Table (4)) Tensile strength results of	RPC mixes.
	i chone strength results of	M C IIIACS.

Table (5) Static modulus of elasticity results of RPC mixes.

Group	Mix Symbol	Silica Fume SF (%)	Steel fibers V _f (%)	Ec (MPa)	% Increase in E withrespect to the first mix in each group
1	MSP-N	15%	2%	44841	0.00
I	MSP-P	15%	2%	46398	3.47
	MSF0	0%	2%	43836	0.00
	MSF10	10%	2%	45900	4.71
2	MSF15*	15%	2%	46398	5.84
4	MSF20	20%	2%	47422	8.18
	MSF25**	25%	2%	48295	10.17
	MSF30	30%	2%	49103	12.02
	MFR0	25%	0%	46262	0.00
3	MFR1	25%	1%	47363	2.38
	MFR2	25%	2%	48295	4.39
	MFR3	25%	3%	48538	4.92

Mechanical Properties of Reactive Powder Concrete (RPC) with Various Steel Fiber and Silica Fume Contents

Group	Mix	Silica Fume	Steel fibers	δ _{cr} (mm)	Pcr	def. at peak load	peak load	Toughness indices	
	Symbol	SF (%)	V_{f} (%)		(kN)	(mm)	(k N)	I5	I10
1	MSP-N	15%	2%	0.55	49.9	1.33	69.5	5.31	9.71
1	MSP-P	15%	2%	0.52	51.5	1.41	75.9	5.36	9.98
	MSF0	0%	2%	0.56	51.1	1.35	70.0	5.28	9.65
	MSF10	10%	2%	0.58	53.6	1.45	73.7	5.34	9.95
2	MSF15*	15%	2%	0.52	51.5	1.41	75.9	5.36	9.98
2	MSF20	20%	2%	0.54	52.9	1.50	80.6	5.51	10.88
	MSF25**	25%	2%	0.47	50.3	1.39	81.9	5.55	11.07
	MSF30	30%	2%	0.53	54.7	1.49	83.2	5.61	11.30
	MFR0	25%	0%	0.45	30.7	0.45	30.7	1	1
3	MFR1	25%	1%	0.43	43.1	0.90	50.2	5.15	9.06
5	MFR2	25%	2%	0.47	50.3	1.39	81.9	5.55	11.07
	MFR3	25%	3%	0.46	54.8	1.51	97.4	5.84	12.99

Table (6) Toughness indices for RPC mixes.



(a) Direct



(b) Splitting



(d) Static modulus of elasticity



(c) Flexural toughness

Figure (1) Tests set-up.

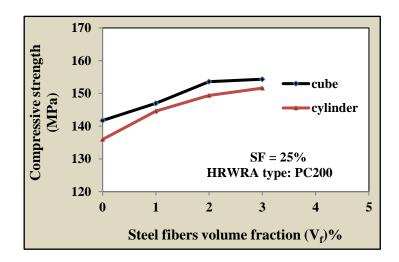


Figure (2) Effect of steel fibers content on cube and cylinder compressive strength of RPC.

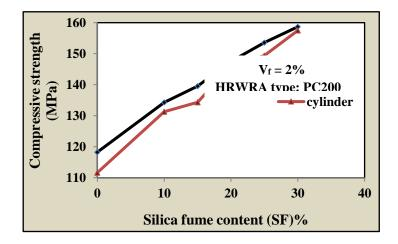
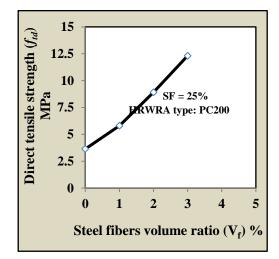


Figure (3) Effect of silica fume content on cube and cylinder Compressive strength of RPC.



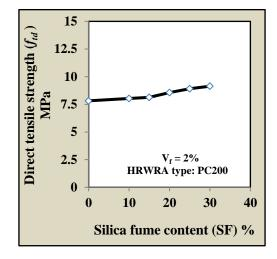
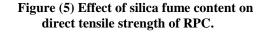


Figure (4) Effect of steel fibers volume fraction on direct tensile strength of RPC.



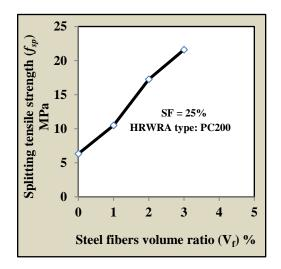


Figure (6) Effect of steel fibers volume fraction on splitting tensile strength of RPC.

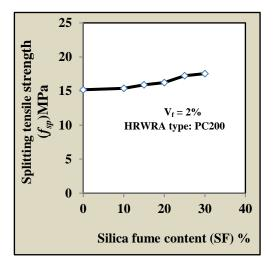
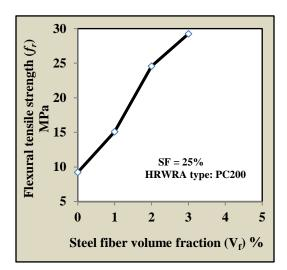


Figure (7) Effect of silica fume content on splitting tensile strength of RPC.



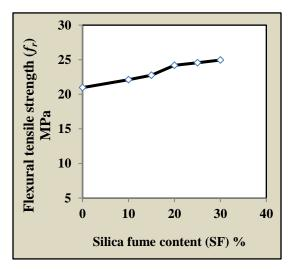


Figure (8) Effect of steel fibers volume fraction on flexural tensile strength of RPC.

Figure (9) Effect of silica fume content on flexural tensile strength of RPC.

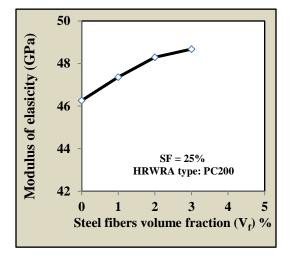


Figure (10) Effect of steel fibers volume fraction on the modulus of elasticity of RPC.

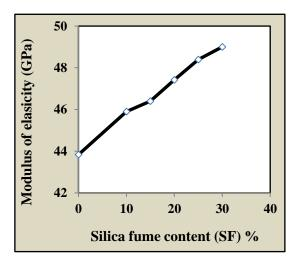


Figure (11) Effect of silica fume content on the modulus of elasticity of RPC.

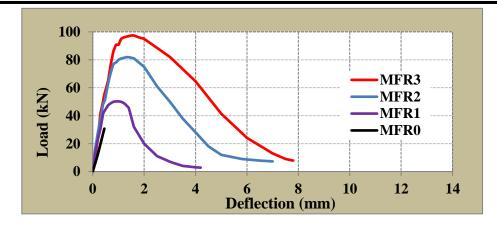


Figure (12) Load-deflection relationship of RPC prisms with Various steel fibers contents.

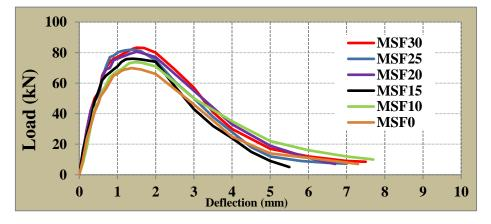


Figure (13) Load-deflection relationship of RPC prisms With various silica fume contents.

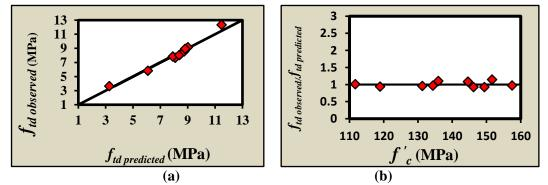


Figure (14) (a) Observed versus predicted values of direct tensile strength, (b) The ratio $f_{td \ observed} / f_{td \ predicted}$ versus the cylinder compressive strength f'_c .

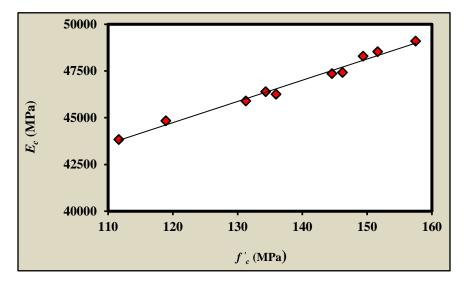


Figure (15) Relationship between compressive strength and static modulus of elasticity for RPC.

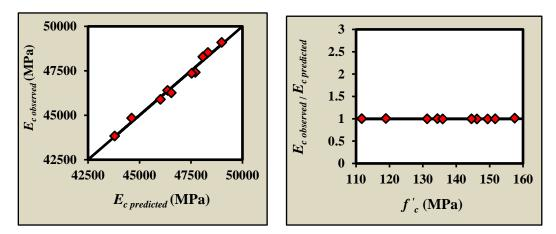


Figure (16) (a) Observed versus predicted values of static modulus of elasticity, (b) The ratio E_c observed $/E_c$ predicted versus the cylinder compressive strength f'_c .