

Marsh Bulletin 8(1)(2013)39-57

Amaricf_Basra <u>office@yahoo.com</u> <u>abdulalwan@yahoo.com</u> .<u>marshbulletin@yahoo.com</u>

Physiochemical Properties of Basrah oil refinery discharges and its potential effects on Shatt Al-Basrah Canal

Naif M. Aziz* and Amal A.Sabbar**

Department of Biology, College of Science, University of Basrha, Iraq

*E-mail: <u>naifmohsenaziz@yahoo.com</u> **E-mail: amalalisabbar@yahoo.com

Abstract

The study was from October 2009 to July 2010 to identify the efficiency of the wastewater treatment system within Basrah Oil Refinery, the discharges posed by drainage pipe, which flows near Shatt Al-Basrah Canal Monitoring was executed on Monthly basis included 18 criteria for the quality of discharged water, including, Water temperature, pH, Total Alkalinity, Turbidity, Total Suspended Solids, Total Dissolve Solids, Hydrogen Sulfide , Sulfate, BOD₅, COD, Oil and Grease, Phenols, Nitrates, Phosphates and some Heavy Metals (Lead, Copper, Cadmium and Zinc). Some physiochemical values of refinery wastewater treatment unit were reduced in output(drainage pipe) in comparison with input .The values of some properties were acceptable depending on Iraqi limiting criteria except turbidity, Total dissolved solids, Sulfide, Sulfate, COD, Oil & Grease, Phenols. Water quality of Shatt Al-Basrah canal was influenced by some extreme values of refinery discharges seasonally. The study concluded that the wastewater treatment system was relatively efficient to reduce levels of oils and grease and total suspended solids, but it lacks for an integrated treatment units. There were potential impact of Basrah oil refinery discharge on Shatt Al-Basrah canal because of some problems in the treatment system that minimizes hazardous waste in the refinery.

1- Introduction

The degradation of the environment due to discharge of polluting effluent from industrial sources such as oil refinery effluents is a real problem in several countries. This situation is even worse in countries like Iraq where little or no treatment is carried out before disposals. It is a general knowledge that the activities of oil producing companies affect the environment and the health of the people living within the immediate vicinity of the crude oil processing plant. The attendant hazards may trigger processes that may have adverse effects on the ecosystem of such area (Reed and Johnsen, 1995).

The wastewater can contain physical, chemical and/or biological pollutants in any form or quantity and cannot adequately be quantified without actual measuring and testing. The degree of wastewater treatment varies, In some cases industrial wastewater either discharged directly into a receiving body of water or into the sewerage system of a municipality, or it will be reused or recycled, and major industrial facilities may have comprehensive in-plant treatment (Alley, 2006; Doorn *et al.*,2006).

Waste waters released by crude oilprocessing and petrochemical industries are characterized by the presence of large quantities of crude oil products, polycyclic aromatic hydrocarbons, phenols, metal

derivatives, surface-active substances, sulfides, naphthylenic acids and other chemicals (Suleimanov, 1995). Due to the ineffectiveness of purification systems, become seriously wastewaters mav dangerous, leading to the accumulation of toxic products in the receiving water bodies with potentially serious consequences on the ecosystem (Beg et al .,2003). Different studies were concerned about pollution by refineries discharge that alerts water quality leading to diverse effects on some organism (Namminga and Wilhm ,1976;Bleckmann et al.,1995;Asia et *al*,2006;Aziz et al .,2006;Al-Kazwini et al.,2009).

Basrah oil refinery is one of industrial plants that generate large quantities of wastewater vary in physiochemical characteristics .This refinery contain API separator in purpose to perform the initial separation of solids from liquids and oil from water .The wastewater discharged from the refinery ended in open area near Shatt Al-Basrah canal. Shatt Al-Basrah is artificial canal constructed for multi purposes ;total length of the canal 37 km .water speeds exceeds 2 m/s(Al-Bahili,1997).

This study aimed to: Assessment of Basrah oil refinery wastewater treatment system2- Potential impact of refinery wastewater on Shatt Al-Basrah canal.

2- Materials and Methods Description of the study area

Basrah oil refinery : Basrah oil refinery located in the east of Basrah citiy ,Effluent discharge point near Shatt Al-Basrah canal was located 11.2km from the refinery (Fig .1). The sampling sites were divided into three stations consist of St1(API separator),St2(represent round basin for collecting wastewater from API separator) and St3 (large open basin that collecting and naturalized wastewater).

Shatt Al-Basrah canal :Three points in Shatt Al-Basrah canal were chosen in this station . Human activities like fishing were observed in this station ; also it received different diluted inputs of sewage from Hamdan station.

Sample collection and analysis

Samples of water from Shatt Al-Basrah canal and waste water from Basrah oil refinery that were collected monthly from the study stations during October 2009 and July 2010. Water samples were collected using glass and polyethylene containers capacity of 1 liter, They were rinsed several times with water or effluent samples at the point of collection . Measurement of some physiochemical characteristics of water, including pH and Total Dissolved Solids were done using the Water quality multi meter (lovibond Sensodirect 150) . All samples were transported in ice chests and analyzed for pH and TDS within 12 hours of collection. Other physicochemical parameters were analyzed later using refrigerated samples. The procedures of sampling and measuring were done depending on APHA(2005).



Fig.1:Map of the study area

No.	Parameter	Station			
		1(input)	2	3(output)	
1	Temperature(C°)	-	-	26.25	
2	рН	8.2	7.9	7.65	
3	Alkalinity (mg /L)	103	96	72	
4	Turbidity (NTU)	-	-	23	
5	TSS (mg/L)	31	30	20.5	
6	TDS(mg /L)	4330	3562	3887	
7	Sulphate (mg /L)	1806	1325	1544	
8	Sulfide (mg /L)	20.7	22.6	21.3	
9	Oil Grease(mg /L)	33.4	25.1	21.8	
10	Phenols(mg /L)	0.81	0.77	0.62	
11	Nitrate (µg /L)	24.1	24.2	22.3	
12	Phosphate (µg /L)	1.1	2.1	3.2	
13	BOD5 (mg /L)	-	-	23	
14	COD(mg /L)	-	-	461.5	
15	Pb(µg /L)	-	-	13.85	
16	Cu (µg /L)	-	-	11.45	
17	Zn (μg /L)	-	-	38.39	
18	Cd (µg /L)	-	-	6.25	

 Table 1: Mean of some physiochemical factors in wastewater samples from Basrah oil

 refinery wastewater system.

3- Results & Discussion

Assessment of Basrah oil refinery wastewater treatment system

The results of physiochemical factors of water in Basrah oil refinery showed the decrease in most of values of different factors throughout the treatment system. All refineries employ some form of wastewater treatment so water effluents can safely be returned to the environment or re used in the refinery . the design of wastewater treatment plants is complicated by the diversity of refinery pollutants including oil, phenols, sulfides , dissolved solids, and toxic chemicals .Although the treatment processes employed by refineries vary greatly ,Basrah oil refinery included neutralizers ,oil/water API separator ,settling chambers. Refinery water effluents collected from various processing unites and was conveyed through sewer and ditches to the treatment plant. Most of the treatment occurs in open ponds.

The results showed the ability of Basrah oil refinery treatment to reduce different types of pollutants except in some cases (Table 1 and figures 2 and 3). The highest values of some parameters like Turbidity ,TSS,TDS, Phenol ,Oil and Grease and Sulfide were during January 2010 that may also be attributed to the malfunction and sometimes blockage of the API unit and skimmers stop resulting in accumulation of these pollutants The variation in the pollutant concentration among months reflected continuous quantity of wastewater generated in the refinery. Variation in the values of the wastewater temperature degree noted and ranged from 18.5- 34.5c° was While the values were taken seasonal pattern during the study month .pH values were ranged from 5.6-10.5 as shown in Fig (2). but, it were often alkaline direction ,with the exception of the change in the cases of failure and blockage of API unit led to the accumulation of discharge ,increasing in anaerobic digestion and the production of hydrogen sulfide , which in turn operates to reduce the pH values (Fukui et al., 1990).

The study also showed that first station(API unit) had the highest values of pH compared to the other stations and that may be attributed to the receipted discharge with a high concentration of dissolved salts. Odjadjar and Okoh (2010) pointed out ,that high concentration of dissolved salts is working to raise the values of pH to alkaline direction. The concentrations of total alkalinity were fluctuated during the study period that varied among stations the lowest was in the third station, followed by the second station (fig.2) and that may be attributed to the lack of the receipted water except the third station as it receives additional quantities of water from other unites of the refinery ,which led to obtain dilution and thus lower the concentrations of as well as low pH values alkalinity Statistical analysis showed signification positive correlation between the values of pH and total alkalinity (r=0.69;p<0.05).

Turbidity values were high in the third stations all through the study period especially in cases of API unit blockage as it resulted in the accumulation of oils and grease. The values were ranged from 5.7-44.17 NTU, and the correlation was significance between the values of turbidity and oil and grease (r=0.61;p<0.05), and this is agreed with what El-Tohami(2009) found in his study of the impact of wastewater of the oil industry in Sudan .The study showed fluctuating in values of total suspended

solids during the study period , first station had the highest values during January 2010 that may also be attributed to the blockage of API unit and may also due to the corrosion of metals within installation of pipes that transport effluents among stations, the statistical analysis showed differences in values of total dissolved solids that ranged from 1420-9130 mg/l during the months of the study ,as the highest values were in the first station during February 2010.Because of lack of oil refinery to integrated treatment unites, so this station receive continuous effluents after the separation process of oil water only, as well as from high concentrations of sulfates. Significance correlation was between total dissolved and solids sulfate concentrations (r=00.96;<0.05) and this is agreed with the results of Noaman(2008) in the effluents of northern Iraq refineries .A significant increase in the values of hydrogen sulfide in all stations during January and April 2010 and that may be attributed to stop of discharges pump resulting in the accumulation of wastewater containing high concentrations of suspended solids .As the material loose at the deposition a layer of mud (sludge) will be formed, which represents a suitable media for the reactions of anaerobic process as a result of organic compounds containment and lack of dissolved oxygen in water These

interactions led to the formation of sulfur phosphorus , and ammonia compounds (Galil and Rebhun, 1990). Statistical analysis recorded a significant correlation between the concentrations of hydrogen sulfide and suspended solids . The results showed a clear variation in the values of sulfates for stations first station had the highest values during February 2010 that may be attributed the blockage of API unit and to accumulation of oily effluents containing a high concentrations of sulfates .Sulfur was one of oil components (GESAMP,1993), and this is agreed with the results of Noaman(2008).

As recorded. Nitrate concentrations were high in all stations in February 2010 as shown in Fig.(3) ,and that may be attributed to a malfunction of discharges pump which led to Nitrate accumulation as well as its derived from the sludge formed during the process of separating water from oil (Asia et al.,2006) ,which is not subject to any treatment in the Basrah oil refinery .Lower values in all stations were observed during March 2010 that may be due to continuous discharges of refinery effluents No significant differences in phosphate concentration among months. The third station recorded the highest values in October 2009 compared with other stations this was due to the fact that the third receives additional discharge from the other units of the refinery containing a high concentrations of waste cleaning equipment and devices ,which is consider as one of the main source of phosphorus compounds in the water (USEPA,1986;Abawi and Hassan,1990).

The results of statistical analysis showed significant differences in oil and grease concentrations among stations and months, as the highest values were the first station during October 2009 in and this may be due malfunction of separation unit and to accumulation of oil discharge in large quantities because of a blockage in the unit with no separation of water from oil. The second station recorded the lowest concentrations in October 2009 and that may be attributed to the lack of discharge access to this station through effluent carrying pipes among the wastewater treatment plant in the refinery. No significant differences in phenols concentrations were recorded among the stations ,but the study has recorded differences among months. The highest value recorded in January 2010 in third station and that may be attributed to the reason of fail of discharge pump and stop of skimmers ,which led to the accumulation of oil in the basin as well it is the main source of phenols in wastewater oil is one of thermal cracking of hydrocarbons incident during the refining and the liquidation of crude oil (Otokunefor and Obiukwu,2005).

We could not measure COD and BOD5 in the first and second stations while, high values of COD and BOD5 were showed in the third station through study period, which indicated the presence of high concentrations of organic materials such as oils and grease. organic wastes in high concentrations were decreased the values of dissolved oxygen as a result of microbial activity as well as it formed insulting layer led to prevent the exchange of gases and thus contributed to the high value of BOD5 (Wake,2004) also high concentration of total dissolved solids and turbidity that recorded in the study may values of COD and BOD5. increase analysis Statistical showed significant differences among study months in the values of COD.

It's clear from pattern of monthly change in the study stations, the rates of oil total suspended grease, solids and BOD5and COD were taken the same direction in most months of study and that is due to the lack of integrated treatment system in the refinery of Basrah that lesser concentrations of pollutants to the lowest levels. Different concentrations of metals were measured during the study (Fig.5), which included Lead, Copper, Zinc and Cadmium and this may be due to the lack of Basrah oil refinery treatment system. It can be seen from the results that the oily wastewater treatment system used in Basrah oil refinery was good in reducing the

concentrations of certain pollutants prior they release to the environment, which included pH and alkalinity and also there was a relative decrease in the concentration of oils and grease and suspended solids during the study period except cases of repeated failure of separation unit and discharge pump.

The potential impact Basrah oil refinery on Shatt Al-Basrah canal

There are two groups of results taken from the discharges of Basrah oil refinery (Appendix 1); first showed different physicchemicals parameters that were within local permission limits .while other group was exceed it. The second group has potential impact on Shatt Al-Basrah canal. The results of the characterization carried out on water samples obtained from Shatt Al-Basrah canal are presented in Table 2. Variation in the values of water temperature of Shatt Al-Basrah canal was showed. temperatures values (23.8 ± 5.7) felt within the aquatic organism requirements in this region (Abaychi et al., 1991 and Al-Handal et al.,19910), while high values of temperature may be reduced the dissolved oxygen, affect on the level of dissolved salts concentration and on the interactions of chemical in aqueous media (Smith,2004). The pH value was 8.48 ± 0.26 and this indicated that water of Shatt Al-Basrah canal was in alkaline direction and within local permission limits. This pH value play an important role in the chemical reactions occurring in aqueous media (Demirci *et al.*,1998;Abawi and Hassan,1990), while low pH is toxic to alkalinity values were appreciably low.

The total suspended solids were within local permission limits(<60 mg/l)..The main reasons of suspended solids presence in the water of Shatt Al-Basrha canal attributed to Basrah refinery discharges, rising of water table in addition to human activities in fishing and boat movement. However he values of H2S,SO4,NO3 and PO4 were lower than local permission limits. Sulfate significantly distributed in most of the industrial wastewater (Irshad et al., 1997) and approximately 80% of sulfate in some of the waste liquids were reduced by anaerobic bacteria and by presence of organic wastes turn to hydrogen sulfide , which gives objectionable odor of water and cause corrosion to processing units(Fukui et al.,1999) .The sulfide is one of pollutants types generated in effluents of oil refineries resulted from sulfates reducing by sulfate reducing Bacteria(Fukui et al., 1999). The main potential impact of high concentration of NO3 and PO4 were eutrophication.

Some heavy metals presence in different properties in the composition of crude oil included Nickel, Vanadium ,Lead, Iron,

Cobalt ,Cadmium ,Zinc and Copper (Concaw, 2004). The values of all metals were within acceptable local permission limits .water analysis of Shatt Al-Basrah canal indicated the other group of results . Turbidity values for the station were higher than the local permission limits. The turbidity of 18±3.8 NTU showed that colloidal matter in the water was high and by implication the wastewater contained high solids concentration, in addition to high concentrations of oil and grease (Ahmed, 2008).On the other hand ,TDS values of 3167±822 mg/l were generally high and suggest that the wastewater contain high concentration of ions which can be removed by coagulation and flocculation. Shatt Al-Basrah canal was subjected to Basrah oil refinery effluents in addition to natural process like evaporation in summer , as well as the high concentrations of nitrates and phosphates and sulfates, which sometimes combined with ions of some elements such as (Ca, Mg, Fe ,and K) composed ionized salts that rise the concentration of TDS(Al-Fhedawi, 1999).

Oil and grease values of 22.3±3.6 mg/l were high when compared to local permission limits of 10 mg/l .These pollutants are known as a mixture of organic compound s ranging in molecular weights

and include fatty acids, oils and fat. Fraction of these substance soluble in the water and other parts of them settle at the bottom after loss the volatile parts ,while the bulk of them was keeping floating on the surface of the water (Abawi and Hassan, 1990), which will effect on different aquatic organisms .The phenol is one of the most dangerous persistent organic pollutants in water and the organisms are subjected to the formation of chlorophenols with a bad smell(Abawi and Hassan, 1990) .The mean value of phenols was 0.3±0.1 mg/l that exceeded local permission limits. The values of COD and BOD5 were quite high when compared to local permission limits and USEPA standard. This indicated strong pollution potential and therefore calls for treatment before disposal. The high COD values indicate the high potential of aqueous effluents to cause gross inorganic and organic pollution in receiving surface water bodies .This could cause a reduction on the population of fishes and other aquatic organism (Osibanjo,1992;Asia et al.,2006). The high values of COD (ranged 302-473 mg/l) may resulted from the nature of Basrah oil refinery discharges containing high concentration of oil and grease and dissolved salts that reduce dissolved oxygen (Lehatine ,1996).

parameter	Unit	Max.	Min	Mean	\pm SD
W.T.	C°	30.0	17.8	23.8	5.7
pН	-	8.9	7.3	8.48	0.26
Alkalinity	mg /l	100.0	35.0	68.2	31.6
Turbidity	NTU	33.4	9.0	18.1	3.8
TSS	mg /l	39.0	20.0	29.0	7.8
TDS	mg /l	5010	1930.0	3167.0	822
Sulfate	mg /l	2102	1011.0	1569.0	450.0
Sulfide	mg /l	28.2	20.0	24.0	3.6
Oil &Grease	mg /l	43.0	5.0	22.3	3.6
Phenols	mg /l	0.4	0.3	0.3	0.1
Nitrate	mg /l	39.7	4.5	22.9	18.8
Phosphate	mg /l	4.4	0.8	2.2	1.6
BOD5	mg /l	22.0	12.0	17.0	4.4
COD	mg /l	473.0	302.0	368.5	56.5
Pb	mg /l	14.5	10.3	12.6	2.1
Cu	mg /l	11.8	11.1	11.5	0.3
Zn	mg /l	43.4	24.3	34.7	8.0
Cd	mg /l	4.4	3.8	4.5	0.7

Table 2: physico—chemical properties of Shatt Al-Basrah canal during study period

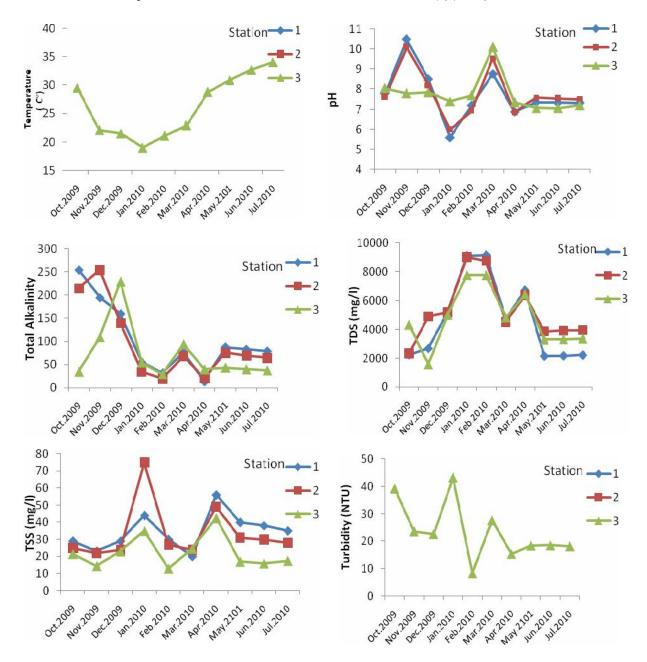


Fig.2: Monthly changes of some wastewater properties (Water temperature, pH, Alkalinity, TSS, TDS and turbidity) within Basra oil refinery treatment system

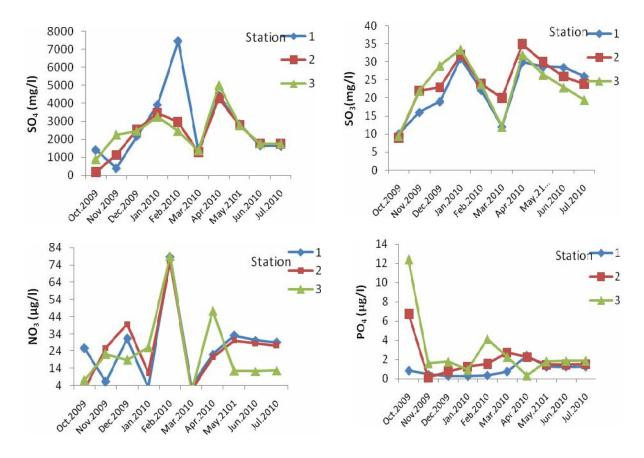


Fig.3: Monthly changes of some wastewater properties (SO₄, SO₃, NO₃, and PO₄) within Basra oil refinery treatment system

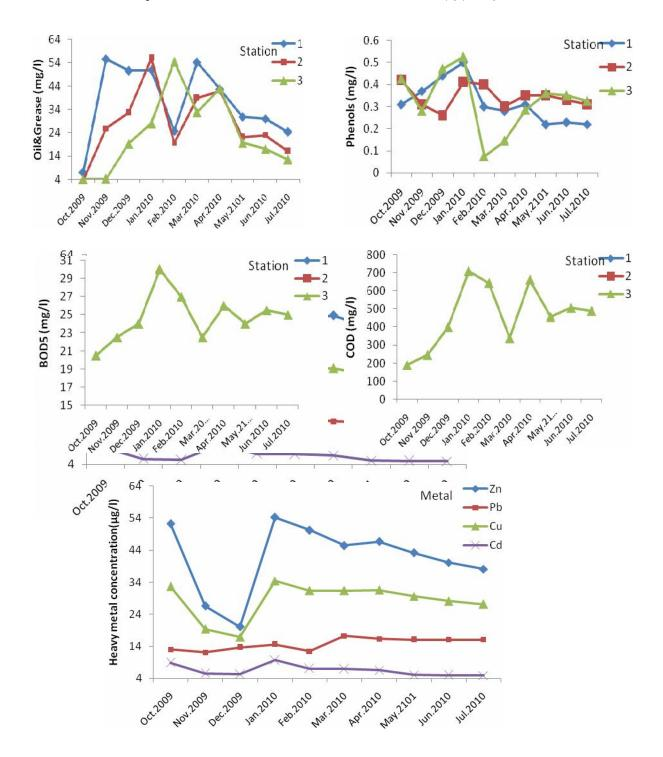


Fig.4: Monthly changes of some wastewater properties (Oil&grease, Phenols, BOD₅, and COD) within Basra oil refinery treatment system

4- Conclusion

It appears that there were potential impact of Basrah oil refinery discharge on Shatt Al-Basrah canal because of some problems in the treatment system that minimizes hazardous waste the refinerv in .Improvement of operating procedures and more efficient equipment are two types of waste minimization practices that the refinery could adopt. It is necessary to work with individual facilities to determine the specific activities they engage in, to estimate the amount of waste they generate and how it is managed and to assess the current level of waste minimization practiced.

5-References

- Abawi ,S.A.and H.S.Hassan(1990).The Practical Engineering for Environment, Water Tests. AlHikma for printing and publishing center, Mousil.296p. (In Arabic).
- Abaychi, J.K. Jawad, A. H.M.and Majeed,
 A.A. (1991).The influence of low salinity discharge through the Shatt AL-Basrah canal on the hydrography of the Khor AL- Zubair.N.W.Arabian Gulf. Mar. Meso.6 (2):209-244.
- Ahmed , A.I. (2008).Positive, economic and social development output of Sudan's oil industry ,The study of Falaj filed ,Master Thesis ,Institute of Disaster and

Refugee Studies ,International University of Africa .p.75.(In Arabic).

- Al-Bahili, N.K.M. (1997).Physical and mechanical properties of Shatt Al-Basrah canal and its effect on erosion .MSC.thesis, Agti.Coll.Basrah Univ., 177p. (In Arabic).
- Al- Fhedawi, H.J.(1999). Effects of some wastes of industrial units in Maysan on the characteristics of the Tigris River, MSC. Thesis, Edu. Coll. Basrah Univ., 72p.(In Arabic).
- Al-Handal ,A.Y.; Mohamad, A. R. M. and Abdullah, D.S.(1991). The Ditoma Flora of the Shatt AL-Basrah canal. South Iraq. Mar.Meso.6(2)169-181.
- Al-KazwiniM.J.;F.H. Al-Ani and M.A. Al-Najar(2009).Environmental Study for the oil pollutants Treatment of Wadi AlNaft Water /Kirkuk.J.Eng. & Tech. 27 (8).
- Alley,E.R.(2006).Water Quality Control Hand Book.McGraw-Hill Inc
- APHA (American Public Health Association) (2005). Standard Methods for Examination of Water and Wastewater . 21th ed, Washington D.C.1193p.
 - Asia ,I.O. ; Enweani , I.B. and Eguavoen ,I.O. (2006). Characterization andTreatment of sludge from the petroleumindustry. Afr. J. Biotechno. 5(5):461-466.

- Aziz, N.M. ; Al-Adhub, A.H.Y. and Al-Imarah, F.J. (2006). *Phragmites australis* and *Typha domengensis* as bioaccumulators and biomonitors of three trace metals along Shatt Al-Basra canal, south of Hammar marsh. Mar. Bull. 1(2):173-18.
- Baker, J. Schofield, C.(1982). Aluminum toxicity to fish in acidic waters Water, Air and Soil Pollut.18:289-309.
- Beg,M.U.,T.Saeed, S.Al-Muzaini ,K.R.Beg, and M.Al-Bahloul (2003). Distribution of petroleum hydrocarbon in sediment from coastal area receiving industrial effluents in Kuwait.-Ecotoxicol Environ Saf .54:47-55.
- Bleckmann,C.A.,B.Rabe,S.J.Edgmon and D.Fillingame.(1995).Aquatic toxicity variability for fresh- and saltwater species in refinery wastewater effluent. Environ.Toxicol.Chem.14(7):1219-1223.

Concawe (2004). Trends in Oil Discharged With Aqueous Effluent from Oil Refineries In Europe: 2000 Survey. Concawe (The Oil Campanies'European Association For Environment , Heath and Safety in Refinery and Distribution , Beljum) Report No. 4/04, 9pp.

Demirci , S. ; Erdogan , B. and Ozcimder , R. (1998). Wastewater Treatment at the Petroleum Refinery , Kirikale , Turkey . Using Some Coagulants and Turkish Clays as Coagulant Aids, Water Res. 32(11):3494-3499.

- Doorn, M.R.J. Towprayoon , S. Vieira, S.M.M., Irving ,W. Palmer ,C. Pipatti, R Wang. C.(2006). Wastewater .and treatment and discharge. **IPCC** Guidelines for National Greenhouse Gas Inventories. Intergovernmental Panel on Climate Change (IPCC), IPCC/OECD/IEA, Paris, France
- El-Tohami , A.E.A. (2009). Upstream and Downstream Impact of Wastewater of Oil Industry in Sudan . Second Kuwait Waste Management Conference and Exhibition . 12 p.
- Fukui , M. ; Harms , G. ; Rabus , R. ;
 Schramm , A. ; Widdel , F. ; Zangler ,
 K.; Boreham , C. and Wilkes , H. (1999). Anaerobic Degradation of Oil Hydrocarbons By Sulphate Reducing and Nitrate Reducing Bacteria .
 Proceeding of The 18th International Symposium On Microbial Ecology Bell CR , Brylinsky M , Johnson-Green P (ed). Atlantic Canada Society for Microbial Ecology , Halifax , Canada .
- Galil , N. and Rebhun , M. (1990). A comparative Study of RBC and Activated Sludge In Biotreatment of Wastewater from Integrated Oil Refinery . Pure. Ind. Waste Conf. 29:7-711.
- GESAMP (Group of Experts on the Scientific Aspect of Marine Pollution).

(1993). Impact of Oil and Related Chemicals and Wastes on The Marine Environment . Report and Studies No. 50, 1M0, London , 180p.

- Irshad , A. ; Ali , S. and Jan M.R. (1997). Physiochemical Studies of Industries Pollutant. Environ. Poll. :93-99.
- Lehatin , C.M.(1996). Environmental Impact Studies of Refinery Effluents- A challenge to The Analytical Chemist In
 Giam , C.S. ; Dou , H.G.M. (eds), Strategies and Advanced Techniques for Marine Pollution Studies. Mediterranean Sea. Springer-Verlag , Berlin ,pp 315-326.
- Namminga H.E.and J. Wilham (1976). Effects of high discharge and an oil refinery cleanup operation on heavy metals in water and sesiments in skeleton creek.Proc.Okla.Acad.Sci.56 133-138.
- Noaman , M.M. (2008). Effect of Industrial Influent on Water Quality of Tigris River and Upon The Performance of Water Treatment Plant Within Sector Baji -Tikrits. M.Sc. Thesis. Collage of Engineering. Tikrit University.119 p.
- Osibanjo,(1992).Present water quality status in Nigeria .Federal Environment Protection Agency (FEPA), Nigeria 35-40.
- Odjadjar, E.and Okoh ,A.(2010). Physiochemical Quality of Urban Municipal

Wastewater Effluent and its Impact on the Receiving Environment .Environ. Assess. 170:383-394.

- Otokunefor, T.V. and Obiukwu, C.(2005). Impact of Refinery Effluent on The Physiochemical Properties of Water Body in The Niger Delta. App. Eco. Environ. Res. 3(1): 61-72.
- Reed , M. and Johnsen, S. Eds (1995).Produced Water: Environmental Issues and Mitigation Technologies. Second, New York: Plenum Press. pp. 14 56
- Smith , A.L. (1974). The Effect of Effluent from The Canadian Petrochemical Industry on Aquatic Organisms . Canadian Fisheries and Marine Service Technical Report . 472 pp.
- Smith ,R.(2004).). Current methods in aquatic science. Waterloo, Canada: University of Waterloo. 382p.
- Suleimanov , R.A. (1995). Conditions of Waste Fluid Accumulation at Petrochemical and Processing Enterprises and Prevention of Their Harm to Water Bodies, Medistina Trudi Promy Shennaia Ecologia . 12: 31-36.
- USEPA (United State of Environmental Protection Agency). (2008). Environmental Standards For Petroleum Oil Refineries Effluent . EPA

Notification G. S. R. 186(E). dt 18th March ,2008.

- USEPA(United State Environmental Protection Agency) (1986). Waste Minimization Issues and Options , EPA/ 530 - SW-86-042,. 23p.
- Wake , H. (2004). Oil Refineries : A review of Their Ecological Impacts on the Aquatic Environment . Estuarine , Coastal Self Science , 62: 131-140.

Appendix 1:Comarison of wastewater in current study and Iraqi standard and USEPA limitation.

NO.	Physic-chemical properties	Current Study (Basrah oil refinery discharge)	Iraqi Standard limits (2009)	USEPA(2008)
1	Temperature(C°)	26	35	30
2	pH	9.02	6.5 - 9.5	6.5 - 8.5
3	Alkalinity (mg/L)	73	-	-
4	Turbidity (NTU)	25	10	-
5	TSS (mg/ L)	31	60	20
6	TDS (mg/ L)	4962	-	500
7	Sulphate (mg/ L)	1960	400	250
8	Sulfide (mg/ L)	29	-	0.5
9	Nitrate (mg / L)	0.02	50	10
10	Phosphate (mg / L)	0.0014	3	3
11	O&G (mg/ L)	27	10	5
12	Phenols (mg/ L)	0.4	0.05 - 0.01	0.35
13	BOD 5 (mg/ L)	24	40	15
14	COD(mg/ L)	721	100	125
15	Pb (mg/ L)	0.014	0.1	0.1
16	Cu (mg/ L)	0.012	0.2	1
17	Zn (mg/ L)	0.041	2	5
18	Cd (mg/ L)	0.0062	0.01	0.005

الخصائص الفيزيائية والكيميائية لمطروحات مصفى نفط البصرة و احتمالية تأثيرها في نوعية مياه شط البصرة

> نايف محسن عزيز و أمل علي صبار جامعة البصرة (3D) فسم علوم الحياة E-mail: naifmohsenaziz@yahoo.com

الخلاصة

أجريت الدراسة للفترة من تشرين الأول 2009 إلى تموز 2010 وبمراقبة شهرية شملت 18 معياراً لنوعية المياه الناتجة عن مصفى نفط البصرة بهدف التعرف على مدى كفاءة نظام معالجة المياه العادمة داخل المصفى و التصاريف التي يطرحها عبر أنبوب التصريف الذي يصب بالقرب من قناة شط البصرة بتضمنت الدراسة قياس درجة الحرارة و الأس الهيدروجيني والقاعدية الكلية و الكدرة والمواد الصلبة الذائبة الكلية والمواد الصلبة العالقة الكلية والمتطلبين الحيوي والكيميائي للأوكسجين والزيوت والشحوم والفينولات وكبريتيد الهيدروجين والنترات والفوسفات والكبريتات وبعض المعادن الثقيلة (الرصاص والنحاس والكادميوم والخارصين).

سجل انخفاض في قيم بعض الخصائص الفيزيائية والكيميائية عند دخول المياه العادمة في وحدات المعالجة داخل المصفى وبين وصولها لمضخة التصريف كقيم الأس الهيدروجيني و القاعدية والمواد الصلبة العالقة الكلية والزيوت والشحوم والفينولات والنترات. أوضحت نتائج الدراسة موافقة في بعض خصائص مياه تصريف مصفى نفط البصرة مع المحددات العراقية ، إلا أن هناك تطرفا واضحا في قيم كل من الكدرة والمواد الصلبة الكلية والكبريتات وكبريتيد الهيدروجين والفينولات والزيوت والشحوم وقيم المتطلب الكيميائي للأوكسجين. أثرت بعض المعايير المتطرفة من مطروحات المصفى على نوعية المياه في شط البصرة بشكل موسمي.

استنتج من الدراسة أن نظام معالجة المياه العادمة كان كفوءا نسبيا في تقليل تراكيز الزيوت والشحوم والمواد الصلبة العالقة الكلية ، لكنه يفتقر إلى وحدة معالجة متكاملة. يوجد تأثير كامن للتلوث في شط البصرة من مصفى النفط بفعل بعض المشاكل في نظام المعالجة التي تقلل من مستويات الخطر.