Synthesis of some substituted pyrimidines via cycloaddition reaction of amidines and chalcones

M. S. Al-Ajely G. T. Sedeek

Department of Chemistry

College of Education

H. M. Al-Ajely Department of Chemistry College of Science

University of Mosul

Received 03 / 04 / 2008 Accepted 22 / 07 / 2008

الملخص

تم في هذا البحث تحضير الام دينات (١ و ٢) من خلال تفاعل كل من كحول البنزايل وكحول الفورفورال وكذلك كبريتات الاثيل مع الثايويوريا . إضافة إلى ذلك تم تحضير عدد من مركبات الجالكون (٣، 5a، 5d) من خلال تفاعل ٤-نيتروبنزلديهايد مع الاسيتوفينون ليعطي المركب (٣). كذلك تم تحضير عدد من الجالكونات الثنائية من خلال تفاعل الاسيتوفينون مع ٤-هيدروكسي بنزالديهايد و ٣،١-ثنائي بروبان ليعطي المركب الوسطي (٤) الذي تمت مفاعلته مع الاسيتوفينون او ٤-مثيل اسيتوفينون ليعطي مركبات الجالكون الثنائية (٤ و 5b) على التوالي. تمت مفاعلة الجالكونات المحضرة أعلاه مع مركبات الامدين (١ و ٢) ليعطي مركبات البر<u>ت</u>يزيين المعوضة (٢-١١).

تم تشخيص المركبات المحضرة من خلال طيف الأشعة تحت الحمراء IR.

ABSTRACT

Substituted amidines (1,2) where prepared from the condensation of benzyl, furfuryl alcohols and ethyl sulphate with thiourea. Chalcone compounds (3,5a and 5b) where also prepared from condensation of 4nitrobenzaldehyde to give compound (3) while acetophenone, 4-hydroxy benzaldehyde and 1,3-dibromopropane gave the diformyl intermediate (4) then it was underwent further reaction with either acetophenone or 4methyl acetophenone to afford compounds (5a,5b) respectively. Condensation of the above amidines with the resulted chalcones or dichalcones afforded the substituted pyrimidines (6-11).

Their structures confirmation were studied by IR and were discussed.

INTRODUCTION

Azarifar and Shacbanzadeh⁽¹⁾ prepared a number of chalcones by condensing substituted 1-acetyl naphthalene with naphthaldehyde in ethanolic solution. The Chalcones themselves were prepared in high temperature water without any use for base or acid catalysis⁽²⁾, and treated the later with hydrazine derivatives to obtain the corresponding pyrazolines. Different pyrazolines⁽³⁻⁸⁾ and bis pyrazolenes^(9,10) have been synthesized in good to excellent yields from the precursor chalcones and bis-chalcones with suitable reagents. Pyrimidine derivatives have been prepared from the reaction of chalcones and amidines^(11,12). On the other hand 2-amino-4-(2,4-dichalcon-5-flurophenyl)-6-aryl pyrimidines were also prepared from substituted chalcones and quanidine⁽¹³⁾. Transchalcones represent an important class of compounds employed as such for their luteratiy antineoplastic, spasmolytic, antibiotic, bacterostatic and bactericidal properties⁽¹⁴⁾ or due to their chemical flexibility, as synthons for the production of five and six-membered ring systems⁽¹⁵⁾.

Some researchers studied the biochemical characterization and mutational of a chalcone synthesized from yellow snapdragou (Antirrhinum majus). According to the abover importance of chalcones, we investigate the reaction of new series of amidates and some new synthesized chalcones to afford new derivatives of pyrimidines.

EXPERIMENTAL

Melting points were determined using Electrothermal 9300 melting point apparatus (uncorrected). I.R. spectra was recorded by infrared spectrophotometer model Tensor 27 Bruker Co. using KBr discs.

Synthesis of 5-benzyl isothioronium chloride (1a)⁽¹⁶⁾

A mixture of (0.24 mole) of benzyl chloride and (0.24 mole) of thiourea in 20 ml of ethanol was refluxed carefully for 30 minutes, during which time a vigorous reaction takes place the resulting homogeneous solution was cooled and the precipitated solid was recrystallized from ethanol. The product is melts at (172-174) °C with yield of 95% (Lit. m.p. = 172-174 °C).

Synthesis of 5-ethyl thioronium sulfate (1b)⁽¹⁷⁾

A mixture of (1.0 mole) thiourea and (0.55 mole) of diethyl sulfate was heated in an oil bath at a temperature of about (130-140 °C) a vigorous exothermic reaction starts and the temperature of the mixture was held below 180 °C heating was continued at temperature of 170-180 °C for 2 hours and the cooled product was titurated with a mixture of ethanol and ether to remove excess diethyl sulfate yield (80%), m.p. = 97-99 °C (Lit. = 95-97 °C).

Synthesis of S-2-furfuryl isothiouream chloride (1c)⁽¹⁸⁾

In round bottomed flask was placed (0.5 mole)of thiourea and (5 ml) of water and (4 ml) of concentrated hydrochloric acid, the solid was dissolved by gentle heating and the solution was cooled to 30 °C. (0.5 mole) furfuryl alcohol was added to the reaction mixture. The reaction which usually commences spontaneously within a few minutes was strongly exothermic and should be controlled by suitable cooling with tap water so as to hold the temperature near 60 °C when the reaction was allowed to stand at room temperature for 12 hours to obtain solid product with yield of (93%), m.p. > 300 °C.

Synthesis of pyridino amidine hydrochloride (2)⁽¹⁹⁾

A flask containing (0.058 mole) of 3-cyanopyridine dissolved in 50 ml of dry chloroform and (0.065 mole) of absolute ethyl alcohol was cooled to 0 °C while dry hydrogen chloride saturates the reaction mixture the contents were allowed to stand at (0 °C) for 16 hrs., and then poured into a separatory funnel containing enough of ice-cold 50% sodium hydroxide solution to give an alkaline solution. The mixture was shaken vigorously and the chloroform layer separated, washed with water until neutral, dried over potassium carbonate and concentrated to give the crude imidate. The later was dissolved 75% aqueous ethanol containing (0.0224 mole) of ammonium chloride and heated at 70 °C for 4 hrs., charcoal filtered and diluted with 2-3 volume of acetone. The unreacted ammonium chloride that separated was filtered and the filtrate was again diluted with acetone until the cloud point. After standing for several hours at 0 °C, the product was separated as colourless needles with melting point of 190 °C and 78% yield.

Synthesis of 4-nitrobenzal acetophenone (3)⁽²⁰⁾

Acetophenone (1.2 gm, 0.01 mole) dissolved in (3 ml) ethanol. The mixture was added to a solution of (1.5 gm, 0.01 mole) of pnitrobenzaldehyde in (3 ml) ethanol, (5 ml) of 10% NaOH. The final mixture was stirred for 24 hours at room temperature. Then it was filtered off, washed with water till neutralization, dried and purified by recrystallization from ethanol, yield (89%), m.p. = 159-161 °C.

Synthesis of 1,3-bis (4-formyl phenoxy) propane (4)⁽²¹⁾

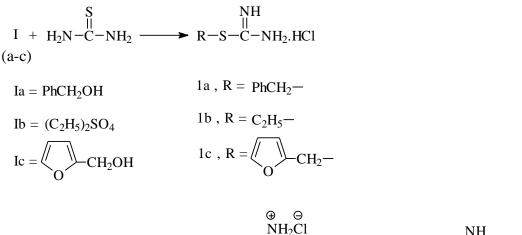
A mixture of 4-hydroxy benzaldehyde (24.4 gm, 0.2 mole). 1,3-Dibromopropane (18.7 gm, 0.1 mole) and anhydrous potassium carbonate (60 gm) in absolute ethanol (150 ml) was refluxed with stirring for six hours. The cold mixture was poured onto water, solid materials immediately was obtained. The desired product was filtered off, washed several times with water and cold ethanol, dried and recrystallized from ethanol to afford a white crystals yield (88%), m.p. = 118-120 °C (Lit. = 119-120 °C).

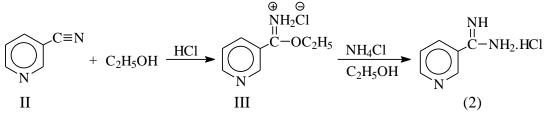
Synthesis of 1,3-bis (phenoxy propyl)-4,4⁻-bis chlacone (5a,b)⁽²²⁾

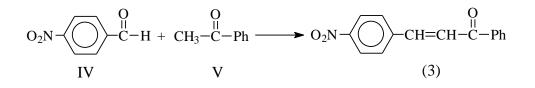
1,3-Bis (4-formyl phenoxy) propane (0.134 gm, 0.001 mole) was dissolved in ethanol (5 ml) and added to the solution of (0.002 mole) of an appropriate acetophenones in ethanol (5 ml) and (2 ml) of (4% ethanolic NaOH). The mixture was stirred for 24 hours (at room temperature). Then the mixture was solidified and the pale yellow chalcones were separated by suction filtration, washed with ethanol and water to neutralize, dried and purified by recrystallization from ethanol. Yield (78%), m.p. = 196-197 °C, 177-179 °C for compounds a and b respectively.

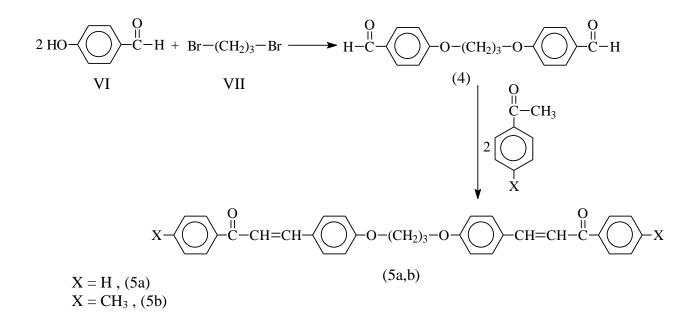
General procedure for the synthesis of 4-aryl-6-phenyl or tolyl-2-Ssubstituted thio or (3-pyridyl) pyrimidine (6a-c), (7a-c), (8a-c) and (9-11) respectively⁽¹¹⁾

Sodium carbonate (0.2 gm) was added to vigorous stirred solution of substituted amidine hydrochloride (2 mole) in (20 ml) DMSO the mixture was stirred at 20 °C for 10 min. The chalcones (3,5a,b) (1 mole) was added. The reaction mixture was heated at 80 °C for 18 hrs. with an air stream bubbled through. The melting points and IR data were showed in Table (1).

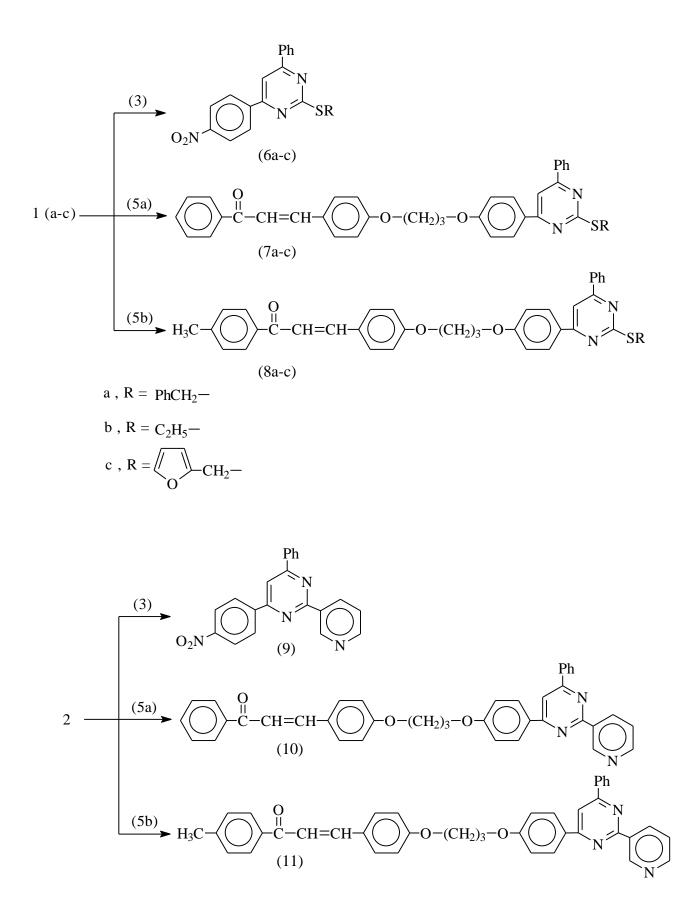








Scheme (1)



Scheme (2)

٤٢

C		Yield (%)	IR v cm ⁻¹			
Comp. No.			C-O	C=C	C <u>····</u> C, C=C Ar, C=N pyrimidine	С=О
ба	92-94	76	-	1659	1528, 1573	-
6b	116-118	80	-	1639	1528, 1570	-
6c	142-144 dec.	78	-	1636	1450, 1508	-
7a	180-182 dec.	80	1114	1630	1456, 1509	1650
7b	126-128	90	1173	1602	1480, 1509	1657
7c	122-124	79	1174	1600	1470, 1509	1653
8a	106-108	85	1114	1596	1456, 1509	1650
8b	175-177	70	1173	1601	1464 , 1570	1660
8c	235-237	82	1115	1601	1508, 1573	1660
9	108-110	75	1108	1595	1448 , 1516	1653
10	176-178	83	1115	1600	1445 , 1572	1661
11	220-222 dec.	87	1115	1601	1465 , 1573	1611

Table (1): The melting points, yields and IR spectral data for compounds (6-11)

RESULTS AND DISCUSSION

The amidine hydrochlorides 1a-c Scheme (1) were prepared as it was stated in the experimental part, their melting points were checked with the published literature⁽¹⁶⁻¹⁸⁾. Compound (2) was prepared from the corresponding nitrile and ethanol using the published procedure⁽¹⁹⁾.

Chalcone 3 (Scheme 1) was characterized by its IR absorption peaks exhibited at 1446, 1516 cm⁻¹ for C=C aromatic ring carbon stretching bands while the C=O and C=C for the α,β -unsaturated carbonyl system absorbed at 1659, 1608 cm⁻¹ respectively. Compound (5a) showed the following IR absorption bands 1474 and 1510 cm⁻¹ related to the aromatic, C=C alkene at 1632 cm⁻¹, C=O at 1686 cm⁻¹. Compound 5a also showed the following absorption bands, 1510, 1572 cm⁻¹ belong to C=C stretching vibration, 1660 cm⁻¹ for C=C stretching of alkene, 1696 cm⁻¹ for C=O stretching vibration of α,β -unsaturated system.

Compound (4) was prepared according to the published procedure⁽²¹⁾. This compound was characterized by the +ve Tollens test and –ve test for halogen using sodium fusion test. While its IR exhibited C-O stretching absorption band at 1115 cm⁻¹, C=O stretching absorption at 1712 cm⁻¹.

Compounds (1a-c) (Scheme 2) were allowed to undergo a condensation reaction with the 4-nitro chalcone compound (3) resulted into the formation of compounds (6a-c). Their IR spectral data (Table 1) showed the C=N, C=C for the aromatic ring between 1528-1573 cm⁻¹, while the C=C for pyrimidine ring absorbed in the range of 1595-1659 cm⁻¹.

Compound (1a-c) underwent equimolar condensation reaction with the dichlacone 5a, 5b resulted into the formation of compounds (7a-c) and (8a-c) respectively.

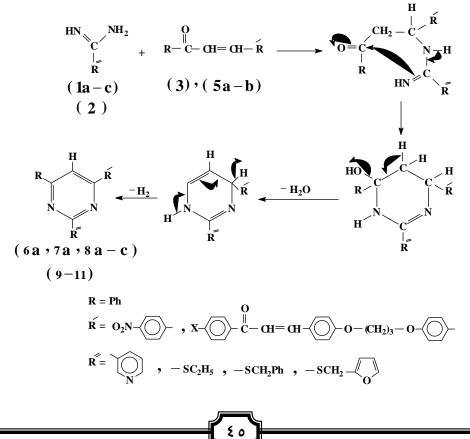
Compounds (7a-c) (Scheme 2), Table 1, characterized by the following absorption bands C-O, C=C aromatic, C=C for both unreacted chalcone moiety and the pyrimidine ring bands. Whole the carbonyl absorption region as indicated in the Table absorbed within the range of $1650-1657 \text{ cm}^{-1}$.

In compounds (8a-c), the same observations were found for the C-O, C=C, C=N of pyrimidine and the aromatic stretching bands together with the unreacted chalcone moiety. The presence of the unreacted α , β -unsaturated system was confirmed from the IR absorption bands for compounds 7 and 8 within the region 1596-1630 cm⁻¹ for C=C and 1650-1660 cm⁻¹ for C=O stretching vibrations. Supporting test was performed using 2,4-dinitrophenyl hydrazine which gives +ve test for both series of compounds 7 and 8 indicating the presence of this group within the structure of the above compounds. Elemental test for sulfur also indicates the presence of this element within the structure of these compounds.

The chalcone compound (3) was also allowed to undergo a condensation reaction with the corresponding amidine (2) revailed into the formation of compound (9) which is also characterized by the IR absorption bands for C-O, C=C, aromatic and C=N pyrimidino, C=C and C=O of the unreacted chalcone moiety as indicated in Table (1).

Compounds 10 and 11 (Scheme 2) were also formed as a result of the condensation of equimolar of the dichalcones (5a,b) with the corresponding amidine hydrochloride (2). These substituted pyrimidines were characterized by the IR absorption groups C-O, C=C of aromatic and C=N pyrimidine, C=C and C=O of the unreacted chalcone moiety as indicated in Table 1.

Mechanism could be illustrated as follow:



REFERENCES

- 1. D. Azarifar and M. Shacbanzadeh, Molecules, (2002) 7 885.
- **2.** Craig M. Comisar and Phillip E. Savage, Green Chem., 2004, 6, 227-231, Dol: 10.1039/b314622g.
- **3.** N. N. Agrawal and P. A. Soni, Indian Journal of Chemistry, (2004) 43B 2700.
- 4. N. R. Reddy and P. P. Reddy, Indian Journal of Chemistry, (2004) 43B 2165.
- 5. R.G. Vaghei, D. Azarifar and B. Malcki, Bull. Korean Chem. Soc., (2004) 25(7) 953.
- 6. A. A. El-Saied, M. A. El-Borai and M. A. Barren, Indian Journal of Chemistry, (2004) 43B 1355.
- 7. R. C. Maurya, A. Pandey and D. Sytradhar, Indian Journal of Chemistry, (2004) 43B 763.
- 8. S. Ferfra, N. H. Ahabchane, B. Garrigues and E. M. Essassi, Indian Journal of Chemistry, (2004) 43B 947.
- **9.** V. Padmavthi, B. J. M. Reddy and D. R. C. V. Subbaiah, New J. Chem., (2004) 28, 1470.
- **10.** V. Padmavathi, K. V. Reddy, M. R. Sarma, R. P. Sumathi and D. Bhaskar, Indian Journal of Chemistry, (2004) 43B 2236.
- 11. A. L. Marzinzik and E. R. Felder, J. Org. Chem., (1998) 63 723.
- 12. A. R. Katritzky, J. Soloducho and S. Belyakov, Arkivok I, (2000) 38.
- **13.** T. A. Naik and K. H. Chikhalia, E. Journal of Chemistry, (2007) 4(1) 60.
- A. S. Tomcufcik, R. G. Wilkinson and R. G. Child, Ger. Pat., 2502490, 1975 (Chem. Abstr., 1975, 83, 179067n); K. Yamaguchi, Y. Sakurai and H. Kurumi, Jap. Pat., 4247016, 1972; (Chem. Abstr., 1972, 78, 97330d); A. Lespagnol, C. Lespagnol, D. Lesieur, J. P. Bonte, Y. Blain and O. Labian, Clin. Ther., 1971, 6, 192.
- 15. D. G. Powers, D. S. Casebier, D. Fokas, W. J. Ryan, J. R. Troth and D. L. Coffen, Tetrahedron, 1998, 54, 4085.
- 16. J. J. Donleary, J. Am. Chem. Soc., (1936) 58 1004.
- 17. J. J. Donleary, J. Am. Chem. Soc., (1936) 58 141.
- **18.** Kofod, Acta Chem. Scand., (1953) 7 1302.
- **19.** R. Sandler and W. Kero, "Organic Functional Group Preparations", Academic Press Inc., London, Ltd., 1972 Vol, III.
- **20.** A. Vogel, "Textbook of Practical Organic Chemistry", 4th ed., Longman, London, 1978.
- 21. (a) B. Love and C. R. Dowson, J. Am. Chem. Soc., (1956) 78 6095.
 (b) A. E. Vanstone, G. K. Mail and K. Lynn, U.S. Patent, (1989) Re.33 109.
- **22.** A. J. Al-Hamdany and A. M. Al-Hamdany, J. Edu. & Sci., (2006) 18, 8 42-50.