# Numerical study of nonlinear Fabry- Perot cavity filled with a selffocusing medium

### H. A. Sultan

Department of Physics, College of Education, University of Basrah, Basrah, Iraq ISSN -1817 -2695

((Accepted 1997))

#### **Abstract:**

In this paper a numerical study of a nonlinear Fabry- Perot cavity filled with a self- elf focusing are solved numerically using finite differences method with iterative approach. The results are in agreement with experimental data available by other workers.

Key words: numerical analysis, Fabry- Perot, self- focusing

#### **1. Introduction:**

The effect of transverse profile of laser beam on a fabry- perot cavity was included by McCall [1], Marburger and Felber [2] and Ballagh etal [3]. Then this subject was studied more generally by Rosanov and Semenov [4] and by Monoly and Gibbs [5]. Recently there are many studies dealing with this problem, for example Weaire etal [6] and Reinisch and Vitrant [7], but

#### 2. Theory:

When a Gaussian laser beam of radius is incident on a Fabry- Perot cavity filled with a nonlinear medium (see figure 1), i.e.

$$n = n_o + n_2 |E|^2 \qquad \dots (1)$$

where  $n_o$  is the linear refractive index,  $n_2$  is the nonlinear one,  $|E|^2$  is the beam intensity which assumed to be a cylindrically symmetric Gaussian beam. For  $n_2 > 0$  we have selffocusing and for  $n_2 < 0$  we have selfdefocusing.

Using Maxwell's equations, one can find:

$$\nabla^2 E(r,z) + k^2 n^2 E(r,z) = 0$$
 ...(2)

where k is the propagation constant.

their studies are dealing with self- focusing in two dimensions which may not hold for three dimensional problem. In this work a numerical study of Fabry-Perot cavity contains a selffocusing three dimensional medium is presented. A computer program was written for the numerical solution algorithm.

If we assume the solution of eq (2) is of the form:

$$\begin{split} E(r,z) &= E_f(r,z) \exp(ikz) + E_b(r,z) \exp\left(-ikz\right) \\ \dots (3) \end{split}$$

where  $E_{f}$ ,  $E_{b}$  are the forward and backward waves in the cavity respectively (see figure 1).

Then for slowly varying fields, it can be shown that:

$$\nabla_T^2 E_f + 2ik \frac{E_f}{\partial z} + \frac{n_2}{n_0} k^2 (|E_f|^2 + |E_b|^2) E_f = 0 \quad \dots (4)$$

$$\nabla_T^2 E_b - 2ik \frac{E_f}{\partial z} + \frac{n_2}{n_0} k^2 (|E_f|^2 + |E_b|^2) E_b = 0 \qquad \dots (5)$$

where  $\nabla_T^2 = \frac{1}{r} \frac{\partial}{\partial r} + \frac{\partial^2}{\partial r^2}$ 

with the boundary conditions:

$$E_f(r,0) = (1-R)E_{in}(r) + RE_b(r,0)$$

$$E_b(r,L) = Rexp(ikLE_f(r))$$

where R is the reflectivity of the mirrors.

The quantity kL is the linear phase shift in the cavity which assumed to be equal  $2n\pi$ , where *n* is an integer, and

$$E_{in}(r) = E_0 \exp\left(-\frac{r^2}{\rho^2}\right) \quad \text{where}$$

 $\rho$  is the incident beam radius.

The treatment becomes simple with dimensionless quantities, so it is convincement to introduce the following definitions:

$$F = \frac{1}{ka} \left(\frac{n_2}{n_0}\right) E_f \qquad \dots (6a)$$

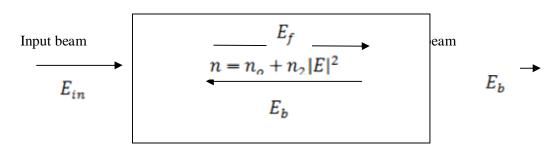
$$B = \frac{1}{ka} \left(\frac{n_0}{n_0}\right) E_b \qquad \dots (6b)$$
$$Z = \frac{1}{ka^2} Z \qquad \dots (6c)$$
$$r^* = \frac{r}{\rho} \qquad \dots (6d)$$

n

Substituting these definitions into eqs. (4,5) gives:

$$\nabla_T^2 F + i \frac{\partial F}{\partial z} + (|F|^2 + |B|^2)F = 0 \quad ...(7)$$

$$\nabla_T^2 B - i \frac{\partial B}{\partial z} + (|F|^2 + |B|^2)B = 0 \quad \dots (8)$$



Fig(1) A nonlinear Fabry-Perot cavity

### 3. Results and discussion:

The coupled equations (7) and (8) are solved numerically using finite differences method involve iterative approach. A computer program for this method has been written to serve the solution. The numerical solution is applied for the following experimental data, which are used by Firth etal [8], and Abraham etal [9]. They use a cw laser with wavelength 5.5  $\mu$ m has a Gaussian beam of diameter 200  $\mu$ m incident on Fabry- Perot cavity of length 200  $\mu$ m contains a nonlinear medium (INSb) where its refractive indices are  $n_o=4$  and  $n_2 = 10^{-5} cm^2/W$ . The surfaces of the cavity are used as mirrors of reflectivity 90%. Figure (2) shows the transmitted power versus the input power. It is seen that there is an optical bistability region switching up to  $25 \ mW$  input power. The profile of the transmitted beam at switch up point and the input beam are shown in figure (3). It is seen that profile at the switch up point exhibits dramatic changes. These results are in agreement with experimental results of [8,9]. The solution is repeated for different input beam radius  $\rho$ , it is found that the optical bistability loop is expanded as  $\rho$  decrease, and the switch up and switch down point are enhance when is decrease, these results are in agreement with those of [7].

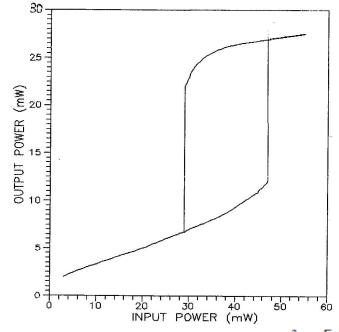


Fig (2) The transmitted power versus the input one  $\lambda = 5.5 \,\mu m$ ,

$$\rho = 200 \,\mu m \, L = 200 \,\mu m \, n_2 = 10^{-5} cm^2 / W$$

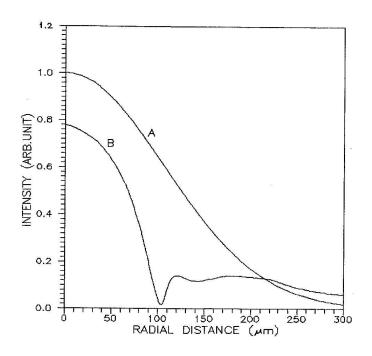


Fig (3) The normalized intensity profile : A)at the input, B) the transmitted at the switch up point.

#### 4. References:

 S. L. McCall, Phys. Rev. A,9, 1515 (1974).
 I. H. Marbarger and F. S. Felber, Phys. Rev. A, 17, 335 (1978).

3. R. G. Ballagh, J. Cooper, M. Hamilton, W. J. Sandle and D. Warrigton, Opt. Comm., 27, 143 (1982).

4. N. Rosanov, V. Semenov, Opt. Comm., 38, 435 (1981).
5. J. Monoly and H. M. Gibbs, Phys. Rev. Lett, 48, 1607 (1982).

6. D. Weaire, J. Kermode and V. M. Dwyer, Opt. Comm. 55, 223 (1985).7. R. Reinisch and G. Vitrant, J. Appl. Phys., 67, 6671 (1990).

8. W. J. Firth, C. T. Seaton, E. M. Wright and D. Smith, J. Appl. Phys. B28, 131 (1982).

9. E. Abraham, C. T. Seaton and smith, Science Am., 248, 85 (1983).

# دراسة عددية لتجويف فابرى - بيرو مملوء بوسط للتبؤر الذاتي

حسن عبدالله سلطان

قسم الفيزياء/ كلية التربية/ جامعة البصرة

البصرة/ العراق

الملخص:

هذا البحث دراسة عددية لتجويف فابري- بيرو لاخطي مملوء بوسط للتبؤر الذاتي. تم حل معادلات التبؤر الذاتي باستخدام طريقة الفروقات المنتهية ذات التقارب المتتالي. النتائج المحصلة من الحل متوافقة مع النتائج العملية المتوفرة لباحثين أخرين.