## Employment of Some Organic Dyes as Chemical Converters in Construction and Testing Of a Basin Type Solar Still

Neshwan O. Tapabasi\* Abdul-jabaar N. Khalife\*\* \*Department of chemistry, College of Science - University of Kirkuk \*\* College of engineering- University of Al-Nahrain

Received: 21/3/2010, Accepted: 5/10/2010

#### <u>Abstract</u>

The performance of a basin type solar still, with removable cover, was tested using organic dyes as liquid thermal converters contained in sealed glass tubes. The choice of the optimum mixture was based on a study of the influence of concentration of individual components on thermal performance of every mixture. A comparison, in terms of yield per day, was made of performance of this new still with a similar still, the basin of which had been painted black with ordinary black paint. The new still showed better output.

#### **Introduction**

The use of chemicals in enhancing performance of basin type solar still has been the subject of research of number of workers (Garg et al., 1979; Rajvanshi, 1981 and Sodha et al., 1980).In general the work involved dissolving a certain amount of organic dyes in the water to be subjected to distillation (Rajvanshi, 1981). Choice of materials was based on their thermal performance and the absence of toxicity (Bouker et al., 2001; Samee et al., 2007; Kim et al., 2007 and Velmururgan et al., 2008). In one case (Al- Abbasi et al., 1992) a gaseous converter was employed. The converter was sealed in glass tubes. In the present work, the toxicity criteria were overcame by sealing the converter solution into glass tubes. The still we tested had a removable cover so as to facilitate changing of the converter tubes and/ or cleaning the still.

#### **Experimental**

#### Test of the thermal performance of the converter:

Eight tubes were used in this still where seven of them containing 85 mL each of the selected mixtures of aqueous dye solutions, the eighth one, containing distilled water were used as blank. The tubes were placed on a stainless steel frame inclined at an angle of 40 °C to the horizontal and left

facing south. Daily temperatures changes were monitored by means of cupper – Constantine thermocouples, fixed to the middle of the tubes through holes in the stoppers, connected to a Comark type multi- channel thermometer. Spectrum of the individual and mixed organic dyes was held using Uv-visible spectrophotometer.

#### **Construction of the solar still**

The still used was of internal basin area measured  $104 \ge 60.5$  cm while the dimensions of the tubes were 80 cm long and 4 cm internal diameter. The eight tubes were held on suitable supporters parallel to the basin of the still as shown in figure (1).

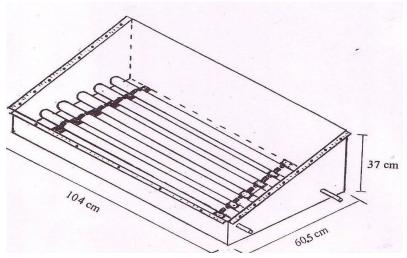


Fig. (1): Schematic diagram of the solar still.

The tubes were arranged longwise at the depth of 5 cm below the water level. The bottom and the sides of the basin were well insulated by a single layer of, rock wool, 5 cm thick. The insulated aluminum basin was placed inside an outer, aluminum basin with insulator in between. The whole still was covered with a removable aluminum frame, holding 0.4 cm thick glass pane, inclined at an angle of 20 to the horizontal. The condensed water was collected by means of an aluminum channel situated beneath the lower edge of the glass cover. This channel ends into a (1 cm) bore cupper tube connected to rubber tubing whereby the distillate is collected into an external vessel. The volume of water collected, which was daily, measured by a graduated cylinder. The vapor leakage was overcome by sealing the joints and openings with silicon rubber. The slopping side of the still was facing south throughout the experimental period. The temperature readings were measured by a Comark type digital thermometer through upper – Constantine thermocouples fitted to bottom, side, water level, and both sides of the glass pane. The global solar radiation, incident on the glass surface of the still, was automatically recorded hourly, using a data acquisition system.

## **Results and Discussion**

ĩ

Choice of the converters was based, in general, on the idea that substance absorbing visible radiation over special regions of the solar spectrum (Hautala et al., 1977; Abdul- Gahni et al.,1986 and Abdul- Gahni, et al.,1987). There is presently no substance that absorbs overall the solar spectrum region. In this work we employed mixed solutions of absorbers whose collective spectra more or less cover the solar radiation spectrum. The thermal performance of each mixture was tested and choice was made of the mixture with the best temperature output. Accordingly various concentration of each mixture of  $(M_1-M_7)$  was subjected to sunlight and the optimum concentration thereof is shown in Table (1).

	Concentration * 10 <sup>-5</sup> M								Concentration * 1M			
Mix.	Erichrome Black T	Rhodamine B	Methylene blue	Congo red	Malachite green	Crystal violet	Safranine O	NiCl <sub>2</sub>	CoCl <sub>2</sub>	Cu(NO <sub>3</sub> ) <sub>2</sub>		
M1	DIACK I	5	biue	4.5	5.0	5.0						
M2	4.5	2.0				5.0						
M3		2.0	4.5		5.0							
M4					5.0	5.0	4.5					
M5		2.0	3.5	4.5								
M6		2.0	4.0				5.0					
M7								0.1	0.2	0.2		
í	•	•	•			•	•					

 Table (1): Concentration of each individual dve in mixtures (1-7)

Fig. (2) shows visible spectra of the tested mixtures. They all show a maximum absorption at region 500-700 nm matching to a great extent with the solar spectrum.

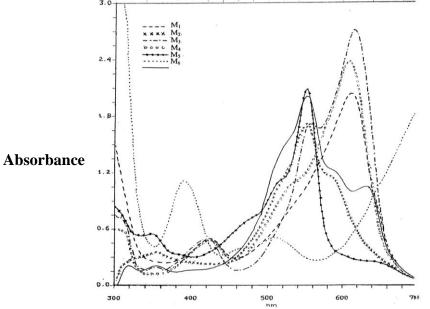


Fig. (2): Absorption spectra of individual dyes (M1-M7).

Fig. (3) on turn illustrates the thermal performance of the mixtures compared with water. Photofading of organic dyes which were earlier reported for similar situation (Savarino et al., 1989) showed its action in our case. In all these cases long term exposure of the mixtures to sunlight led to photofading of all organic dye mixtures ( $M_1$ ,  $M_2$ ,  $M_6$ ), however their thermal performance did not decline sharply. Mixture ( $M_5$ ) which was reported earlier (Abdul- Gahni et al., 1986) to be photostable lost its capability and deemed to be enviable, at least in our present work. Mixtures in term ( $M_3$ ,  $M_4$ ) with organic dyes showed a moderate thermal performance with high resistance to deterioration. This situation makes us believe that in mixtures ( $M_3\& M_4$ )interdye side reaction among components is absent. It is possible those products resulting from interdye reactions are not heat producing (Aydin et al., 2009).

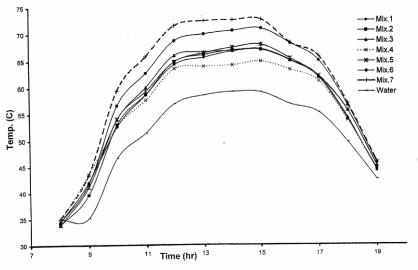


Fig. (3): Thermal performance plots of M1-M7.

This is tantamount to a slowing down of heat producing reactions or reduction in the heat forming reaction (Porter et al., 1970; Garg et al., 1979; Desai et al., 1954). However, in case of inorganic mixture ( $M_7$ ) all the solar insulation absorbed is utilized in heat producing reversible photochemical reaction which is direct reaction. This result confirmed our previous results in which a combination of inorganic mixture was utilized, successfully, as a chemical converter in a parabolic solar concentrator (Naoum et al., 1992).

Optimization of the individual component concentration was performed on mixtures ( $M_3$ ,  $M_4$ ,  $M_7$ ) in order to determine which component concentration plays decisive role in enhancing thermal performance, in addition to increase the chances of attaining the best temperature results. Table (2) gives the composition of the selected mixtures.

	Conc. * 10 <sup>-5</sup> M				Conc. * 10 <sup>-5</sup> M				Conc. * 1 M		
Mix. 3	Rhodamine B	<u>Methylene</u> blue	Malachite green	Mix. 4	Malachite green	Crystal violet	<u>Safranine</u> O	Mix. 7	NiCl <sub>2</sub>	CoCl <sub>2</sub>	Cu(NO <sub>3</sub> ) <sub>2</sub>
a	2.0	2.0	5.0	a	5.0	5.0	2.5	a	0.2	0.3	0.3
b	2.0	4.0	2.5	b	2.5	5.0	2.5	b	0.2	0.2	0.3
с	2.0	4.0	5.0	с	5.0	2.5	2.5	с	0.2	0.3	0.2
d	4.0	2.5	2.5	d	5.0	5.0	4.5	đ	0.3	0.2	0.2
e	4.0	2.0	5.0	e	2.5	5.0	4.5	e	0.3	0.3	0.2
f	4.0	4.0	5.0	f	5.0	2.5	4.5	f	0.3	0.2	0.3
g	4.0	4.0	2.5	g	2.5	2.5	4.5	d	0.2	0.2	0.2

Table (2): Concentration	of each individual	dye in mixtures	<b>(3, 4, 7)</b>
--------------------------	--------------------	-----------------	------------------

Figs. (4a-4c) display the thermal performance of the optimum mixtures  $(M_{3g}, M_{4f}, and M_{7g})$ .

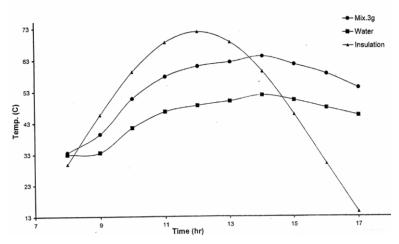


Fig. (4a):Thermal performance plots of optimum mixture M3g.

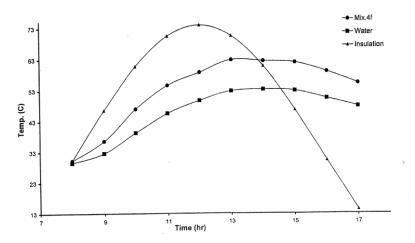


Fig. (4b): Thermal performance plots of optimum mixture M4f.

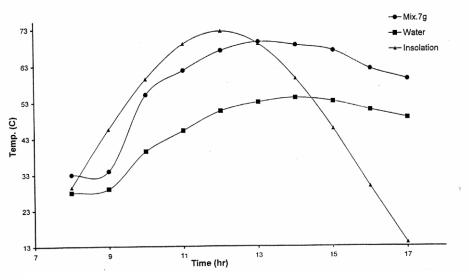


Fig. (4c): Thermal performance plots of optimum mixture M7g.

The optimum mixture finally attained was then employed in the final test of actual performance of the still. In this final run the basin contained twenty liters of tap water, whilst each of the five tubes contained (400 mL) (i.e. a total of two liters of the converter solution was used). Figures (5-7) show a comparison of the productivity of two stills one painted the other unpainted both containing identical tubes with same mixture. In the painted still, rays that reach the bottom of the basin are reflected at the basin surface mostly towards, with chances of being absorbed by the liquid converter above them in the case of the painted still. However, efficiency of the absorption process by the paint may not be very high. Rays that are scattered by the paint in all directions with lesser chance of arriving may be absorbed by the paint in all directions with lesser chance of arriving may be

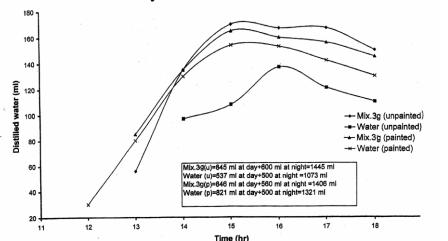


Fig. (5): Comparison of the productivity between painted and unpainted solar stills using chemical converters of M3g.

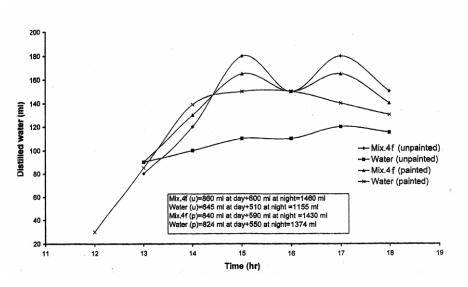


Fig. (6): Comparison of the productivity between painted and unpainted solar stills using chemical converters of M4f.

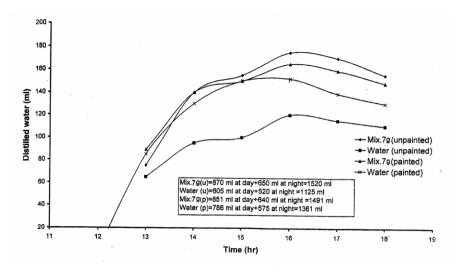


Fig. (7): Comparison of the productivity between painted and unpainted solar stills using chemical converters of M7g.

The productivity in using of photochemical conversion which has previously been observed to be even better than international standard selected surfaces. The paint may also have unacceptable health hazards in addition to the possibility of reaction with elements, which causes hardness of the water in addition to difficulty of cleaning the painted surfaces. The enclosed converter solution, on the other hand, does not come into contact with the tap water inside the basin and therefore there is no possibility of toxicity contamination of the distilled any or water.

#### **Conclusion**

The unpainted basin using chemical converters showed better productivity than that of a black painted similar still with and without using chemical converters.

## <u>Acknowledgment</u>

The authors wish to thank Mrs. S. M. Saeed and Mr. A. D. Salmanb for their useful aids throughout the course of the research.

## **References**

- Abdul- Gahni, A. J., Al- Abbasi, M. A. and Ziada, B. A., (1986): The Use of Composite Dyes System in Solar Energy Applications, J. Solar Energy Research., vol.4, No.1, pp.31-49.
- Abdul- Gahni, A. J. Al- Abbasi, M. A., Mohammad, I.G., Ziada, B. A. and Razooki,S.H., (1987): A Study of Photothermal Conversion for Solution of Dye Mixtures, J.Solar Energy Research, vol.5, No.1, pp.27-37.
- Al- Abbasi, M. A.; Al- Karagghouli, A.A. and Minasian, N., (1992): Photochemically Assisted Solar Desalination Of Saline Water., Desalination, vol.86, pp. 317- 324.
- Aydın, B. M.; Acar, M.; Arık, M. and Onganer, Y., (2009): The Fluorescence Resonance Energy Transfer between Dye Compounds In Micellar Media. Dyes and Pigments, vol.81, No.2, pp.156-160.
- Bangert, R., Aichele, W., Schollmeyer, E., Weimann, B., and Hartinger, H., (1977): Photooxidation Von Malachite Grunun Kristall Violet., Mellianol Textilber., vol.58, pp.399-405.
- Bouker, M.,Harmim, A., (2001): Effect Of Climatic Conditions On The Performance Of A Simple Basin Solar Still: a Comparative Study., Desalination, vol. 137, pp. 15-22.
- Desai, S. M. and Vaidya, B. K., (1954): Action Of Light On Some Organic Colouring Matters., J. Indian Chem. Soc. vol.31, pp. 261-267.
- Evans, N.A., (1973): The Effect of Wavelength on the Fading of Rhodamine B., Textile Research Journal, vol.43, No.12, pp. 697-700.
- Garg, H.P. and Mann, H.S., (1976): Effect Of Climatic, Operational And Design Parameters On The Year Round Performance Of Single Sloped And Double-Sloped Solar Still Under Indian Arid Zone Conditions., Solar Energy, vol.18, No.2, pp. 159-163.

- Hautala, R. R. and Sweet, E., (1977): The Use of Functional Polymers as Photosensitizers in an Energy Storage System Reaction, Solar Energy, vol. 19, No.5, pp. 503-508.
- Kim, S. D. and Park, E. J., (2001): Relation between Chemical Structure of Yellow Disperse Dyes and Their Lightfastness., The Korean Fiber Society, vol.2, No.3, pp.159-163.
- Kim, D.H., Jeniks, B.M., Rusmery, T.R., Yore, M.W., Kim, J.K., (2007): Simulation and model validation of a horizontal shallow basin solar concentrator., Solar Energy, vol.81, No.4, pp.463-475.
- Naoum, O. F., Tapabasi, N.O., and Al- Abbasi, M. A., (Jun 22-26, 1992): Design and Test of Three Co-Axial Tubes Liquid Solar Collector During Summer Season., Proc. of Int. Renewable Energy Conference, Amman, Jordan, pp. 153- 160.
- Porter, J.J. and Spears, S. B., (1970): Photodecomposition of C.I. basic green 4, Textile. Chemist and Coloris, vol.2, pp.191-195.
- Rajvanshi, A. K., (1981): Effect of Various Dyes on Solar Distillation., Solar Energy, vol.27, No.1, pp. 51- 65.
- Samee, M.A., Mirza, U.K., Majeed, T., Ahmed, N., (2007): Design and performance of a simple single basin solar still., Renewable and Sustainable Energy Reviews, vol.11, No.3, pp.543-549.
- Savarino, P; Viscardi, G.; Carpignano, R.; Alberti, E. B. G. and Loi, A., (1989): Technical Properties And Photofading Of Disperse Heterocyclic Azo Dyes, Dyes and Pigments, vol. 10, No.4, pp. 269-283.
- Sodha, M. S.; Nayak, J. K.; Tiwari, G. N. and Kumar, K., (1980): Double Basin Solar Still, Energy Conversion and Management, vol. 20, pp. 23-32.
- Sokolowska-Gajda, J., (1994): The Photofading of Some Aminoazobenzene Dyes on Polyester., Dyes and Pigments, vol.26, No.1, pp. 61-69.
- Velmururgan, V., Gopalakrishnan, Raghu, R., Srithar, K., (2008): Single Basin Solar Still with Fin for Enhancing Productivity, Energy Conversion and Management, vol.49, No.10, pp. 2602-2608.

# استخدام بعض الصبغات العضوية كمحولات كيميائية في تصميم وتشغيل مقطر شمسي حوضي

نشوان عمر تبة باشي\* محمود علوان العباسي عبدالجبار نعمة خليفة \*\* \*قسم الكيمياء/ كلية العلوم \_ جامعة كركوك \*\*كلية الهندسة \_ جامعة النهرين تاريخ الاستلام: ٢٠١٠/٣/٢١، تاريخ القبول:٥/١٠/٥

#### الخلاصة

تم تصنيع مقطر شمسي حوضي ذات غطاء متحرك و تم اختبار اداءه باستخدام محولات كيميائية سائلة موضوعة في انابيب زجاجية مغلقة مثبته في قاعدة المقطر الشمسي. اعتمد عملية اختيار المزيج الامثل الصبغات على دراسة تأثير تراكيز مكونات كل مزيج على ادائها. تم مقارنة اداء المقطر المصنع، بصيغة المنتوجية اليومية للماء المقطر، مع مثيلتها المطلي قاعدتها بصبغة سوداء عادية ، حيث تم تسجيل اداء افضل المقطر الشمسي الذي استخدم فيه الصبغات العضوية.