High Performance Liquid Chromatographic Method for Determination of Tadalafil in Tablets and Wastewater

Nief Rahman Ahmed

Department of Environmental Technology, College of Environmental University of Mosul, Mosul-Iraq Correspondence: niefpharma@yahoo.com

Received	<u>Accepted</u>
21.5.2012	7.10.2012

ABSTRACT

Objective: A reverse phase high performance liquid chromatographic method (RP-HPLC) has been developed for the determination of tadalafil in the pharmaceutical formulations and environmental wastewater samples.

Method: Different analytical columns with various stationary phases were tested. Good separation was achieved using supelcoC18 column (25cm x 4.6 mm. 5 μ m). The mobile phase (methanol: water: Triethylamine), pH adjusted to 4.0 with dilute phosphoric acid was pumped at a flow rate of 1.3 ml/min in the ratio of 60:38:2 and the peaks were detected at 220 nm.

Results: Linearity was obtained in the concentration range of 0.0 4-0.28 mg/ml .The RSD was found to be less than 1% indicating the method is precise and the recovery was $100\pm1.25\%$ indicating the method is accurate

Conclusion: The proposed HPLC method may be used for determining tadalafil in pure drug samples , pharmaceutical dosage forms and environmental wastewater samples.

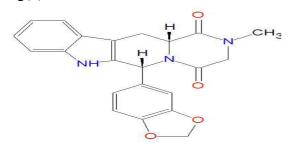
الخلاصة

الهدف : تم اختبار طريقة كروماتو غرافيا السائل ذات الأداء العالي لتقدير عقار التدالافيل في حالته النقية وفي بعض مستحضراته الصيدلانية(الحبوب)وفي نماذج من المياه الصناعية المطروحة طريقة العمل : تم اختبار عدة أعمدة ووجد بان أفضل عملية فصل هي باستخدام عمود س18 (25سم×4.6 .5 مايكرومتر) وقد تم استخدام الطور المتحرك المتكون من(الميثانول- الماء ثلاثي اثيل امين)وبنسبة (60-38-2) وتم تثييت ألداله الحامضية على 4 باستخدام حامض الفسفوريك المخفف وبسرعة جريان 1.3 مل\دقيقة وتم القياس عند الطول الموجي 220 نانومتر القياس عند الطول الموجي 0.00 نادوما ملغم/مل ووجد إن الانحراف القياسي النسبي للطريقة اقل من1% مما

الصحي. المس في المعيون 40.0-0.20 المعلم من ووجد إن الإنطراف المياسي المعبي تصريف الن الرار منه. يدل على ان الطريقة ذات توافق جيد

يك على المسوية علم الحرية . الاستنتاج: تم استخدام ألطريقه لتقدير التدالافيل بشكله النقي وفي مستحضر الحبوب وفي المياه الصناعية . المطروحة. adalafil is a potent and selective phosphodiesterase-5 (PDE-5) inhibitor a secondary messenger for the smooth muscle relaxing effect of nitric oxide which plays an important role in the vasodilation of erectile tissues.¹

Tadalafil chemically know as; Hydro-2methyl-6-[3,4-(methylene dioxy) phenyl] pyrozino-[1',2':1,6] pyrido[3,4-b] indole-1,4-dione. Populary known as Cialis and having the following structural formula, Fig(1).



C₂₂H₁₉N₃O₄= 389.409 Fig(1):Chemical structure of tadalafil.

Extensive literature survey revealed that the determination of the drug in pure and dosage forms are not officially pharmacopoeia in anv therefor, require much more investigation. There are several methods for determination of tadalafil $HPLC^{2-5}$, such as HPLC-EIMS⁶. $HPTLC^7$, capillary electrophoresis⁸, spectrophotometry^{9,10}, densitometry¹¹, by electro spray tandem mass $(\text{ESI-MS-MS})^{12}$, spectrometry uvspectrophotometry¹³, atomic emission and atomic absorption spectrometry¹⁴. performance High liauid chromatography (HPLC) can be used for determination of drugs and for purposes of control throughout the entire manufacturing process of drugs. as well as quality control of the finished product. It has the advantages of being sensitive, selective, rapid, accurate and reproducible. The present paper reports the development of a new high performance liquid chromatographic (HPLC) method for determination of tadalafil in pharmaceutical preparations and environmental wastewater samples

Experimental

Apparatus

Chromatographic system consisted of an Shimadzu HPLC model LC-20AT with UV detector model SPD-20A,pump LC-20 AT ,degasser model DGU -20A and C_{18} supelco column (25cm×4.6mm),5 µm particle size .

Reagents

All chemicals used were of analytical or pharmaceutical grade, HPLC grade methanol was used throughout . and tadalafil standard material was provided from the state company for pharmaceutical industries (NDI) Mosul-Iraq.

Preparation of standard solutions: A standard stock solution of tadalafil (0.4 mg/ml) was prepared in methanol, Working standard solutions in a range of (0.04-0.28 mg/ml) were prepared by dilution from this stock solution.

Preparation of mobile phase: The mobile phase was prepared by mixing methanol, water, triethylamine in the ratio of 60: 38: 2 %v/v/v, pH adjusted to 4.0 with dilute phosphoric acid

HPLC method for determining tadalafil

А series of standard solution containing 0.04-0.28 mg/ml of tadalafil sample solution and the of pharmaceutical preparations and water samples were applied respectively. 20µl aliquot of each solution was injected on to the column in a duplicate and the chromatograms were recorded. Calibration graph was constructed by plotting the mean peak area versus concentration of tadalafil. The

concentration of the unknown was read from the calibration graph or calculated from the regression equation derived from the concentration and peak area data.

Procedure for pharmaceutical preparations(tablets)

To minimize a possible variation in the composition of the tablet, the mixed content of 20 tablets were weighed and grounded, then the powder equivalent to 100mg of tadalafil into 250ml volumetric flask. Added about 100ml methanol and mixed well for 30 minute to increase the solubility, Filtered and completed to the volume with methanol to get 0.4mg/ml, made further dilution. Then determination of tadalafil as described under HPLC method for determining tadalafil.

Procedure for industrial wastewater samples

То demonstrate the practical applicability of the proposed method, real industrial wastewater samples the from state company for pharmaceutical industries (NDI) Mosul-Iraq. were analyzed by spiked with the concentrations range 120-240 µg/ml of tadalafil and determination of tadalafil as described under HPLC method for determining tadalafil.

Results and discussion

The development of the HPLC method for the determination of drugs has received considerable attention in recent years because of its importance in routine quality control analysis. The aim of this study was to develop a HPLC method rapid for the determination of tadalafil in pure form ,its pharmaceutical formulations ,and environmental wastewater samples using the most commonly employed C_{18} column with UV detection. Different three analytical columns with various stationary phases were tested [C18 (octadecyl silane chemically bonded to porous silica,C8 (octvl silane chemically bonded to totally porous micro silica particles) and L11(phenyl groups chemically b0nded to porous silica particles)]. Good separation was achieved using a supelco RPC18 column. The latter was finally used for analysis. A HPLC method was proposed as a suitable method for the determination of tadalafil. The chromatographic conditions were adjusted in order to provide a good performance of the assay. The method involved a mobile phase consisting of methanol: water: triethylamine (60:38:2 v/v/v) adjust pH to 4 by phosphoric acid accomplished at 220 nm. The retention time was 3.6 min at a flow-rate of 1.3 ml /min and the injection volume was 20 µl. . The mobile phase was chosen after several trials with other solvent combinations. Mobile phase selection peak was based on parameters (symmetry, tailing), run time, ease of preparation and cost. Figures 2 shows a typical chromatogram obtained from the analysis of a standard of tadalafil using the proposed method.

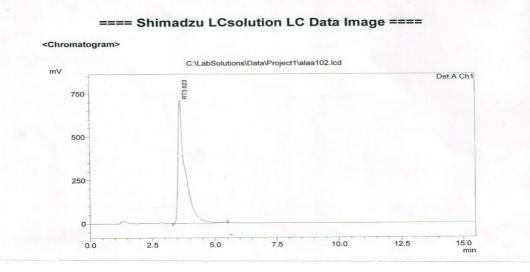


Figure 2. Typical chromatogram (tadafil 0.16mg/ml)

As shown in this figure, tadalafil was eluted forming symmetrical peak and well separated from the solvent front. Observed retention time (3.6min) allowed a rapid determination of the drug. System suitability parameters calculated under the optimized experimental conditions were capacity symmetry factor (tailing factor 1.05 and column efficiency (Theoretical plates) (n) =7650 plates/m. Table[1].

Linearity

To determine the linearity of the HPLC method, standard solutions of tadalafil were prepared. The linear ranges were found to be 0.04-0.28 mg /ml concentration, figure (3). The regression equation and correlation coefficient (r) obtained by least square

regression method were y=966693x-285 (y: peak area, x: concentration) and 0.999, respectively. The regression equation calculated from calibration curves given with the standard deviations of slope (Sb) and intercept (Sa) on the ordinate are given in Table 1. The linearity of the calibration graph and conformity of HPLC value to Beer's Law were proven by the high correlation coefficient (r^2) for the regression equations indicating excellent linearity. The limit of detection (LOD) and limit of quantitation (LOQ) were calculated¹⁵ using the standard deviation of the intercepts(σ) and the mean slope (s) of the calibration curves. LOD= $3.3\sigma/s$ and it was 0.04 μ g/ml. and LOQ=10 σ /s and it was 0.12µg/ml.

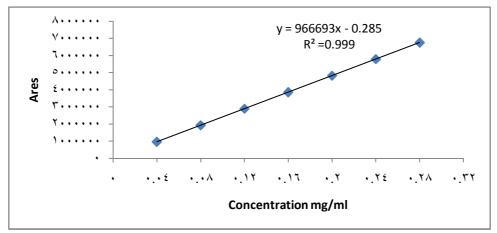


Figure 3. Calibration curve for tadalafil.

Table T. HPLC conditions			
Column	Supelco C ₁₈ (25cm×4.6mm),5 μ m		
Detector	220nm		
Mobile phase	Methanol: Water: Tri ethylamine		
Retention time	3.6min		
Flow rate	1.3ml/min		
Temperature	Ambient		
Injection volume	20 µl		
Tailing factor	1.05		
Theoretical plate	7650 plates/m		
number (n)			
Slope (sb)	966693		
Intercept (sa)	-0.285		
Correlation	0.999		
$coefficient(r^2)$			
Beer s law limit	0.04-0.28		
mg/ml			
RSD%	0.58		
Accuracy(%recovery)	100±1.25		
LOD µg/ml	0.04		
LOQ µg/ml	0.12		

Table 1. HPLC conditions

Accuracy and precision

Repeatability is given as inter- and intra-day precision and accuracy evaluated by analyzing three different concentrations of tadalafil. Accuracy of the method was

checked for six days at three concentration levels at 0.08, 016 and 0.24 mg/ ml in six replicates. The results are given in Table 2. The precision of the HPLC method was demonstrated by the relative standard derivation (RSD %) of lower than 1% for intra-day and inter-day. Recovery experiments were performed via standard-addition technique. To fixed and known amount of drug in the preanalyzed tablet extracts, pure tadalafil (standard) was added at three levels and the total amount was found by the proposed method. The experiment at each level was repeated six times. The percent recoveries obtained are given in Table 3. Indicating the method is precise.

Table 2. Inter- and intra-day precision for tadalafil assay by the proposed HPLC method

Concentration of tadalafil	Observed concentration of tadalafil [*]			
mg/ml	Intra – day		Inter- day	
	Mean(n=6)	RSD%	Mean (n=6)	RSD%
0.08	0.079	0.48	0.081	0.15
0.16	0.163	0.75	. 0.161	0.52
0.24	0.244	0.91	0.242	0.95

*Mean of six determinations

Amount added (mg)	Amount found(mg)*	% Recovery		
0.08	0.081	101.25		
0.16	0.158	98.75		
0.24	0.242	100.83		
Mean value		100±1.25		

Table 3. % Recovery of tadalafil assay by the proposed HPLC method

*Mean of six determinations

The proposed method was compared with other HPLC methods and found to be superior ,(Table 4).

Parameters	Method 1	Method 2	Method 3	Method 4
-				
Ref	2	4	5	Proposed
Detector	260 nm	290 nm	280 nm	220 nm
Column	C18	C18	C18	C18
Linear range	70-130	0.01-2	0.01-8	40 - 280
µg/ml				
Mobile phase	Acetonitrile	Acetonitrile	Acetonitrile-	Methanol: Water: Tri-
	-Phosphate	-Phosphate	Acetate	ethylamine(pH4)
	buffer (pH7)	buffer (pH7)	buffer(pH2.6)	60:38:2
	60:40	35:65	35:65	
Retention time	2.88 min	15 min	18 min	3.6 min
RSD%	< 2	< 10.7		< 1
Application	Tablet	Rat plasma	Human serum	Tablets and wastewater

 Table 4. Comparison of the existing HPLC methods with the proposed method

Analytical application

The proposed method was successfully applied to the assay of tadalafil in tablets and wastewater samples. No interfering peaks were found in the chromatogram, indicating that the excipients did not interfere with the estimation of the drug by the proposed HPLC method. The results obtained are presented in table [5], which reveals that there is close agreement between the results obtained by the proposed method and the label claim for the determination of tadalafil in pharmaceutical formulations and the results for wastewater samples table[6] show that good agreement between results and known values indicated the successful applicability of the proposed method for determination of tadalafil in environmental wastewater samples. And the recovery values obtained were closed to 100%.

Pharmaceutical formulations	Label amount (mg)	Found by proposed method *mg	Recovery%
Tablets	20mg/tab	19.96	99.8
[Tadananine(NDI)]	10mg/tab	10.02	100.2

^{*}Mean value of ten determinations

 Table 6. Determination of tadalafil in wastewater samples

Wastewater samples	Added µg/ml	Found* µg/ml	Recovery %(n=10)
Industrial wastewater	80	80.8	101
	160 240	159.2 243	99.5 101.25
	240	243	101.23

* Mean value of ten determinations

Conclusion

This paper describes a reversed-phase HPLC method for determination of tadalafil in pure forms, pharmaceutical preparations and wastewater samples. The validation studies show good recoveries, precision and accuracy.. In summary, the reported method can be used for the routine quality control analysis of the investigated drug in pharmaceutical preparations and environmental wastewater samples.

Acknowledgments

The author wishes to express gratitude to his former company[the state company of drug industries and medical appliance (NDI) Nineveh – Iraq for providing gift samples of tadalafil standard material and tablets.

References

1. Sean C, Swetman; Martindale; The complete Drug References, 35thed, Pharmaceutical press London, 2007, p.1990.

2. Reyddy B, Amarnadh K, Reddy. M: Validation and stability indicating RP-HPLC method for the determination of tadalafil in pharmaceutical formulations. Rese pharmac biotech 2010;2(1):1-6.

3. Hassan H, Ali I. Determination of tadalafil in pharmaceutical preparation

by HPLC using mono lithic silica column. Talanta 2005,65(1),276-280.

4. Ling Ch, His Ch. Determination of tadalafil in small volumes of plasma by HPLC with UV detection; J Chrom 2005;822:278-284.

5. Khabbaz L, Daoud R. A sensitive and simple HPLC method for quantification of tadalafilin human serum. J App Res 2006;6(1):170-175.

6. Zhu XX, aiao S, Chen B, et al Simultaneous determination of sildenafil, vardenafil and tadalafil as forbidden components in natural dietary supplements for male sexual potency by HPLC electro spray ionization mass spectrometry ;Journal of Chromatogr A. 2005:1066:89-95.

7. Satish A, Natvarlal j. HPTLC method for determination of tadalafil in tablet dosage form, Am J Pharm Tech Res 2011;1(3):138-146

8. Ali I, Enein H. Validated method for tadalafil analysis in pharmaceutical preparations by capillary electrophoresis; Chromatographia, 2004; 60:187-191.

9. Mesalin J, Babu C, Kumar K, Mani, T. Validated extractive spectrophotometeric estimation of tadalafil in tablet dosage form. J Chem 2009;6(3):611-614.

10. Anandakumar K, Varadharajan K, Subathrai R, Siavn G. Estimation of tadalafil in bulk and formulation by UV-visible spectrophotometry. Asian J Res Chem. 2010,3,54-58.

11. Berniati H, Endang S, Dwi S, Farina W, Gunawan I. Densitometric determination of tadalafil citrate in tablets: Validation of the method. J Liquid Chromat related Tech 2006;29:2753-2765.

12. Abdel-Hamid M. Determination of sildenafil, tadalafil and vardenafil in tablets. and adulterated herbal product by ESI-MS-MS. J liquid chromat related tech 2006,29(4),591-603.

13. Yunoos M, Sankar D, Kumar B, et al. UV Spectrophotometric method for the estimation of tadalafil in bulk and tablet dosage form. J chem 2010;7(3):833-836.

14. Sabry. M and Naglaa. S; Microdetermination of sildenafil, tadalafil and vardenafil drugs employed in the erectile dysfunction therapy in Pharmaceutical formulations and urine samples of diabetic patients type –II in Taif area, Saudia Arabia using atomic emission and atomic absorption spectrometry, Int J Pharm Bio Sci 2013;4(1):1037–1046. 15. Laxman S, Bala P, Anil M.

Development and validation of HPLC method for quantification of phytoconstituents in phyllanthus emblica. J Chem Pharm Res 2011; 3(4):937-944.