On (i,j) -prw Closed Set and (i,j)-prwContinuousfunction in BitopologicalSpaces

Rsevied : 12\12\2013

Accpted : 7\5\2014

Luma Saad Abdual Baqi

lumahany@yahoo.com

Dept. of Mathematics/College of Education for women /Tikrit University

Abstract:

In this paper we introduce and study the a new class of closed set called (i,j)-preregular weakly closed set (briefly (i,j)-prw closed).and (i,j)- pre weakly closed set (briefly (i,j)-pw closed).Moreover the notions of (i,j)-prw- Continuous function and (i,j)- pw- Continuous function are introduced ,and study the relationships among them, are studied.

Keywords: (*i*,*j*) -prw closed, (*i*,*j*)-pw closed, (*i*,*j*)-prw-Continuous function, (*i*,*j*)- pw- Continuous function.

1.Introduction and Preliminaries:

A triple (X, T_i, T_i) where X is non-empty set and T_i and T_i are topologies on X is called a bitopological space. Kelly [9] initiated the study of such spaces. In 1985, Fukutake [5] introduced the concepts of gclosed set in bitopological spaces then, several authors turned their attention towards generalizations of various concepts of topology by considering bitopological spaces. S.S.Benchalli and RS Wali [2] introduced new class of sets called regular weakly-closed (briefly rwclosed set) in topological spaces which lies between the notions of wclosed and regular g-closed sets. M.karpagadovi and A.pushralath [10] introduced a new class of sets called (i,j)-rw-closed) in bitopological spaces which lies between (i,j)-w-closed and (i,j)- regular g-closed. If A is a subset of X with topology T, then the closure of A is denoted by Tcl(A) or cl(A), the interior of A is denoted by T-int(A) or int(A) and the

complement of A in X is denoted by A^c . The intersection of all pre closed subset of X containing A is called pre-closure of A and denoted by pcl(A). Observe that $pcl(A) = A \cup cl(int(A))[3]$. Now, we need to recall the following definitions.

Definition 1.1: A subset A of a topological space (X, T) is called:

- 1- A generalized closed (briefly, g-closed) [11] if $cl(A) \subseteq U$ wherever $A \subseteq U$, U is open in X.
- 2- A generalized open (briefly, g-open) [11] if A^c is g-closed in X.
- 3- A regular closed [15] if cl int(A) = A.
- 4- A pre closed [13] if $cl int(A) \subseteq A$.
- 5- A semi open [12] if $A \subseteq cl \operatorname{int}(A)$.
- 6- A strongly generalized closed (briefly, g^* -closed) [16] if $cl(A) \subseteq U$ wherever $A \subseteq U$ is g- open in X.

Notation : We use the relation (i,j) that denotes to the pair of bitopologies (T_i, T_j) .

Definition 1.2: A sub set A of a bitopological space (X, T_i, T_j) is called:

- 1- (i,j)-regular open, [4] if i int[jcl(A)] = A.
- 2- (i,j)-pre-open, [8] if $A \subseteq j$ int[i cl(A)].
- 3- (i,j)-semi-open, [12] if $A \subseteq jcl[i int(A)]$.
- 4- (i,j) -g-closed, [5] if $T_j cl(A) \subseteq U$ wherever $A \subseteq U$ and U is open inT_j .
- 5- (*i*,*j*) weakly closed,(brieflyw-closed) [6] if $T_j cl(A) \subseteq U$ wherever $A \subseteq U$ and U is semi open in T_i .
- 6- (*i*,*j*) weakly generalized closed, (briefly wg-closed) [7] if $T_j cl[T_i \operatorname{int}(A)] \subseteq U$ wherever $A \subseteq U$ and U is open $\operatorname{in} T_i$.
- 7- (*i*,*j*) regular generalized closed, (briefly rg-closed) [1] if $T_i cl(A) \subseteq U$ wherever $A \subseteq U$ and U is regular open in T_i .
- 8- (*i*,*j*) generalized pre regular closed, (briefly gpr-closed) [6] if $T_j - pcl(A) \subseteq U$ wherever $A \subseteq U$ and U is regular open in T_i .

9- $(i,j) -g^*$ -closed [14] if $T_j - cl(A) \subseteq U$ wherever $A \subseteq U$ and U is gopen in T_i .

2. (i,j) -prw-Closed Set and (i,j)-pw Closed Set in BitopologicalSpaces.

In this section, we introduce a new class of sets in bitopological spaces.

Definition 2.1: A subset A of a bitopological space (X, T_i, T_j) is called (i,j) –prw-closed if $T_j - pcl(A) \subseteq U$ wherever $A \subseteq U$ and U is regular preopen in T_i .

Definition 2.2: A subset A of a bitopological space (X, T_i, T_j) is called (i,j) –pw-closed if $T_j - cl(A) \subseteq U$ wherever $A \subseteq U$ and U is preopen in T_i .

Theorem 2.3: Every T_i - closed set in (X, T_i, T_i) is (i, j) -prw-closed.

Proof : Assume that A is $T_j - closed$, $A \subseteq U$ and U is regular preopen in T_i ;Since A is $T_j - closed$,then cl(A) = A; Thus, we have $T_j - pcl(A) \subseteq U$. Hence A is (i,j) –prw-closed.

Remark 2.4: Observe that, the converse of the theorem 2.3 need not be true in general as show by the following example.

Example 2.5:Let $X = \{1,2,3\}$, be a bitopological space with topologies $T_i = \{\emptyset, X, \{1\}\}$, $T_i = \{\emptyset, X, \{2,3\}\}$. Then the set $\{2,3\}$ is (i, j) - prw closed set but not $T_i - closed$.

Theorem 2.6: Every T_i – closed set in (X, T_i, T_j) is (i,j) –pw-closed set.

Proof : Assume that A is $T_j - closed$, $A \subseteq U$ and U is pre-open in T_i , since A is $T_j - closed$, then cl(A) = A; Thus, we have $T_j - cl(A) \subseteq U$. Hence A is (i,j) –pw-closed.

Remark 2.7: Observe that, the converse of the theorem 2.6 need not be true in general as show by the following example.

Example 2.8: Let $X = \{a, b, c, d\}$, be a bitopological space with topologies $T_i = \{\emptyset, X, \{a\}, \{c\}, \{a, c\}, \{b, d\}, \{c, b, d\}, \{a, b, d\}\}, T_j =$

 $\{\emptyset, X, \{c\}, \{b\}, \{b, c\}\}$. Then the set $\{a\}$ is (i, j) - pw closed set but not $T_j - closed$.

Theorem 2.9: Every (i, j) – regular closed set in (X, T_i, T_j) is (i, j) – prw-closed set.

Proof : Assume that A is (i,j)regular – closed , $A \subseteq U$ and U is regular pre-open in T_i , since A is T_j – regular closed , cl(A) = A;Thus, we have $T_j - pcl(A) \subseteq U$. Hence A is (i,j) –prw-closed.

Remark 2.10: Observe that, the converse of the theorem 2.9 need not be true in general as show by the following example.

Example 2.11: Let $X = \{a, b, c, d\}$, be a bitopological space with topologies $T_i = \{\emptyset, X, \{a\}, \{c\}, \{a, c\}, \{b, d\}, \{c, b, d\}, \{a, b, d\}\}, T_j = \{\emptyset, X, \{c\}, \{b\}, \{b, c\}\}$. Then the set $\{c, d\}$ is (i, j) - prw closed set but not (i, j) regular closed.

Theorem 2.12: Every (i, j) – regular closed set in (X, T_i, T_j) is (i, j) – pw-closed set.

Proof : Assume that A is (i, j) regular -closed, $A \subseteq U$ and U is preopen in T_i , since A is T_j - regular closed, cl(A) = A; Thus, we have $T_j - cl(A) \subseteq U$. Hence A is (i, j) -pw-closed.

Remark 2.10: Observe that, the converse of the theorem 2.12 need not be true in general as show by the following example.

Example 2.11:Let $X = \{a, b, c, d\}$, be a bitopological space with topologies $T_i = \{\emptyset, X, \{a\}, \{c\}, \{a, c\}, \{b, d\}, \{c, b, d\}, \{a, b, d\}\}, T_j = \{\emptyset, X, \{c\}, \{b\}, \{b, c\}\}$. Then the set $\{c, d\}$ is (i, j) - pw closed set but not (i, j) regular closed.

Remark 2.12: The following example shows that (i,j) –prw-closed set is independent of (i,j)-rg-closed set.

Example 2.13: Let $X = \{a, b, c, d\}$, be a bitopological space with topologies $T_i = \{\emptyset, X, \{a\}, \{d\}, \{a, c\}, \{a, d\}, \{a, c, d\}\}, T_j = \{\emptyset, X, \{c, d\}, \{a, c, d\}\}.$

AL-Qadisiyha Journal For Science Vol.19 No. 2 Year 2014 Luma S ISSN 1997-2490

Then the set $\{a, b\}$ is (i, j) - rg closed set but not (i, j)-prw closed set.

Example 2.14: Let $X = \{a, b, c, d\}$, be a bitopological space with topologies $T_i = \{\emptyset, X, \{a\}, \{c\}, \{a, c\}, \{b, d\}, \{c, b, d\}, \{a, b, d\}\}, T_j = \{\emptyset, X, \{a, b, d\}, \{a, c, d\}, \{a, d\}\}$. Then the set $\{a\}$ is not (i, j) - rg closed set but is (i, j)-prw closed set.

Remark 2.15: The following examples show that (i,j) –pw-closed set is independent of (i,j)-rg-closed set.

Example 2.16: Let $X = \{a, b, c, d\}$, be a bitopological space with topologies $T_i = \{\emptyset, X, \{a\}, \{c\}, \{a, c\}, \{b, d\}, \{c, b, d\}, \{a, b, d\}\}, T_j = \{\emptyset, X, \{c\}, \{b\}, \{b, c\}\}.$

Then the set $\{a\}$ is (i, j) - pw closed set but not (i, j)-rg closed set.

Example 2.17: Let $X = \{a, b, c, d\}$, be a bitopological space with $T_i = \{\emptyset, X, \{a\}, \{d\}, \{a, c\}, \{a, d\}, \{a, c, d\}\}, T_j = \{\emptyset, X, \{c, d\}, \{a, c, d\}\}.$

Then the set $\{a, b\}$ is (i, j) - rg closed set but not (i, j)-pw closed set.

Theorem 2.18: Every (i, j) - prw closed set in (X, T_i, T_j) if and only if is (i, j) –gpr-closed set

Proof : Assume that A is (i, j)prw - closed, $A \subseteq U$ and U is regular pre-open in T_i , sinc every $T_i - regular$ open is $T_i - regular$ pre open , then $pcl(A) \subseteq T_j - pcl(A) \subseteq U$; Thus, we have $(i, j) - pcl(A) \subseteq U$. Hence A is (i, j) - gpr closed. And the other proof is in the same way.

Theorem 2.19: Every (i, j) - gpr closed set in (X, T_i, T_j) is (i, j) - pwclosed set.

Proof: Assume that A is (i, j)gpr - closed, $A \subseteq U$ and U is regular open inT_i , sinc every $T_i - regular$ open is $T_i - pre$ open, then $pcl(A) \subseteq T_j - cl(A) \subseteq U$, there for $(i, j) - pcl(A) \subseteq U$. Hence A is (i, j) - pwclosed set.

Remark 2.20: Observe that, the converse of the theorem 2.19 need not be true in general as show by the following example.

AL-Qadisiyha Journal For Science Vol.19 No. 2 Year 2014 Luma S ISSN 1997-2490

Example 2.21: Let $X = \{a, b, c, d\}$, be a bitopological space with topologies $T_i = \{\emptyset, X, \{a\}, \{c\}, \{a, c\}, \{b, d\}, \{c, b, d\}, \{a, b, d\}\}, T_j = \{\emptyset, X, \{c\}, \{b\}, \{b, c\}\}$. Then the set $\{a, c, d\}$ is (i, j) - pw closed set but not (i, j)-gpr closed set.

Theorem 2.22: Every(i,j) – prw closed set in (X, T_i, T_j) is (i,j) –pw-closed set.

Proof : Assume that A is (i, j) - prw closed, $A \subseteq U$ and U is regular pre-open in T_i , sinc every $T_i - regular$ pre-open is $T_i - pre$ open, then there for . Hence A is (i, j) - pw closed set.

Remark 2.23: Observe that, the converse of the theorem 2.22 need not be true in general as show by the following example.

Example 2.24: Let $X = \{a, b, c, d\}$, be a bitopological space with topologies $T_i = \{\emptyset, X, \{a\}, \{c\}, \{a, c\}, \{b, d\}, \{c, b, d\}, \{a, b, d\}\}, T_j = \{\emptyset, X, \{c\}, \{b\}, \{b, c\}\}$. Then the set $\{c, d\}$ is (i, j) - pw closed set but not (i, j)-prw closed.

Remark 2.25: Every (i, j) - prw closed set and every (i, j) - pw closed set in (X, T_i, T_j) is not (i, j) w-closed set.

Example 2.24: Let $X = \{a, b, c, d\}$, be a bitopological space with topologies $T_i = \{\emptyset, X, \{a\}, \{c\}, \{a, c\}, \{b, d\}, \{c, b, d\}, \{a, b, d\}\}, T_j = \{\emptyset, X, \{c\}, \{b\}, \{b, c\}\}$. Then the set $\{a\}$ is (i, j) - prw closed set and (i, j) - pw closed set but not (i, j) -w closed set.

Theorem 2.25: Every (i, j) - wg closed set in (X, T_i, T_j) is (i, j) - prw-closed set.

Proof : Assume that A is (i, j) - wg closed , $A \subseteq U$ and U is regular pre-open in T_i , since cl(A) = A; Thus, we have $T_j - pcl(A) \subseteq U$. Hence A is (i, j) - prw-closed.

Remark 2.26: Observe that, the converse of the theorem 2.25 need not be true in general as show by the following example.

Example 2.27: Let $X = \{a, b, c, d\}$, be a bitopological space with topologies $T_i = \{\emptyset, X, \{a\}, \{c\}, \{a, c\}, \{b, d\}, \{c, b, d\}, \{a, b, d\}\}, T_j =$

 $\{\emptyset, X, \{c\}, \{b\}, \{b, c\}\}$. Then the set $\{a\}$ is (i, j) - prw closed set a but not (i, j) -wg closed set.

Theorem 2.28: Every (i, j) - wg closed set in (X, T_i, T_j) is (i, j) - pw-closed set.

Proof : Assume that A is (i, j) - wg closed , $A \subseteq U$ and U is regular pre-open in T_i , since cl(A) = A; Thus, we have $T_j - cl(A) \subseteq U$. Hence A is (i, j) - pw-closed.

Remark 2.29: Observe that, the converse of the theorem 2.28 need not be true in general as show by the following example.

Example 2.30: Let $X = \{a, b, c, d\}$, be a bitopological space with topologies $T_i = \{\emptyset, X, \{a\}, \{c\}, \{a, c\}, \{b, d\}, \{c, b, d\}, \{a, b, d\}\}, T_j = \{\emptyset, X, \{c\}, \{b, c\}\}$. Then the set $\{c\}$ is (i, j) - pw closed set a but not (i, j)-wg closed set.

Remark 2.31: The following example shows that (i,j) –pw-closed set is independent of (i,j)-semi closed set.

Example 2.32: Let $X = \{a, b, c, d\}$, be a bitopological space with topologies $T_i = \{\emptyset, X, \{a\}, \{b\}, \{a, b\}, \{b\}, \{a, b\}, T_j = \{\emptyset, X, \{a\}, \{b\}, \{a, b\}\}$.

Then the set $\{a\}$ is (i, j) – semi closed set a but not (i, j) -pw closed set.

The set $\{a, b\}$ is (i, j) - pw closed set a but not (i, j) - semi closed set.

Remark 2.33: The following example shows that (i,j) –prw-closed set is independent of (i,j)-semi closed set.

Example 2.34: Let $X = \{a, b, c, d\}$, be a bitopological space with topologies $T_i = \{\emptyset, X, \{a\}, \{b\}, \{a, b\}, \{a, b, c\}\}, T_j = \{\emptyset, X, \{a\}, \{b\}, \{a, b\}\}.$

Then the set $\{a, c, d\}$ is (i, j) – semiclosed set a but not (i, j) -prw closed set. The set $\{a, b\}$ is (i, j) – prw closed set a but not (i, j) - semiclosed set.

Remark 2.35: The following example shows that (i,j) –prw-closed set is independent of (i,j)-g^{*} closed set.

AL-Qadisiyha Journal For Science Vol.19 No. 2 Year 2014 Luma S ISSN 1997-2490

Example 2.36: Let $X = \{a, b, c, d\}$, be a bitopological space with topologies $T_i = \{\emptyset, X, \{a\}, \{b\}, \{a, b\}, \{a, b, c\}\}, T_j = \{\emptyset, X, \{a\}, \{b\}, \{a, b\}\}$.

Then the set $\{d\}$ is $(i, j) - g^*$ closed set a but not (i, j) -prw closed set,

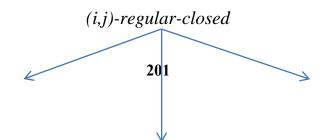
The set $\{a, b\}$ is (i, j) - prw closed set a but not $(i, j) - g^*$ closed set.

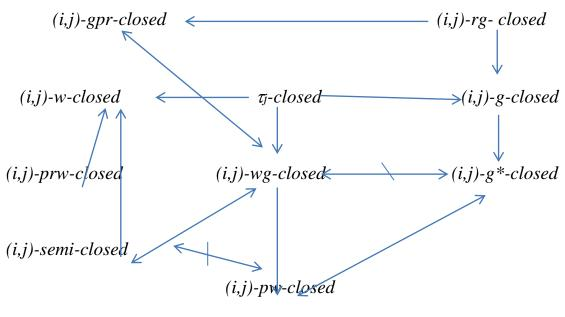
Remark 2.37: The following example shows that (i,j) –pw-closed set is independent of (i,j)-g^{*} closed set.

Then the set $\{d\}$ is $(i, j) - g^*$ closed set a but not (i, j) -pw closed set,

The set $\{a, b\}$ is (i, j) - pw closed set a but not $(i, j) - g^*$ closed set.

The following diagram shows explains the relations among all the concepts introduced in the above section :





3.(i,j) –prw- Continuousand (i,j)-pw- Continuous in BitopologicalSpaces.

In this section we introduce (*i*,*j*) prw- continuity and (*i*,*j*) pwcontinuity in bitopological spaces.

Definition 3.1: A function $f:(X, T_i, T_j) \rightarrow (Y, \sigma_i, \sigma_j)$ is

1-(i,j) w- Continuous if inverse image of any (i,j) closed set in Y is (i,j) w-closed set in X.

2-(i,j) wg- Continuous if inverse image of any (i,j) closed set in Y is (i,j) wg closed set in X.

3-(*i*,*j*) rg- Continuous if inverse image of any (*i*,*j*) closed set in Y is (*i*,*j*) rg closed set in X.

4-(*i*,*j*) gpr- Continuous if inverse image of any (*i*,*j*) closed set in Y is (*i*,*j*) gpr closed set in X.

5-(*i*,*j*) semi- Continuous if inverse image of any (*i*,*j*) closed set in Y is (*i*,*j*) semi closed set in X.

6-(i,j) g- Continuous if inverse image of any (i,j) closed set in Y is (i,j) g- closed set in X.

7-(*i*,*j*) g^* - Continuous if inverse image of any (*i*,*j*) closed set in Y is (*i*,*j*) g^* - closed set in X.

8 -(*i*,*j*) regular - Continuous if inverse image of any (*i*,*j*) closed set in Y is (*i*,*j*) regular- closed set in X.

Definition 3.2: A function $f:(X, T_i, T_j) \rightarrow (Y, \sigma_i, \sigma_j)$ is called (*i*,*j*) prw- Continuous if inverse image of any (*i*,*j*) closed set in Y is (*i*,*j*) prw closed set in X.

Definition 3.3: A function $f:(X, T_i, T_j) \rightarrow (Y, \sigma_i, \sigma_j)$ is called (*i*,*j*) pw- Continuous if inverse image of any (*i*,*j*) closed set in Y is (*i*,*j*) pw closed set in X.

Theorem 3.4: Every (i, j) - prw Continuous function is (i, j) - pwContinuous function.

Proof : Let $f: X \to Y$ be a (i, j) - prw Continuous function from the spaces X to a spaces Y, and U be an closed set in Y. By (i, j) - prw Continuity of f, we have $f^{-1}(U)$ is (i, j) prw- closed set in set in X. By (theorem 2.22), we obtain that $f^{-1}(U)$ is (i, j) pwclosed set in X. There for, f is (i, j) - pw-Continuous function.

Remark 3.5: Observe that, the converse of the theorem 3.4 need not be true in general as show by the following example.

Example 3.6: Let $X = \{a, b, c, d\}$, $Y = \{1, 2, 3, 4\}$ be a bitopological spaces with topologies $T_i = \{\emptyset, X, \{a\}, \{a, b\}, \{a, c, d\}\}$, $T_j = \{\emptyset, X, \{a\}, \{d\}, \{a, d\}\}$. $\sigma_1 = \sigma_2 = \{\emptyset, Y, \{2\}, \{1, 3\}, \{1, 2, 3\}\}$, and let $f: X \rightarrow Y$ be function defined by $f(a) = f(b) = \{4\}$, $f(c) = \{1\}, f(d) = \{2\}$, then f is (i, j) - pw- Continuous but is not is (i, j) - prwContinuous. Because the cl int $\{a, b, c\} \cup \{a, b, c\} = \{a, b, c\} \notin$ regular preopen set in T_1 .

Remark 3.7: The following example shows that (i, j) - pw continuity is not (i, j) - gpr continuity.

Example 3.8: Let $X = \{a, b, c, d\}$, $Y = \{1, 2, 3, 4\}$ be a bitopological spaces with topologies $T_i = \{\emptyset, X, \{a\}, \{a, b\}, \{a, c, d\}\}$, $T_j = \{\emptyset, X, \{a\}, \{d\}, \{a, d\}\}$. $\sigma_1 = \sigma_2 = \{\emptyset, Y, \{2\}, \{1, 3\}, \{1, 2, 3\}\}$, and let $f: X \rightarrow Y$ be function defined by $f(a) = f(b) = \{4\}$, $f(c) = \{1\}, f(d) = \{2\}$, then f is (i, j) - pw- Continuous but is not is (i, j) - gpr- Continuous. Because the cl int $\{a, b, c\} \cup \{a, b, c\} = \{a, b, c\} \notin$ regular open set in T_1 .

Theorem 3.9: Every (i, j) - wg-Continuous is (i, j) - pw-Continuous

Proof: Let U be closed set in Y then $f^{-1}(U)$ is (i,j) wg- closed set because f is (i,j) - wg - Continuous. Then $f^{-1}(U)$ is (i,j) pwclosed set by (theorem 2.28), then f is (i,j) - pw- continuity.

Theorem 3.10: Every (i, j) - wg - Continuous is (i, j) - prw-Continuous.

Proof: Let U be closed set in Y then $f^{-1}(U)$ is (i,j) wg- closed set because f is (i,j) - wg - Continuous. Then $f^{-1}(U)$ is (i,j) prwclosed set by (theorem 2.28), then f is (i,j) - prw- continuity.

Remark 3.11: Observe that, the converse of the theorem 3.10 need not be true in general as show by the following example

Example 3.12:Let $X = \{a, b, c\}, Y = \{a, b, c\}$ be a bitopological spaces with topologies $T_i = \{\emptyset, X, \{a\}, \{b, c\}\}, T_j = \{\emptyset, X, \{a\}, \{b\}, \{a, b\}\}, \sigma_i = \{\emptyset, Y, \{a\}\}, \sigma_j = \{\emptyset, Y, \{a\}, \{a, b\}\},$ and let $f: X \rightarrow Y$ be function defined by $f(a) = \{a\}, f(b) = \{b\}, f(c) = \{a\}, then f is (i, j) - prw$. Continuous but is not is (i, j) - wg. Continuous. Because the cl $\{, c\} = \{, c\} \notin T_1$.

Theorem 3.13: Every (i, j) - regular - Continuous is <math>(i, j) - pw continuity

AL-Qadisiyha Journal For Science Vol.19 No. 2 Year 2014 Luma S ISSN 1997-2490

Proof : Let U be closed set in Y then $f^{-1}(U)$ is (i,j) regular closed set because f is (i,j) - regular - Continuous. Then $f^{-1}(U)$ is (i,j) pw- closed set by (theorem 2.12), then f is (i,j) - pw- continuity.

Theorem 3.14: Every (i, j) - regular Continuous is (i, j) - prw-Continuous

Proof : Let U be closed set in Y then $f^{-1}(U)$ is (i,j) regular closed set because f is (i,j) - regular - Continuous. Then $f^{-1}(U)$ is (i,j) prw- closed set by (theorem 2.9), then f is (i,j) - pw-continuity.

Theorem 3.15: Every T_j – Continuous is (i, j) – pw Continuous.

Proof: Let U be closed set in Y then $f^{-1}(U)$ is T_j - closed set because f is T_j - Continuous. Then $f^{-1}(U)$ is (i,j) pw- closed set by (theorem 2.6), then f is (i,j) - pw- continuity.

Remark 3.16: Observe that, the converse of the theorem 3.15 need not be true in general as show by the following example

Example 3.17:Let $X = \{a, b, c\}$, $Y = \{a, b, c\}$ be a bitopological spaces with topologies $T_i = \{\emptyset, X, \{a\}, \{b, c\}\}, T_j = \{\emptyset, X, \{a, c\}, \{c\}\}, \sigma_i = \{\emptyset, Y, \{a\}\}, \sigma_j = \{\emptyset, Y, \{a\}, \{a, b\}\}, and let <math>f: X \rightarrow Y$ be function defined by $f(a) = \{a\}, f(b) = \{b\}, f(c) = \{c\}, then f is (i, j) - pwContinuous but is not is <math>T_{j-}$ Continuous. Because the $\{b, c\} \notin T_j$.

Theorem 3.18: Every T_i – Continuous is (i, j) – prw- Continuous.

Proof : Let U be closed set in Y then $f^{-1}(U)$ is T_j - closed set because f is T_j - Continuous .Then $f^{-1}(U)$ is (i,j) prw- closed set by (theorem 2.3) ,then f is (i,j) - prw- Continuous.

Remark 3.19: Observe that, the converse of the theorem 3.18 need not be true in general as show by the following example.

AL-Qadisiyha Journal For Science Vol.19 No. 2 Year 2014 Luma S ISSN 1997-2490

Example 3.20: Let $X = \{a, b, c\}$, $Y = \{a, b, c\}$ be a bitopological spaces with topologies $T_i = \{\emptyset, X, \{a\}, \{b, c\}\}, T_j = \{\emptyset, X, \{a, c\}, \{c\}\}$. $\sigma_i = \{\emptyset, Y, \{a\}\}, \sigma_j = \{\emptyset, Y, \{a\}, \{a, b\}\},$ and let $f: X \rightarrow Y$ be function defined by $f(a) = \{a\}, f(b) = \{b\}, f(c) = \{c\},$ then f is (i, j) - prwContinuous but is not is T_{j-1} .

Theorem 3.21: Every $(1,2) - prw - Continuous in <math>(X,T_1,T_2)$ is (i,j) -gpr- continuity, Every (1,2) - gpr - Continuous is (i,j) - prw - Continuous.

Proof: Let U be closed set in Y then $f^{-1}(U)$ is (i,j) prw- closed set because f is (i, j) - prw - Continuous. Then $f^{-1}(U)$ is (i, j) gprclosed set by (theorem 2.18), then f is (i, j) - gpr-Continuous.now let U be closed set in Y then $f^{-1}(U)$ is (i, j) gprclosed set because f is (i, j) - gpr - Continuous. Then $f^{-1}(U)$ is (i, j) prw- closed set by (theorem 2.18), then f is (i, j) - prw-Continuous.

Remark 3.22: The following example shows that (i, j) - pw continuity and (i, j) - prw continuity is not (i, j) - rg – continuity.

Example 3.23: Let $X = \{a, b, c\}$, $Y = \{a, b, c\}$ be bitopological spaces with topologies $T_i = \{\emptyset, X, \{a\}, \{b, c\}\}, T_j = \{\emptyset, X, \{a, b\}, \{b\}\}, \sigma_i = \{\emptyset, Y, \{a\}\}, \sigma_j = \{\emptyset, Y, \{a\}, \{a, b\}\}, and let$ $<math>f: X \rightarrow Y$ be function defined by $f(a) = \{a\}, f(b) = \{b\},$ $f(c) = \{c\}, then f is (1,2) - prw continuity and (1,2) - pw$ continuity but is not is (1,2) - rg - continuity. Because the $cl\{c\} = \{c\} \notin regular open set in T_i$.

Remark 3.24: The following example shows that (i, j) - pw continuity and (i, j) - prw continuity is not (i, j) - w - continuity.

AL-Qadisiyha Journal For Science Vol.19 No. 2 Year 2014 Luma S ISSN 1997-2490

 $f: X \to Y$ be function defined by $f(a) = \{a\}, f(b) = \{b\}, f(c) = \{c\}, then f is <math>(i, j) - prw$ - Continuous and (i, j) - pw-Continuous but is not is(i, j) - rg - Continuous. Because the $\{c\} \notin$ semi open set in T_i .

Remark 3.26: The following examples shows that (i, j) - pw continuity independent with (i, j) - semi - continuity.


Example 3.27:Let $X = \{a, b, c, d\}$, $Y = \{1, 2, 3, 4\}$ be bitopological spaces with topologies $T_i = \{\emptyset, X, \{a\}, \{a, b\}, \{a, b, c\}\}$, $T_j = \{\emptyset, X, \{a\}, \{b\}, \{a, b\}\}$. $\sigma_i = \sigma_j = \{\emptyset, Y, \{2\}, \{1, 3\}, \{1, 2, 3\}\}$, and let $f: X \rightarrow Y$ be function defined by $f(a) = \{1\}$, $f(b) = f(d) = \{4\}$, $f(c) = \{2\}$, then f is (i, j) - semiContinuous but is not is (i, j) - pwContinuous. Because the $cl \{d\} = \{c, d\} \notin regular$ open set in T_i .

Example 3.28: Let $X = \{a, b, c, d\}$, $Y = \{1, 2, 3, 4\}$ be bitopological spaces with topologies $T_i = \{\emptyset, X, \{a\}, \{a, b\}, \{a, b, c\}\}, T_j = \{\emptyset, X, \{a\}, \{b\}, \{a, b\}\}, \sigma_i = \sigma_j = \{\emptyset, Y, \{2\}, \{1, 3\}, \{1, 2, 3\}\}, and let <math>f: X \rightarrow Y$ be function defined by $f(a) = f(b) = \{4\}, f(c) = \{1\}, f(d) = \{2\}, then f is (i, j) - pw$ - Continuous but is not is (i, j) - semi Continuous. Because the $\{a, b, c\} \notin semiclosed$ set in T_i .

Remark 3.29: The following example shows that (i, j) - semi continuity is not (i, j) - prw continuity.

Example 3.30:Let $X = \{a, b, c, d\}$, $Y = \{1, 2, 3, 4\}$ be a bitopological spaces with topologies $T_i = \{\emptyset, X, \{a\}, \{a, b\}, \{a, b, c\}\}$, $T_j = \{\emptyset, X, \{a\}, \{b\}, \{a, b\}\}$. $\sigma_i = \sigma_j = \{\emptyset, Y, \{2\}, \{1, 3\}, \{1, 2, 3\}\}$, and let $f: X \rightarrow Y$ be function defined by $f(a) = \{1\}$ $f(b) = \{4\}$, $f(c) = f(d) = \{2\}$, then f is (i, j) - semi Continuous but is not is (i, j) - prw Continuous. Because the $\{d\}$ is not(i, j) - prwclosed set in T_i .

The following diagram shows explains the relations among all the concepts introduced in the above section :



Reference

[1] Arockiarani, I., Studies on generalizations of generalized closed sets and maps in topological spaces, Ph.D., Thesis, Bharathiar Univ., Coimbatore, 1997.
[2] Penehelli S.S. and Wali P.S., "On PW closed sets in topological spaces".

[2] Benchalli,S.S. and Wali.R.S., "On RW-closed sets in topological spaces", Bull.Malays,.Math.Sci.Soc(2) 30(2) (2007), 99-110.

[3] Binoy, B. K.and Janaki , C.," On pgrα- closed sets in topological spaces", International Journal of Math. Archive-3(5), 2012, 2114-2121.

[4] Bose.S., Sinha.D.," Almost open, almost closed, Θ-continuous and almostcompact mappings in bitopological spaces ",.Bull.Calcutta Math.Soc.73(1981),345-354.

[5] Fukutake, T.," On generalized closed sets in bitopological spaces", Bull.Fukuoka Univ. Ed. Part III, 35 (1986), 19–28.

[6] Fukutake, T., Sundaram, P. and M. Sheik John, "w-closed sets, w-open sets and w-continuity in bitopological spaces", Bull. Fukuoka Univ. Ed.Part III, 51 (2002),1–9.

[7] Futake, T., Sundaram, P., and Nagaveni, N., "On weakly generalized closed sets weakly generalized continuous maps and Twg spaces in bitopological spaces", Bull.Fukuoka Univ.Ed.Part III, 48(1999), 33-40.

[8] Jelic, M., "A decomposition of pairwise continuity", J. Inst. Math. Comp. Sci., 3, 25-29(1990).

[9] Kelly, J. C., "*Bitopological spaces*", Proc. London Math. Society, 13(1963), 71–89

[10] Karpagadevi, M. and Pushpalatha,A.,"(i,j) –RW-closed set in Bitopological spaces", International Journal of Computer Applications, vol.47,No.6,2012.

[11] Levine, N., " Generalized closed sets in topology" Rend, Gen. Math. Palermo (2) 19 89- 96. (1970)

[12] Maheswari, S.N., and Prasad, R., "Semi open sets and semi continuous functions in bitopological spaces", Math Notae, 26, (1977/78),29-37.

[13] Mashhour.A.S., Abd El-Monsef .M.E. and El-Deeb.S.N."On pre continuous mappings and week precontinuous mappings", Proc Math, Phys.Soc.Egypt 3(1982),47-53.

[14] Sheik John, M. and Sundaram, P.," g*-closed sets in Bitopologicalspaces", Indian J. Pure Appl. Math., 35(1) (2004), 71–80.

[15] Stone.M., "Application of the Theory of Boolean rings to general Topology", Trans.Amer.Math.Soc.41(1937),374-481.

[16] Veera Kumar, M.K.R.S., "Between closed sets and g-closed sets", Mem.Fac. Sci. Kochi Univ.(Math.) 21(2000), 1–19.

المجموعات المغلقة القبلية المنتظمة الضعيفة والدوال المستمرة القبلية المنتظمة الضعيفة في الفضاءات التبولوجية الثنائية

تاريخ القبول : 7\5\2014

تاريخ الاستلام : 12\12\2013

لمى سعد عبد الباقي

قسم الرياضيات ، كلية التربية للبنات ، جامعة تكريت

lumahany@yahoo.com

الخلاصة :-

في هذا البحث تم تقديم ودر اسة انواع جديدة من المجموعات المغلقة، تسمى المجموعات المغلقة القبلية الضعيفة والمجموعات القبلية المنتظمة الضعيفة وكذلك تم تقديم الدوال المستمرة القبلية الضعيفة والدوال المستمرة القبلية المنتظمة الضعيفة، ودر اسة العلاقات بينهم .

مفتاح الكلمات:

(i,j)- المجموعة المغلقة القبلية المنتظمة الضعيفة ، (i,j)- المجموعة المغلقة القبلية الضعيفة ،(i,j)- الداله المستمرة المغلقة القبلية المنتظمة الضعيفة، (i,j)- الداله المستمرة المغلقة القبلية الضعيفة.