Vol. 08, No. 03, pp. 100-115, September 2015

TEST THE DOPPLER EFFECTS OF CODES THAT GENERATED BY GENETIC ALGORITHM USING AMBIGUITY FUNCTION

Abbas Salman Hameed

Assistant Lecturer, Electronic Engineering Department, College of Engineering, University of Diyala abbasfuture@yahoo.com (Received: 20/04/2014; Accepted: 23/10/2014)

ABSTRACT: - Using pulse compression at the receiver side of communication systems yields sidelobes around the mainlobe that permits the clutter to pass through it, and mask the desired signal. In this paper, a proposed Genetic Algorithm (GA) is used to generate optimum binary phase coded signals with minimum Peak Sidelobe Level (PSL) as criteria. It is shown that, when programmed genetic algorithm, the generated codes up to length 105 bits, with minimum peak sidelobe level vary from (1-5).

Then the comparison of sample of the codes that generated by this algorithm with unoptimum code has the same length to obtain the effectiveness of the generated codes. It is found that the codes produced from the genetic algorithm has high efficient by reduction the peak of sidelobe level and merit factor than other codes. Test the Doppler effects of these codes by plotting the ambiguity function and calculating the value of peak sidelobe Level (PSL) and the properties of different Doppler shifts at (0.0, 0.05, 0.1 and 0.15) are done in this paper. It found that the performance of the optimum binary phase coded signals which generated by genetic algorithm that better than unoptimum codes when the Doppler shifts was increased.

Keyword: Genetic Algorithm (GA), Ambiguity Function (AF), Merit Factor (MF), Minimum Peak Sidelobe (MPS), Autocorrelation Function (ACF), Peak Sidelobe Level (PSL).

1. INTRODUCTION

Binary sequences having good aperiodic autocorrelation functions (ACF) with low sidelobes play an important role in many fields, e.g. word synchronization of a digital system. The simplest solution to the word synchronization problem involves the use of a synchronization sequence with good aperiodic autocorrelation. This is typically inserted at

the beginning of a data steam, and possibly at regular intervals within the data sequence, enabling unambiguous decoding of the information. So, Best binary codes are binary sequences whose peak sidelobes of the aperiodic autocorrelation function is the minimum possible for a given code length. Codes whose autocorrelation function or zero-Doppler response exhibit low sidelobes are required for many communication applications ⁽¹⁾.

In recent years by exhaustive computer search program, Lindner ⁽²⁾ found all binary sequences up to length 40 with minimum PSL. Cohen et al. ⁽³⁾ extended those results to length 48. Boehmer ⁽⁴⁾ has developed an analytical technique for generating good binary pulse compression codes.

It is currently impractical, using the exhaustive search method, to find the best possible binary sequences for very long lengths. In this paper, the codes generated by genetic algorithm up to length 105 bits is optimum, to test the Doppler responses of these generated codes at zero, 0.05, 0.1 and 0.15 Doppler shifts and plotting them by Ambiguity function.

2. ALLOMORPHIC FORMS OF BINARY PHASE CODES

Each binary code can be represented in any one of four Allomorphic Forms ⁽¹⁾, all of which have the same correlation characteristics. These forms are the code itself, the inverted code (the code written in reverse order), the complemented code (1s changed to 0s and 0s to 1s), and the inverted complemented code.

For example, the following 7-bit Barker codes all have the same autocorrelation peak value and the same peak sidelobe magnitude:

7-bit Barker codes	Inverse- amplitude or complement	Inverse-time or reverse	Complement of reverse
1110010	0001101	1011000	0100111

Now it is worthy to say that in any literature when the number of codes of certain length is given, it represents the code itself (first form) without its other three Allomorphic forms. For symmetrical codes, the code and its inverse are identical.

3. GENETIC ALGORITHM

3.1 GENETIC ALGORITHM FUNDAMENTALS:

A genetic algorithm (GA) is a directed random search technique, which can find the global optimal solution in multidimensional search space. It is one of a relatively new class of

stochastic search algorithms. Stochastic algorithms are those that use probability to help guide their search ⁽⁵⁾.

GA transforms a population (set) of individual objects, each with an associated fitness value, into a new generation of the population using the Darwinian principle of reproduction and survival of the fittest and naturally occurring genetic operations such as crossover (recombination) and mutation. Each individual in the population represents a possible solution

Before applying a GA to a given problem, the user designs an artificial chromosome of a certain fixed size, then defines a mapping (encoding) between the points in the search space of the problem and instances of the artificial chromosomes. Hence, In order to apply a GA to solve any practical problem, the user must do the following $^{(6,7)}$:

- 1. Determining the representation scheme (how solutions are encoded in chromosome).
- 2. Creating the group of chromosomes (initial population of solutions) at the beginning of the genetic search.
- 3. Determining the fitness measure (the metric for measuring the fitness of chromosome).
- 4. Determining the parameters and variable for controlling the algorithm (i.e. population size, crossover rate etc.).
- 5. Determining methods to apply genetic operators (i.e. the three basic operators selection, crossover and mutation) to produce new sets of individuals.
- 6. Determining a way to terminate the genetic search.

3.2 IMPLEMENTATION OF GENETIC ALGORITHM

The implementation of the simple genetic algorithm is, as follows ⁽⁸⁾:

- I- Input:
- l: Length of each solution string
- N: Population size, number of strings in a population
- *Pc* : Probability of crossover
- P_m : Probability of mutation
- MAXGEN : Maximum number of generations
- II- Output:
- x° : Best string from the current population
- III- Algorithm:

1. Generate N strings, each of length l, randomly to form the initial population.

2. Evaluate each string in the current population and assign a fitness value to each string.

3. Select a highly fit string using selection operator and repeat these processes N times to generate a new population of N strings for next generation.

4. Randomly choose pairs of these selected strings and perform crossover with a probability

 P_c to generate children's strings. Crossover exchanges bit values between the two strings at one or more locations.

5. Randomly choose some bit positions with a probability P_m and mutate the bit values. That is change 1 to a 0 and 0 to a 1.

6. Steps 2-5 constitute a generation. Repeat steps 2-5 till the number of generations is MAXGEN and stop. Output the best string from the current population. Figure (1) shows the general structure of the genetic algorithms.

3.3 GENETIC ALGORITHM VERSUS NORMAL OPTIMIZATION METHODS

Genetic algorithms are highly parallel, global search methods applied to complex optimization problems. Unlike other optimization techniques, GA works with a population of individuals represented by bit strings and modifies the population with random search and competition ⁽⁹⁾.

It has been found to overcome some of the problems of traditional search methods such as hill-climbing, the most notable problem being "getting stuck" at local optimum points, and therefore missing the global optimum (best solution) ⁽¹⁰⁾.

Four reasons are given for the preference of GA over more normal optimization and search procedures:

- 1. GAs work with a code of a group of solution parameters and not with their own solution parameters
- 2. GAs search from a population of points, not a single point. The computation for each individual in the population is independent of those for others. Therefore, GAs have inherent parallel computation ability.
- 3. GAs use payoff (fitness or objective functions) information directly for the search direction, not derivatives or other auxiliary knowledge. GAs therefore can deal with the non-smooth, non-continuous and non-differentiable functions that are real-life optimization problems. This property also relieves GAs of the approximate assumptions

for a lot of practical optimization problems, which are quite often required in traditional optimization methods.

4. GAs use probabilistic transition rules to select generations, not deterministic rules, so they can search a complicated and uncertain area to find the global optimum.

Therefore, GAs are more flexible and robust than conventional methods.

3.4 GENERATING BINARY CODES BY GA:

In this section, GA is discussed; there are several methods to find optimum codes with low sidelobes level. As there is 2^N different state for code with *N* bits, consider all of possible states are very time consuming and even for some code lengths impossible. So, for long length codes, optimization and local methods are used instead of exhaustive search ⁽¹¹⁾.

So, in GA an initial population included stochastic N-element codes is generated, then in each step, two parent codes is selected (by using roulette wheel selection) and two new codes which is belonged to new population is produces by using crossover and mutation operations with probability is set to 1 for decreasing the probability of generating repeated codes. If each of these new codes has desired PSL, it will be member of desired final optimum population. The fitness function of this genetic algorithm is PSL. The procedure is defined in two steps:

First step, entire set of codes can presented by a subset then calculates the sidelobe of these codes. If any of the calculated values are larger than desired PSL, then these codes are deleted from search space, else, at second step if one code has sidelobes smaller than desired PSL, it will be an optimum code. In fact second step is implemented complete search. Figure (2) shows flowchart of GA in more details to generate Binary Codes. In this flowchart, g, psl and N mean number of desired generation, peak sidelobe level, and code length respectively.

4. AMBIGUITY FUNCTION (AF):

The true situation of signal reception is the combined range and velocity resolution. This is because the target, in general, has both range and velocity. In other words, range and Doppler resolutions are not just functions of the transmit waveform but of the target response itself which makes for interesting ambiguity functions ⁽¹²⁾. In general, a two-dimensional correlation function is needed in the pair of variable: time delay-Doppler frequency (τ , ν).

If u(t) is the complex envelope of the signal, then the combined the correlation function is given by:

$$x(\tau, v) = \int_{-\infty}^{\infty} u(t)u^{*}(t+\tau) e^{(j2\pi v)} dt$$
(1)

The magnitude of the combined the correlation is called the Ambiguity Function (AF), which represents the time response of a filter matched to a given finite energy signal when the signal is received with a delay τ and a Doppler shift v relative to the nominal values (zeros) expected by the filter. The AF definition is:

$$|\mathbf{x}(\tau, \mathbf{v})| = \left| \int_{-\infty}^{\infty} \mathbf{u}(t) \mathbf{u}^{*}(t+\tau) \, \mathbf{e}^{(j2\pi\mathbf{v})} dt \right|$$
(2)

5. THE PERFORMANCE OF SIDELOBE REDUCTION TECHNIQUES

The following measures are often used to quantify the performance of range sidelobe reduction techniques. These measures are as in the following ⁽¹³⁾:

5.1 PEAK SIDELOBE LEVEL (PSL):

Peak Sidelobe Level, a measure of the largest sidelobe power as compared with the mainlobe power, is defined as ⁽¹⁴⁾:

$$PSL=10 \log_{10} \left[\frac{peak \ sidelobe \ power}{total \ mainlobe \ power} \right] = 20 \ \log_{10} \left[\frac{MPS}{codelength(N)} \right]$$
(3)

5.2 MERIT FACTOR (MF):

The merit factor of a sequence is the ratio of the *energy* in the sequence's aperiodic autocorrelation peak to the total energy in its sidelobes. For a binary sequence the peak is equal to its length, so the normalized merit factor is defined as $^{(15)}$:

$$MF = \frac{(\text{total mainlobe power})^2}{\text{power integrated over sidelobes}}$$
(4)

6. SIMULATION AND RESULTS

6.1 BINARY PHASE CODES GENERATION BY GA.

The criterion for chosen optimum codes is Minimum Peak Sidelobe (MPS) for each sequence for a certain length and according to the flow chart in Figure (2). From simulation an 105 codes were obtained and a samples of these codes are presented in Table (1). In this Table, the codes are stated after excluding all Allomorphic forms of codes during generation, and PSL, MF exhibited in this Table according to Eqs. (3) and Eqs. (4) respectively for each code and with its maximum sidelobe of the sequences obtained are quite small.

Table (1) lists codes in Hexadecimal, Each hexadecimal digit represents four binary bits, and the convention is made that, upon base conversion, any unnecessary binary digits are removed from the left side of the sequence.

Figure (3) illustrates the comparison between two codes with the same length 7-bits, but different sequence. The first code is [0110010] with Normalized MPS equal to 0.4286

and bad MF equal to 1.0652 and the second code is [1110010] which is the optimum code that resulted from GA as illustrated in table (1) with Normalized MPS equal to 0.1429 and good MF equal to 8.17. So; it is shown that the good a periodic ACF for the two sequences is the second code because it has minimum peak sidelobes.

The variation of PSL with code length for binary sequences up to length 105 bits is shown in Figure (4). This figure shows that, the longer code, smaller the PSL ratio and the best record is related to length. So, it is expected that, the increase in the length of the codes accompanied by the increment of MPS leads to worse compression characteristic.

6.2. DOPPLER EFFECT ON THE BINARY CODES:

The Doppler effects on the matched filter output for chosen codes is presented in this section. The value of PSL and the properties of different Doppler shifts are calculated at (0.0, 0.05, 0.1 and 0.15) by cutting the ambiguity function of each code at that Doppler shifts and then observing the change of PSL value.

Figures (5), and (6), illustrate the effect of Doppler shift equal to 0.15 on mainlobe and sidelobe normalized values for optimum code has length N=11, and another example for optimum code has length N=36 with shift equal to 0.1 shown in Figures (7), and (8).From these four figures, found that the mainlobe decreases and the sidelobes increases. While Figures (9), and (10) illustrate the high sensitivity of increasing the sidelobes level value for unoptimum code with length N=19 at Doppler shift equal to 0.15.

In the Table (2), it has been shown that the binary codes are very sensitive to Doppler shifts, the peak decreases and the sidelobes increases as Doppler shift is increased. For example, the PSL for N=19 at zero Doppler shift is equal to 19.5544 dB, while for the same code this ratio decreases to 16.4079 dB for Doppler shift of 0.15. By comparing the optimum code N=19 with the unoptimum code of the same length ($N=19^*$) as shown in Table (2), the optimum code has improvement in PSL approximately 10dB comparing with unoptimum code with the same length at each Doppler shifts. So, that is very useful in communication systems which lead to good compression characteristic.

7. CONCLUSIONS

The followings summarize the main important points that have been observed from this work.

 For the generated optimum codes by the programmed GA., the range of code length from (2-105) bits, the limitation of the upper limit is related to the time consuming.

- 2. The codes which are generated by the programmed GA show that, MPS increases with the increase in code length. As a result, the value of PSL is also increased and that is lead to worse compression characteristic.
- 3. The quality of solution improves with increase in the number of generations
- 4. As the sequence length increases the search procedure requires more time for obtaining a good solution.
- 5. The optimum code is affected by the Doppler shift as decreases mainlobe and increases sidelobes values less than unoptimum codes affected.
- 6. The optimum code has good improvement in PSL value comparing with unoptimum code when Doppler shifts increasing.

8. REFERENCES

- 1. Skolnik, M. I. "Radar Handbook", Mc Graw-Hill, Tokyo, 3rd ed. pp.581, 2008.
- 2. Lindner, J. "Binary sequences up to length 40 with best possible autocorrelation function", Electron. Lett, vol. 11, no. 21, p. 507, Oct.1990.
- 3. Cohen M. N., G. E. Coxson, and A. Hirschel, "New Results on Minimum-PSL Binary Codes", IEEE National Radar Conference, Atlanta, GA, pp. 153-156, May 2009.
- Ananji, S. "New approaches of Pulse Compression Techniques of phase-coded Waveforms in Radar", MSc. Thesis, Electronics & Communication Engineering Department, College of Engineering, National Institute of Technology, India, 2010.
- S. I. Schwartz, G. T. Shires and F. G. Spencer," Principles of Surgery" Sixth Edition, McGraw Hill, London, 1994.
- Mohamed, H. A., "Genetic Algorithms Computation of Decisions in Optimization Problems", M., Sc., thesis, University of Technology, Baghdad, October 2004.
- Stephan, J. J. "A Genetic Algorithm Approach for Image Segmentation ", PH., D., thesis, University of Technology, Baghdad, 1999.
- 8. Beasley, D. R. and Martin R. "An Overview of Genetic Algorithms: Part1, Fundamentals", University Computing, Vol. 2 No. 2, 1993.

- M. A. Abido, "Coordinated Design of Power System Stabilizers and Static Phasers using Genetic Algorithm", Electrical Machine and Power Systems, 27:1069-1084, 1999.
- M. Mitchell, "An Introduction to Genetic Algorithms", Massachusetts Institute of Technology, England, 1996.
- Q. Wang, P. Spronck, and R. Tracht, "An Overview of Genetic Algorithms Applied to Control Engineering Problems", IEEE, Proceedings of the Second International Conference on Machine Learning and Cybernetics, china, 2-5 November 2003.
- Jo-Yen Nieh, Ric A. Romero, "Ambiguity Function and Detection Probability Considerations for Matched Waveform Design", IEEE International Conference, pp.4280-4284, May 2013.
- Mudukutore, A. S., V. Chandrasekar, and R. J. Keeler, "Pulse Compression for Weather Radars", IEEE Transactions on Geosciences and Remote Sensing, Vol. 36, No. 1, pp. 125-142, January 1998.
- Levanon, N., "Cross-Correlation of Long Binary Signals with Longer Mismatched Filters", IEE Proceedings of Radar Sonar Navigations, Vol. 152, No. 6, pp. 377-382, December 2005.
- Mudukutore, A. S., V. Chandrasekar, and R. J. Keeler, "Efficient Optimization of the Merit Factor of Long Binary Sequences", IEEE Transactions information theory, VOL. 57, N

Table (1): Samples of Optimum Binary Codes Resulted by GA.							
Code Length (N)	MPS	Normalized MPS =(MPS/N)	Sample Code	MF	PSL [dB]		
4	1	0.2500	Ε	4.00	-12.0411		
7	1	0.1429	72	8.17	-16.9019		
7*	3	0.4286	32	1.0652	-7.3595		
11	1	0.0909	712	12.10	-20.8278		
20	2	0.1000	5181B	5.26	-20.0000		
20*	8	0.4000	8181B	0.9901	-7.9588		
31	3	0.0967	2A498C0F	7.17	-20.2848		
36	3	0.0833	3314A083E	6.89	-21.5836		
47	3	0.0638	069A7E851988	8.18	-23.8995		
59	4	0.0677	049D38128A1DC6 F	8.49	-23.3758		
59*	7	0.1186	449D38128A1DC6 F	3.10	-18.3666		
76	4	0.0526	DB69891118E2C2 A1FA0	6.84	-25.5750		
92	5	0.0543	CC6181859D9244 A5EAA87F0	6.47	-25.2963		

Table (1): Samples of Optimum Binary Codes Resulted by GA.

*Unoptimum sequence (as example)

Table (2): PSL at Three Doppler Shifts Cuts of the Ambiguity Function.

Code Length (N)	MPS	PSL [dB] at Doppler= 0.0	PSL [dB] at Doppler= 0.05	PSL [dB] at Doppler= 0.1	PSL [dB] at Doppler=0.15
11	1	-20.8278	-20.7677	-20.5819	-17.8490
13	1	-22.2788	-22.2263	-19.1122	-15.3695
19	2	-19.5544	-19.1170	-17.9562	-16.4079
19*	6	-10.0120	-9.8219	-8.5301	-7.0176
25	2	-21.9382	-21.3211	-19.7978	-19.9476
33	3	-20.8278	-20.8040	-20.4600	-17.8636
36	3	-21.5836	-21.1534	-20.0114	-18.4889
61	4	-24.2170	-23.2880	-22.2664	-20.8672
84	4	-24.5061	-23.9226	-20.1264	-17.0173
97	5	-25.7560	-25.6921	-25.3063	-22.1741

*Unoptimum sequence (as example)

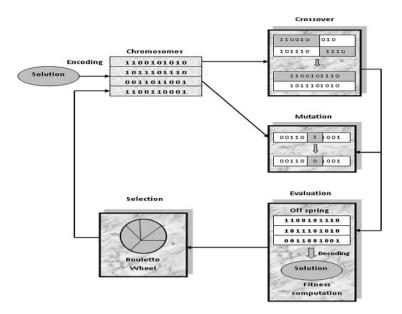
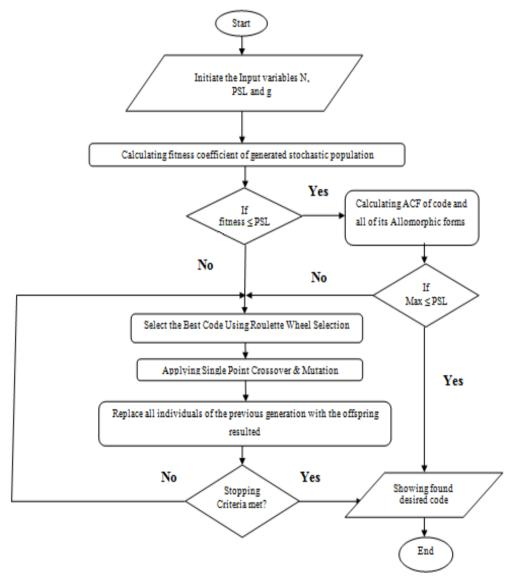
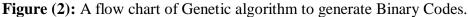


Figure (1): The general structure of the genetic algorithm.





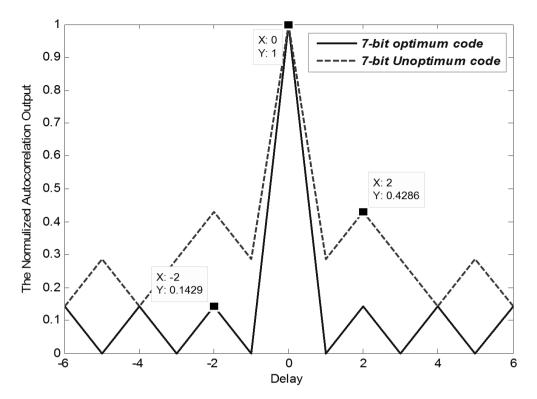


Figure (3): Normalized Autocorrelation of N=7-bit binary code.

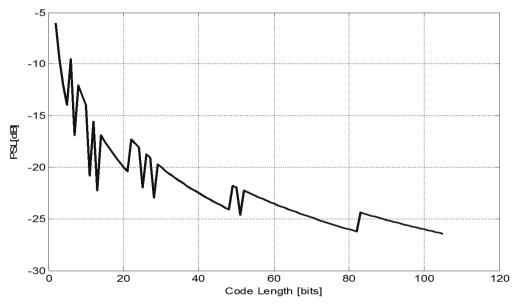


Figure (4): Variation of PSL with code length.

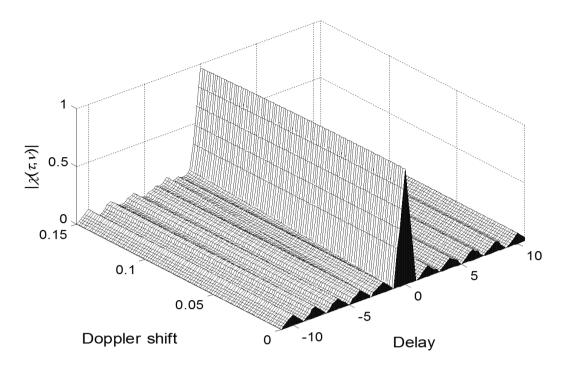


Figure (5): Ambiguity Function of the N=11-bit Binary Code.

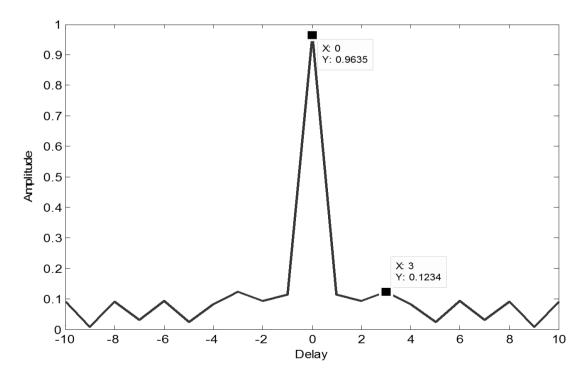


Figure (6): Cut of Ambiguity Function at 0.15 Doppler shift of the N=11-bit Binary Code.

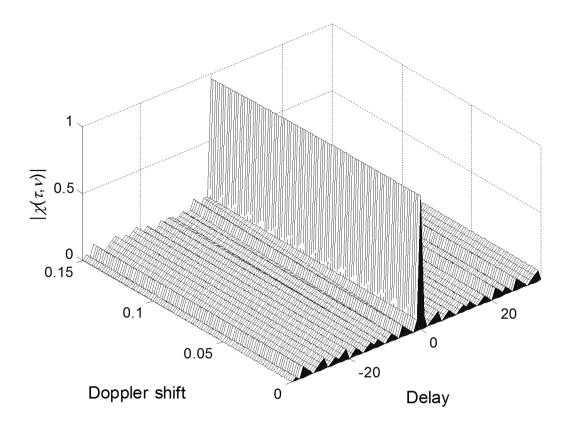


Figure (7): Ambiguity Function of the N=36-bit Binary Code.

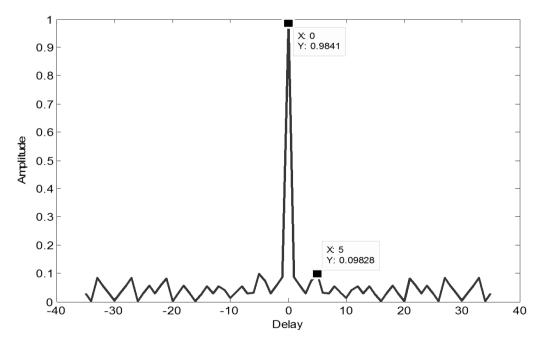


Figure (8): Cut of Ambiguity Function at 0.1 Doppler shift of the N=36-bit Binary Code.

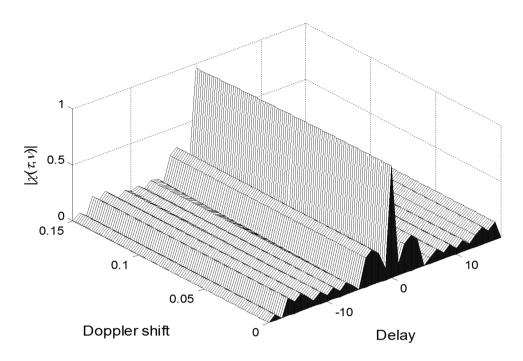


Figure (9): Ambiguity Function of the N=19 bit unoptimum Binary Code.

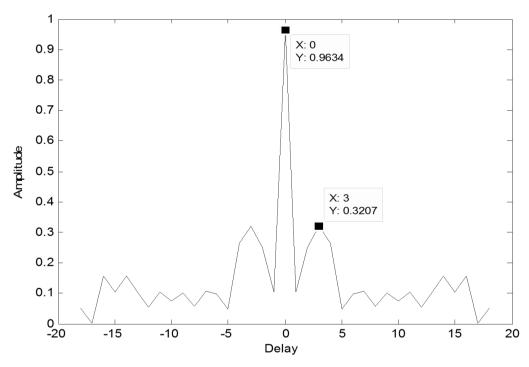


Figure (10): Cut of Ambiguity Function at 0.15 Doppler shift of the N=19 bit unoptimum Binary Code.

In all figures of Ambiguity Function shown above, the Doppler scale represents the normalized Doppler frequency to the bandwidth which is reciprocal of the subpulse duration τ_n i.e., Doppler = $f_d \tau_n$ and the delay axis is normalized to the subpulse duration i.e., t/τ_n .

اختبار تاثير دوبلر على الرموز الثنائية التي ولدت باستخدام الخوارزمية الجينية بواسطة دالة الغموض

عباس سلمان حميد مدرس مساعد، قسم الهندسة الالكترونية، كلية الهندسة، جامعة ديالي

الخلاصة:

ان استخدام ضغط النبضة في جهة الاستلام لانظمة الاتصالات ينتج فصوص جانبية حول الفص الرئيسي و التي تسمح للاشارات غير المرغوبة بالمرور من خلالها, وتخفي الاشارة المرغوب بها.

في هذا البحث, افترحت الخوارزمية الجينية (GA) لتوليد افضل الاشارات المشفرة ثنائية الطور باقل مستوى لاقصى فص جانبي (PSL) كمقياس. حيث توضح من برمجت الخوارزمية الجينية, أن الشفرات المتولدة والتي يصل طولها الى (105 bits) تمتلك اقل مستوى لاقصى فص جانبي يتغير من (5-1).

وقد تم مقارنة نموذج من الرموز المتولدة بواسطة هذه الخوارزمية مع رمز ليس بالافضل بنفس الطول لغرض بيان كفاءة الرموز المتولدة. وقد وجد ان الرموز الناتجة من الخوارزمية الجينية تكون ذات كفاءة عالية من حيث انخفاض مستوى الفصوص الجانبية وعامل الجودة الجيد مقارنة بالرموز الاخرى. فيما بعد تم اختبار تأثير دوبلر لهذه الشفرات برسم دالة الغموض وحساب القيمة لاعلى قمة الى اعلى فص جانبي وخصائص تزحيفات دوبلرالمختلفة عند التزحيفات برسم دالة الغموض وحساب القيمة لاعلى قمة الى اعلى فص جانبي وخصائص تزحيفات دوبلرالمختلفة عند التزحيفات الرسم دالة الغموض وحساب القيمة لاعلى قمة الى اعلى فص جانبي وخصائص تزحيفات دوبلرالمختلفة عند التزحيفات الرسم دالة الغموض وحساب القيمة لاعلى قمة الى اعلى فص جانبي وخصائص تزحيفات دوبلرالمختلفة عند التزحيفات المرسم دالة الغموض وحساب القيمة لاعلى قمة الى اعلى فص جانبي وخصائص تزحيفات دوبلرالمختلفة عند التزحيفات الرسم دالة الغموض وحساب القيمة لاعلى قمة الى اعلى فص جانبي وخصائص تزحيفات دوبلرالمختلفة عند التزحيفات المرسم دالة الغموض وحساب القيمة لاعلى قمة الى اعلى فص جانبي وخصائص تزحيفات دوبلرالمختلفة عند التزحيفات المرسم دالة الغموض وحساب القيمة لاعلى قمة الى اعلى فص جانبي وخصائص تزحيفات دوبلرالمختلفة عند التزحيفات الرسم دالة الغموض وحساب القيمة لاعلى قمة الى اعلى فص جانبي وخصائص تزحيفات دوبلرالمختلفة عاد التزحيفات المنور (رامية الجينية يكون اكثر كفائة من الرموز التي ليست بالافضل عند الزيادة بتزحيفات دوبلر .